

SDG LOCALIZATION IN ASEAN:

EXPERIENCES IN SHAPING POLICY AND IMPLEMENTATION PATHWAYS









SDG LOCALIZATION IN ASEAN: EXPERIENCES IN SHAPING POLICY AND IMPLEMENTATION PATHWAYS



ACKNOWLEDGEMENTS

This is a report commissioned and prepared by UNDP for the ASEAN-China-UNDP Symposium on the Localization of the Sustainable Development Goals held 21–22 August 2018 in Siem Reap, Cambodia.

LEAD AUTHOR: Paavani Reddy, Governance Specialist, UNDP Bangkok Regional Hub.

CONTRIBUTORS AND CASE STUDY AUTHOR	S	
CONTRIBUTORS		
Bishwa Nath Tiwari, UNDP BRH	Chapter 1: ASEAN development context	
CASE STUDY AUTHORS		
Enabling policy and institutional environment	nt	
UNDP China	China: SDG Innovation Pilot Zone Initiative, China	
Isna Marifa, UNDP Consultant	Indonesia: From policy coherence to SDG implementation at the local leve	
Badan Perencanaan Pembangunan Nasional (BAPPENAS), UNDP Indonesia		
Data ecosystem for SDG Localization		
Celia Reyes, President of the Philippine Institute for Development Studies (PIDS); Leader/Director of the Community-Based Monitoring System (CBMS) Network.	The Philippines: Using a community-based monitoring system for SDG tracking and prioritization	
Rajesh Sharma, UNDP BRH	Risk Informed Public Investment Planning	
Pulse Lab Jakarta	Big data and the SDGs	
Stakeholder Engagement for SDG Localization	on	
Kamolwan Panyasevanamit, UNDP BRH	Thailand: Public-Private Cooperation & SDG Financing	
Sean O'Connell, UNDP Viet Nam Le Viet Dat, Saigon Innovation Hub	Viet Nam: Supporting youth-led solutions for SDGs in Ho Chi Minh City	
Financing for Sustainable Development		
Kamolwan Panyasevanamit, UNDP BRH	Thailand: Tourism and development	
Enabling Innovation as a cross-cutting priori	ty for sustainable development	
Paavani Reddy, UNDP BRH	Indonesia: Social innovation to develop new transportation services in Makassar City	

Thanks to Jaco Cilliers, Patrick Duong, Asad Maken and Bishwa Nath Tiwari for their guidance and feedback on early drafts of the publication. A special thanks to Amita Gill, Taimur Khilji and Johannes Krassnitzer for peer reviewing this document and providing valuable input.

Other contributors: Pundaree Boonkerd, Vidhya Karnamadakala, Saengkeo Touttavong (lay out and graphic design), Andy Quan (editing).



FOREWORDS

ASEAN

ASEAN cooperation over the past fifty years has enabled the region to benefit from continued peace, stability and security. This, in turn, has provided for rapid economic growth and social development. Investments in social development have produced tangible results, such as an educated workforce and increased life expectancy.

In implementing development policies, ASEAN has embraced and upheld the principles of sustainability. High-level meetings, such as the annual High-Level ASEAN Brainstorming Dialogue on Sustainable Development and the Special Session of the ASEAN Foreign Ministers' Meeting focusing on Sustainable Development, have guided ASEAN efforts in developing a regional consensus in policy action, roadmaps and synergies towards sustainable development.

ASEAN recognizes that realizing the ASEAN Vision 2025 and the United Nations 2030 Agenda for Sustainable Development (the 2030 Agenda) requires the involvement of people and local governments. These goals need to be translated into policies at the local level, which are relevant and applicable to the communities being served. This joint report on "SDG Localization in ASEAN: Experiences in Shaping Policy and Implementation Pathways" is a welcome initiative to better understand how policies can be localized to engage citizens.

This report is an outcome of the ASEAN-China-UNDP Symposium on Localising the SDGs and Realising Poverty Eradication, held 20–21 August 2018 in Siem Reap, Cambodia. The report recognizes ASEAN's development context and highlights the importance in engaging and equipping local governments and community actors with sufficient capacity to become agents of change. The report also elaborates on the way forward to mainstream the SDGs at the regional and subnational levels. It provides a framework for "localizing" the implementation of the SDGs through empowering local governments and involving them from planning to monitoring implementation of the SDGs.

This collaboration between ASEAN, UNDP and China in "leaving no one behind" is a model of ASEAN's advanced partnerships, both within and beyond the ASEAN region. It has brought about a pool of knowledge that is beneficial not only to our region, but also to other regions and partners, in pursuit of sustainable development.



H.E. Dato Lim Jock Hoi Secretary-General of ASEAN

PEOPLE'S REPUBLIC OF CHINA

The 2030 Agenda for Sustainable Development, adopted by the UN Development Summit in September 2015, outlined a blueprint for global development and international cooperation on development. Over the years, China has incorporated the implementation of the 2030 Agenda into domestic development as well as international and regional cooperation programmes.

The Belt and Road Initiative (BRI), a global cooperation initiative aimed at shared benefits and common prosperity, is highly consistent with the 2030 Agenda and has become an important channel to realize the Sustainable Development Goals. As Chinese President Xi Jinping pointed out at the Opening Ceremony of the Second Belt and Road Forum for International Cooperation, in the joint pursuit of the BRI, we must always take a development-oriented approach and see that the vision of sustainable development underpins project selection, implementation and management. We need to strengthen international development cooperation so as to create more opportunities for developing countries, help them eradicate poverty and achieve sustainable development.

China has been a strong supporter to ASEAN and its member states on a path towards sustainable development through bilateral and multilateral cooperation. Our cooperation spans a wide range of areas, including poverty reduction, energy, environment protection, regional integration, climate change and disaster management. It has become a new growth point of ASEAN-China cooperation.

Among these efforts, the symposium on SDG jointly held by the Chinese Mission to ASEAN, UNDP and the ASEAN Secretariat for three consecutive years has gained increasing recognition and support from the region. It has become a useful platform to bring officials, experts and scholars to brainstorm, share experiences and best practices, and discuss ways to further implement SDG goals. We are glad to see that efforts do not stop there. Relevant parties have already taken actions to explore concrete cooperation projects on the ground.

As one of the outcomes of the third symposium, this joint report on "SDG Localization in the ASEAN: Experiences in Shaping Policy and Implementation Pathways" has made constructive exploration on SDG localization based on different case studies in China and ASEAN member states. We are confident that it will provide inspiration for countries in the region towards better implementation of the 2030 Agenda. With the recent successful conclusion of the Second Belt and Road Forum for International Cooperation, we also believe this report will contribute to the building of a green and high-quality belt and road to the shared interest of the region and beyond.

As an immediate neighbour and close partner of ASEAN, China is committed to further strengthening SDG cooperation with ASEAN and the UNDP to achieve the sustainable development of ASEAN as a whole and take the ASEAN-China strategic partnership to new heights.



THE THE

Huang XilianAmbassador Extraordinary and Plenipotentiary of the People's Republic of China to ASEAN



UNDP

With little over a decade to go to transform the aspirations of the 2030 Agenda into reality for the "dignity, peace and prosperity for people and the planet", the UN Secretary General calls for a sense of urgency for countries to take "immediate and accelerated actions," along with collaborative partnerships among governments and stakeholders at all levels.

This call for urgency also applies to the ASEAN context. While ASEAN member states have made remarkable progress in achieving the Millennium Development Goals (MDGs), persistent development challenges remain. Growing inequality, increasing employment insecurity, environmental degradation and increasing disaster risks could undermine the gains that have been made over the past decades and can push more people into poverty.

The 2030 Agenda is clear that tackling complex development challenges will require collaboration and sustained effort from all levels of governments and various stakeholders. Specifically, subnational and local governments have a larger role to play in localizing the global goals and in developing and implementing integrated approaches to achieve the goals.

Towards this end, countries need to focus on "enablers" to ensure that efforts at different levels of governments contribute to a more coordinated and coherent policy and action at the local level. Lessons from achieving the MDGs offer valuable insights in how governments at all levels can increase their efficiency and effectiveness, develop evidence-based policies and strategies, engage and collaborate with different stakeholders, collate resources from different sources and be held accountable for achieving sustainable development.

ASEAN and its member states, the Government of the People's Republic of China and UNDP have been working together to realize the ambitions of the 2030 Agenda and for all ASEAN countries to achieve the Sustainable Development Goals (SDGs). One such collaboration is the Annual Joint Symposium, funded by the ASEAN-China Cooperation Fund, to discuss, share experiences, and facilitate cooperation among member states, China and UNDP to address some of the root causes hindering sustainable development and poverty eradication.

The Symposium in Siem Reap (20–21 August 2018) on the importance of localizing the SDGs for poverty eradication and achieving sustainable development is the third in the series of ASEAN-China-UNDP symposiums that began in 2016. This publication includes highlights from the discussions at the Symposium and suggests a course of action that governments and other stakeholders can take to foster sustainable development. Through a series of case studies, the publication provides a glimpse into the direction that countries and other stakeholders (specifically in ASEAN) are taking to achieve the SDGs, as well as showcases the different approaches that countries are taking to strengthen the core enablers for localizing the SDGs.



1 gij N

Haoliang XuAssistant Administrator and Director, Regional Bureau for Asia and the Pacific United Nations Development Programme

TABLE OF CONTENTS

FOREWORDS	1
EXECUTIVE SUMMARY	6
INTRODUCTION	8
CHAPTER I THE DEVELOPMENT CONTEXT IN ASEAN	10
CHAPTER II SDG LOCALIZATION	21
CHAPTER III ENABLING POLICY AND INSTITUTIONAL ENVIRONMENT FOR SDG LOCALIZATION	30
CASE STUDY 1: STRENGTHENING LOCAL CAPACITIES FOR IMPLEMENTING SDG INNOVATION PILOT ZONE INITIATIVE, CHINA	N 41
CASE STUDY 2: FROM POLICY COHERENCE TO SDG IMPLEMENTATION AT THE LOCAL LEVEL IN INDONESIA	49
CHAPTER IV DATA ECOSYSTEMS FOR SDG LOCALIZATION	58
CASE STUDY 3: THE PHILIPPINES – USING A COMMUNITY-BASED MONITORING SYSTEM FOR SDG TRACKING AND PRIORITIZATION	64
CASE STUDY 4: RISK INFORMED PUBLIC INVESTMENT PLANNING IN CAMBODIA, AND LAOS	76
CHAPTER V STAKEHOLDER ENGAGEMENT FOR LOCALIZING SDGs	83
CASE STUDY 5: SUPPORTING YOUTH-LED SOLUTIONS FOR SDGs IN HO CHI MINH CITY, VIET NAM	92
CASE STUDY 6: PUBLIC PRIVATE COOPERATION IN THAILAND AND SDG FINANCING	98
CHAPTER VI FINANCING SUSTAINABLE DEVELOPMENT GOALS	104
CASE STUDY 7: TOURISM AND DEVELOPMENT IN THAILAND	110
CHAPTER VII ENABLING INNOVATION AS A CROSS-CUTTING PRIORITY FOR SUSTAINABLE DEVELOPMENT	118
CASE STUDY 8: SOCIAL INNOVATION TO DEVELOP NEW TRANSPORTATION SERVICES IN MAKASSAR CITY, INDONESIA	127
CONCLUSION	134



BOX LIST

BOX 1 INTEGRATION OF THE SDGs INTO THE PLANNING FRAMEWORK IN MYANMAR	36
BOX 2 TRANSITIONING FROM MDGs TO SDGs: EXPERIENCE FROM THE PHILIPPINES' FACES PROJECT	37
BOX 3 THE CASE OF RIAU PROVINCE	56
BOX 4 TIER CLASSIFICATION CRITERIA AND DEFINITIONS	59
BOX 5 LOCAL AND URBAN GOVERNANCE DASHBOARD IMPLEMENTATION IN PANABO CITY	66
BOX 6 USES OF THE CBMS FOR GOVERNANCE	70
BOX 7 BIG DATA AND THE SDGs	7
BOX 8 COMMUNITY RADIO: FROM RIPPLES TO WAVES, HOW ACCESS TO INFORMATION HAS CHANGED COMMUNITIES IN THE LAO PEOPLE'S DEMOCRATIC REPUBLIC	89
BOX 9 CITIZENS' EXPERIENCE INFORMING PUBLIC SECTOR PERFORMANCE: THE CASE OF VIET NAM	90
BOX 10 PUBLIC-PRIVATE ENGAGEMENT TO SHAPE GOVERNMENT REFORMS IN THE AREAS OF PUBLIC PROCUREMENT AND INFRASTRUCTURE	100
BOX 11 THAI CORPORATE GOVERNANCE FUND: AN INNOVATIVE FINANCING SOLUTION	10
BOX 12 THE FOURTH INDUSTRIAL REVOLUTION AND OPPORTUNITIES FOR LEVERAGING 4IR FOR THE SDGs	12
BOX 13 A SMART NATION: THE CASE OF SINGAPORE	12!
BOX 14 INNOVATION BEHIND THE WHEEL: THE CASE OF HYDROGEN BUSES IN CHINA	137

EXECUTIVE SUMMARY

The 2030 Agenda for Sustainable Development (2030 Agenda) marked a paradigm shift in global development at a time when the ASEAN region experienced (and continues to experience) high economic growth. While many countries have achieved significant poverty reduction, many challenges remain that affect the achievement of the SDGs in ASEAN countries. A number of countries are still falling behind on non-income measures of poverty such as access to health, sanitation, housing and education services. Countries in the region are also facing rises in inequality - not just income inequality but also other kinds of inequality such as spatial and digital inequality. There are also climaterelated and geographic risks that are unique to the ASEAN region which increase the vulnerability of poor populations and their risk of sliding into extreme poverty as a result of natural disasters.

The idea of localization emerged during the period of the Millennium Development Goals (MDGs) and it continues to be significant today. Although ASEAN countries continue to grow economically, there is still a need to address the challenges of non-income poverty and inequality that can only be addressed through a localized multidimensional development approach.

Towards this end, countries in the region need to improve the enabling environment for policy coherence, cohesion, coordination and collaboration between the national and local levels, translating the global goals, and integrating them in local plans, and enhancing partnerships for the implementation of SDG-related initiatives.

The key question remaining is how SDG localization can be practically, efficiently and effectively implemented. The key barrier to effective localization is often found in weak institutions and systems of governance – and while countries face different governance constraints at different stages of their development, the importance of responsive, inclusive and accountable governance systems cannot be understated for SDG localization. In particular, the successful localization of the SDGs requires certain

"core enablers" or institutional backing to create the conditions necessary for meaningful development. These enablers are briefly summarized below.

AN ENABLING POLICY AND INSTITUTIONAL ENVIRONMENT

An enabling policy and institutional environment includes the adoption of laws and regulations to ensure policy coherence, cohesion, coordination and cooperation among all relevant stakeholders. The policy and institutional framework also includes national and local oversight institutions that monitor the implementation of SDG-related strategies and ensure accountability for the achievement of the SDGs. For example, as part of China's SDG localization strategy, the Chinese government launched the SDG Pilot Zone Initiative whereby local governments can pass new legislation, explore institutional reform, pilot alternative public servants' performance evaluation and restructure public expenditure in line with the SDGs and in partnership with various organizations and experts.

STAKEHOLDER ENGAGEMENT

Countries should support the capacity development of civil society organizations (CSOs), including for women and youth, to participate in the prioritization and implementation of the SDGs. By creating platforms to support engagement between stakeholders at the local level, innovation and skillsharing can be fostered. For example, in Viet Nam, Ho Chi Minh City (HCMC) adopted strategies to promote youth engagement through social impact innovation. Private sector engagement is also a crucial aspect of localization, as evident by the public-private consultation mechanisms in Thailand which aim to create transparency and accountability in infrastructure projects and to eradicate corruption by placing strict requirements in public procurement contracts.



DATA ECOSYSTEMS

Reliable and disaggregated data is imperative at the national and local level to allow for the monitoring, tracking, evaluation and reporting on SDG indicators, and to also support the other "core enablers" to use data in fulfilling their functions. As such, countries should adopt a multilevel governance approach to improve data ecosystems and share data among institutions. For example, national and local disaster data provides the evidence base for all levels of governments in Cambodia and the Lao People's Democratic Republic to reduce risk and losses from potential disasters. CSOs and the private sector should be involved to ensure data innovation and to assist in the development of skills and knowledge. For example, the Philippines presents how Community-Based Monitoring Systems can promote locallevel data collection. Data excellence centrrs and capacity development support to key institutions can ensure quality assurance and the monitoring of standards. Robust data systems improve monitoring and reporting processes, which in turn are crucial for enhancing accountability, transparency and ownership of the SDGs by the population.

FINANCING FOR THE SDGS

Financing the SDGs requires both public resources and mobilizing private investment to align with the development goals, especially through dynamic and new types of financing, including social and solidarity economy-based initiatives at the grassroots level. In addition, measures or strategies to enhance cost-effectiveness can encourage the equitable and efficient use of resources. For example, in Phnom Penh, the government introduced special economic zones (SEZs) whereby cost-effectiveness is achieved through the socially responsible private concession model of infrastructure and industrial development.

INNOVATION

This cross-cutting enabler is vital for developing new ways and means to address factors that hinder other "core enablers". It refers not only to the use of technology to create efficiencies but also refers to policy innovation and facilitating collaborative codesigning and testing solutions for achieving the SDGs.Thailand is a good example of policy innovation in promoting public-private sector cooperation around the sustainable development agenda. Cooperation covers a range of areas from public procurement to promoting integrity in the public infrastructure sector to protecting biodiversity. Mainstreaming innovation also requires the willingness of policymakers to support innovative practices. Makassar City in Indonesia presents a great example of enabling collaborative co-design of solutions to address its public transport issues. Makassar, with support from UNDP, involved a range of stakeholders to collaboratively co-design appropriate solutions. The solutions were then prototyped, successfully piloted and scaled up to inspire other Indonesian cities to adopt a similar approach.

Regional bodies (such as ASEAN), national governments, local governments and non-state actors need to invest in these "core enablers" for achieving sustainable development.

INTRODUCTION

The adoption of the 2030 Agenda for Sustainable Development (2030 Agenda) is a truly historic and unprecedented event. This global plan of action represents a "win-win" agreement among all 193 UN member states on a "comprehensive, farreaching and people-centred set of universal and transformative Goals and targets" to achieve all three dimensions of sustainable development – economic, social and environmental.

In other words, the 2030 Agenda is a consensus between developed and developing countries on how to achieve sustainable development while balancing the concerns of the present with the needs of the future generation, while ensuring that no one is left behind. The 2030 Agenda plan of action and its goals, the Sustainable Development Goals (SDGs), are far more complex and ambitious in their scope and significance than the Millennium Declaration and the Millennium Development Goals (MDGs). They reflect the reality and interconnectedness of the social, economic and environmental challenges that the world faces. The 2030 Agenda and the SDGs are also unique as they are "deliberately the product of a grassroots process".2 Conscious efforts were made to seeks inputs from and engage with a range of actors - civil society organizations, intergovernmental and multilateral organizations, individuals and other stakeholders.

The 2030 Agenda represents a paradigm shift in global development discourse and practice. It recognizes the eradication of poverty in all its forms and dimensions, including extreme poverty, as an indispensable condition for achieving sustainable development. At the same time, it also concentrates on addressing the structural causes of poverty and sustainable development, including by promoting equality; peaceful, just and inclusive societies; inclusive economic growth and shared prosperity; human rights; gender equality and the empowerment of women and girls; and protection of the planet and its natural resources.

Implementing such a complex and ambitious agenda that aims to eliminate the structural causes that hinder sustainable development requires cooperation and collaboration from all levels of governments, especially regional and local authorities, and subregional institutions. It also requires a robust partnership with international institutions, academia, private sector, philanthropic organizations, civil society groups and others. As subnational and local governments are closest to the people, their involvement is critical for understanding local contexts and power asymmetries, and for translating the aspirations of the goals and targets into implementable plans and programmes on ground – or in other words: *localizing the SDGs*.

¹ United Nations General Assembly (2015). Transforming our world: the 2030 Agenda for Sustainable Development. Resolution adopted by the General Assembly on 25 September 2015, A/69/70/1.

² Chasek, P.S., Wagner, L.M., Leone, F., Lebada, A.M. and Risse, N. (2016). Getting to 2030: Negotiating the Post-2015 Sustainable Development Agenda. Review of European, Comparative & International Environmental Law, 25(1), pp. 5–14.



This publication is about SDG localization in the context of the Association of Southeast Asian Nations (ASEAN) – what challenges do countries in ASEAN face to achieve the SDGs? What is required for countries to adopt and implement integrated approaches? And what policy and implementation pathways have been undertaken so far that can lead countries towards sustainable development?

In answering these questions, this publication:

- Highlights the development context and challenges in ASEAN.
- Proposes and clarifies an integrated programming framework that is applicable across all three pillars (social, economic and environmental) of sustainable development.
- Offers an explanation of each of the components or 'building blocks' of the integrated programming framework an enabling policy and institutional environment, a data ecosystem, stakeholder engagement, and financing.

- Underlines the challenges that countries face in establishing an appropriate policy and institutional framework for the SDGs, strengthening the data ecosystem, supporting meaningful stakeholder involvement, and financing the SDGs.
- Presents innovation as a cross-cutting programming priority, and factors that can mainstream innovation into all other programming components.
- Shares case studies to offer a glimpse at what countries, including China, are doing to address challenges and develop more localized and integrated approaches to sustainable development. The experiences shared through the case studies are useful for promoting exchange around SDG localization among ASEAN countries, and can also be used by countries outside the subregion.

CHAPTER I









The Association of Southeast Asian Nations (ASEAN) is the home of more than 640 million people. It is the sixth largest economy in the world today,³ and is expected to become the fourth largest by 2050. Strong economic growth in recent decades has contributed to job growth, poverty reduction and overall human development. The level of unemployment is low in the region, hovering around two percent.

ASEAN's middle class is growing. It comprises around 200 million people and will double by 2020.⁴ The households consumption in ASEAN is also expected to almost double by 2025.⁵ This will help sustain economic growth through increased consumption and domestic demand. Growth in many ASEAN economies is therefore expected to be robust and relatively stable in 2018, implying a better prospect for economic growth in the years to come.

The section below provides a brief overview of ASEAN countries' progress in poverty eradication and human development. It also presents some of the existing challenges hindering sustainable development in the region.⁶

PROGRESS IN POVERTY ERADICATION AND HUMAN DEVELOPMENT

a. Poverty eradication

With strong economic growth, ASEAN has been able to reduce extreme poverty (US\$1.90/day) significantly, from 48.8 percent in 1990 to 7.2 percent in 2013.⁷ But poverty reduction is not uniform across its member states. The rate of reduction was highest in Myanmar followed by Viet Nam. In Viet Nam, the proportion of people living below US\$1.90 a day

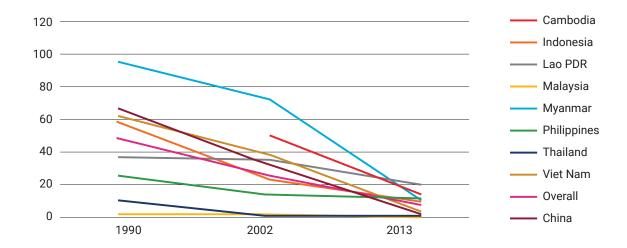


Figure 1. ASEAN developing countries and China, poverty headcount (\$1.9/day)

Source: World Bank data

The ASEAN Secretariat (2017), ASEAN Economic Integration Brief, No. 01, June 2017, p. 5.

⁴ Middle-income people with disposable income of US\$16 to US\$100 a day. See "Southeast Asia's middle class is diverse, confident, and growing richer by the day". Available at https://www.futurereadysingapore.com/2016/quartz-bulletin1.html

⁵ Vinayak, H.V., Thompson, F. and Tonby, O. (2014), "Understanding ASEAN: Seven things you need to know", McKinsey. Available at https://www.mckinsey.com/industries/public-sector/our-insights/understanding-asean-seven-things-you-need-to-know

⁶ For additional information on the ASEAN development context and its challenges, refer to UNDP (2017), Financing the Sustainable Development Goals in ASEAN: Strengthening integrated national financing frameworks to deliver the 2030 Agenda, report of the UNDP-ASEAN-Govt of China Symposium on Financing the Implementation of Sustainable Development Goals in ASEAN, 21–22 August, Chiang

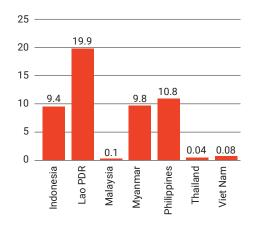
The poverty rate for the ASEAN countries is based on the data of only the following seven countries: Indonesia, the Lao People's Democratic Republic, Malaysia, Myanmar, the Philippines, Thailand and Viet Nam.

decreased from 62.4 percent to 2.8 percent during 1990–2013. In these two countries, the decrease in poverty rate was similar to that of China where the poverty headcount reduced by almost 65 percentage points from 66.6 percent to 1.8 percent during 1990–2013. Indonesia's progress was close to Viet Nam's where poverty incidence reduced from 58.8 percent to 9.4 percent (Figure 1). The high decrease in poverty in a big country like Indonesia, which shares more than two-fifths of ASEAN's total population, has contributed to significant poverty reduction in the region.

Progress on poverty reduction varies widely across ASEAN countries and also within provinces of an individual country. For example, the current extreme poverty rate is negligible – less than 1 percent in Malaysia and Thailand – whereas it is still as high as 19.9 percent in the Lao People's Democratic Republic and around 10 percent in three other large member states (Figure 2).

Countries like Indonesia, Myanmar and Viet Nam achieved significant poverty reduction; however, their poverty rate is higher than the ASEAN average and significantly higher than that of China. These countries have several poverty hot spots requiring

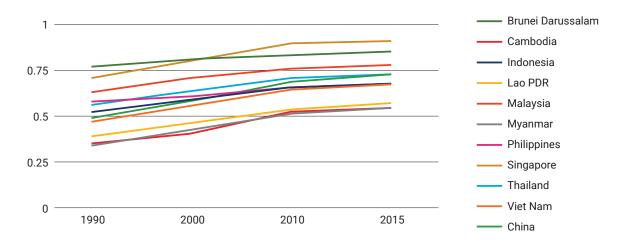
Figure 2. ASEAN developing countries, poverty headcount (%), 2013



Source: World Bank data.

for efficient targeting that can be achieved through local-level efforts. For example, Rakhine and Chin are some of the poorest states of Myanmar, though again the poverty incidence varies within these states. These states are also poor in terms of non-income dimensions. For example, only 42 percent of households in Rakhine states have access to improved water in the dry season compared to 95 percent in Nay Pi Taw.⁸

Figure 3. ASEAN countries and China, HDI Trend, 1990-2015



Source: UNDP HDR 2016.

⁸ Central Statistical Organization (CSO), UNDP and World Bank (2018). "Myanmar Living Conditions Survey 2017: Key Indicators Report", Nay Pyi Taw and Yangon, Myanmar: Ministry of Planning and Finance, UNDP and WB.



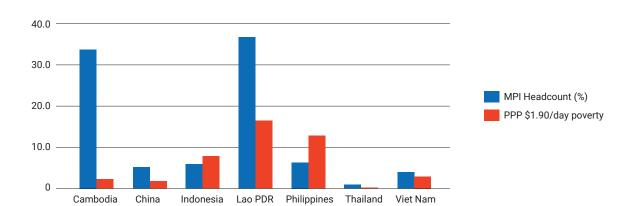


Figure 4. Proportion of MPI poor and extreme poor (%) in ASEAN Developing countries and China, 2015

Source: UNDP HDR 2016.

b. Human development

ASEAN has also made a higher gain in non-income dimensions. The progress on the front of human development was significant over the last quarter century. Human development as measured by the Human Development Index with three dimensions – health, education and standard of living – increased rapidly in Cambodia, the Lao People's Democratic Republic and Myanmar, making similar gains as China, although China had a higher starting and ending value (its HDI value was 0.738 in 2015). In turn, Brunei Darussalam, Malaysia, Singapore and Thailand have higher HDIs than China (Figure 3).

As defined by UNDP's Human Development Report, none of the ASEAN member states are in the category of low level of human development. Of 10 members, 2 (Brunei Darussalam and Singapore) are in the 'very high human development' category, 2 fall in the 'high human development' category (Malaysia and Thailand), and the rest in the 'medium human development' category. Such an achievement was also due to significant improvement on the education front in addition to the rise in economic growth and per capita income in ASEAN. Access to education has grown and is now above 95 percent at the primary level in all countries of the region (Figure 3, between 1990–2015).9

PERSISTENT CHALLENGES

a. Multidimensional poverty

Compared to other developing regions, ASEAN made significant progress on non-income dimensions. This is evident from the multidimensional poverty index (MPI) which measures deprivations in three non-income dimensions – health, education and standard of living – with 10 indicators. The multidimensional poverty head count for developing ASEAN is 6.3 percent, less than the income poverty head count of the region – of 7.2 percent.

At the country level, a comparison between the MPI headcount and the extreme poverty headcount shows that the MPI is not consistently low in all ASEAN developing countries, implying that there are some countries where deprivation in non-income dimensions is higher and needs special attention (Figure 4). This underlines the ongoing need for increasing access to health, sanitation, housing and education services, among others.

⁹ UNDP (2017), Financing the Sustainable Development Goals in ASEAN.

Although the MPI headcount rate is less in large countries such as Indonesia and the Philippines, the number of MPI poor is large compared to others (Figure 5). The number of MPI poor in Indonesia alone is about 15 million whereas the number of MPI poor is only 2 million in the Lao People's Democratic Republic (which has the highest MPI headcount). In view of the principle of "leave no one behind" from the 2030 Agenda, it is necessary to provide access to education and health services even in larger countries where the MPI headcount rate is low in aggregate, but the number of poor is large. There are thus MPI hotspots in larger countries that require local-level targeting.

b. Inequality

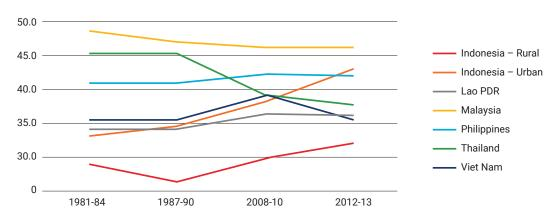
Inequality is as much of an issue in the region as anywhere. It is high between the ASEAN member states as well as high within the states themselves. There is an obvious gap between the richest members of ASEAN and those still in early stages of development such as the CLMV countries (Cambodia, the Lao People's Democratic Republic, Myanmar and Viet Nam). However, the gap is closing rapidly as these countries attain high rates of economic growth. The ASEAN Vision 2025 intends to reduce the gap between member states. The ASEAN Economic Community (AEC) is ASEAN's attempt at producing a single market in order to become more competitive as a region and boost economic growth.

70,807 40.0 Headcount (%) Population (thousands) 30.0 60.000 MPI Headcount (%) 20.0 10.0 20,000 14.644 0 Lao PDR Philippines China Thailand Cambodia Indonesia

Figure 5. Population in multidimensional poverty in ASEAN developing countries

Source: UNDP HDR 2016.





Source: World Bank data.

¹⁰ Mordecai, Aédán (2017). "What is the Future of Integration and Inequality in ASEAN?", 15 September, The Diplomat. Available at https://thediplomat.com/2017/09/what-is-the-future-of-integration-and-inequality-in-asean/



The AEC highlights the need for inclusive growth, aiming to close the development gap that exists in the region both within and between countries. The main institutional vehicle for combating inequality in ASEAN is via the Initiative for ASEAN Integration Work Plan focusing on the CLMV nations and helping them to fast-track their development and make ASEAN more competitive as an economic bloc.¹¹

Within countries, there are entrenched differences emerging internally. The share of national income held by the top one percent of the population, even in better-off countries, has been historically high and has increased in the recent past, though there seems to be a decline in recent years. Singapore, the most developed country of the region, has one of the highest shares of national income held by the top one percent of the population. The Gini coefficient – a measure of income inequality – is increasing in most of the ASEAN member states. Only in Malaysia and Thailand has it been found to be decreasing (Figure 6).

The source of inequality differs across ASEAN member states. In Indonesia, where the four richest individuals hold more wealth than the poorest 100 million, access to education and health care in particular varies widely across the archipelago. This is mainly because of the lack of sufficient infrastructure due to a difficult geography that makes it arduous to make adequate local services available everywhere. Such a spatial inequality is also found between the states and regions of Myanmar. However, the inequality in Myanmar also traverses through the ethnic groups, resulting in a complex political and social landscape, making economic development difficult in large regions of the country.

Digital divide

Another form of non-income inequality that is increasing in ASEAN countries is digital inequality. The digital divide – the gap in access to information and communication technology - between and within ASEAN countries is considerable. The country ranking on the Huawei Global Connectivity Index, which measures the five core technology enablers for the digital economy - broadband, data centres, cloud, big data and the Internet of Things – shows that there is a wide gap between countries in the ASEAN region. Singapore ranks 2nd in the world, whereas Indonesia ranks 64th out of 79, and countries with low internet penetration such as Cambodia, the Lao People's Democratic Republic and Myanmar are not featured on the index (see tables below). This has an impact on the flow of information between ASEAN countries, and affects the overall push towards economic integration, specifically the digital economy.

Despite a high cellular presence, large segments of the population do not have access to the internet (including via mobile phones). Figures for those without internet access in ASEAN countries vary from 163 million (in Indonesia), 65 million (the Philippines), 49 million (Viet Nam), 28 million (Thailand) and 18 million (Malaysia). At the same time, South-East Asia is one of the fastest growing mobile internet markets with 70 million new users since 2015. The region's population is also more engaged online, spending an average of 3.6 hours online per day. In addition, the gender gap in mobile connectivity in ASEAN is one of the lowest in the world, although the gap in access to the internet (and thus access to digital and net-based services) is much higher.

¹¹ Ibid.

¹² Ibid.

¹³ Ibic

¹⁴ Google and Temasek (2017), "e-Conomy SEA Spotlight 2017 – Unprecedented growth for Southeast Asia's \$50B internet economy". Available at https://www.blog.google/documents/16/Google-Temasek_e-Conomy_SEA_Spotlight_2017.pdf

¹⁵ ASEAN Data Science Explorers, "The Gender Digital Divide in ASEAN", PowerPoint presentation. Available at https://www.aseandse.org/uploads/asset/WJs9UMGwZG.pdf

However, the existing digital divide prevents a significant number of people (especially those that are disproportionately poorer and more socially disadvantaged groups, including rural inhabitants and women) from benefiting from technological changes, and participating in the new avenues of citizenship such as having a digital identity and digital citizenship to interact with government and businesses and getting public services via digital channels.

COUNTRY	INTERNET SUBSCRIPTION PER 100 PERSONS	CELLULAR PHONES PER 100 PERSONS
Brunei	75.0	120.7
Darussalam	75.0	.2017
Cambodia	25.6	124.9
Indonesia	25.4	149.1
Lao PDR	21.9	55.4
Malaysia	78.8	141.2
Myanmar	25.1	89.3
The Philippines	55.5	109.2
Singapore	81.0	146.9
Thailand	47.5	172.6
Viet Nam	46.5	128.0

Source: ASEAN Statistical leaflet: selected key indicators 2017.

COUNTRY	RANK ON GLOBAL CONNECTIVITY INDEX	
Singapore	2nd	
Malaysia	32nd	
Thailand	51st	
The Philippines	57th	
Viet Nam	61st	
Indonesia	64th	

Source: Huawei Global Connectivity Index 2018.

Gender inequality

The ASEAN region performs better than other regions in terms of gender equality. Except for Cambodia, Indonesia and the Lao People's Democratic Republic, all other countries rank below the global average of the Gender Inequality Index at 0.443 (the lower the score, the more gender equality). ¹⁶ Singapore (0.068)

and Malaysia (0.291) lead the way in addressing gender inequality. However, issues such as the gender pay gap, high levels of domestic violence, and limited judicial and other protections affect women's political and economic participation.¹⁷ As progress on the gender equality goal enables progress across other goals, more needs to be done to achieve gender equality in the region.

c. High vulnerability to poverty

Despite progress in reducing poverty, vulnerability to falling back into poverty is high in ASEAN. The unique geographic and climatic conditions of the ASEAN region make it one of the world's most vulnerable regions to disasters caused by natural hazards as well as climate change impact. The region faces risks from earthquakes, volcanic eruptions, tsunamis and forest fires that take a heavy human toll and cause economic damage.¹⁸ These natural disasters are becoming more intense due to climate change and are causing increasing damage every year. More than 50 percent of global disaster mortalities occurred in the ASEAN region during the period of 2004 to 2014. The total economic loss was US\$91 billion. About 191 million people were displaced temporarily and disasters affected an additional 193 million people.¹⁹

Climate change and environmental vulnerability have been derailing progress in poverty reduction in ASEAN member states. Some population groups, such as coastal groups or those living on the banks of rivers, are more vulnerable to floods which requires local-level initiatives to target them and address their vulnerability.

When a disaster hits, those who are just above the poverty line tend to fall back into the poverty trap. The proportion of such population groups in the ASEAN region is large. This is evident from the fact that when the poverty line is raised from US\$1.90 to \$3.20 a day, the proportion of poor below the poverty line increases sharply by fourfold from 7.2 percent to

¹⁶ UNDP Gender Inequality Index. Available at http://hdr.undp.org/en/composite/GII

¹⁷ UNESCAP, ADB and UNDP, Asia-Pacific Sustainable Development Goals Outlook, UN, ADB and UNDP, 2017. Available at https://www.adb.org/sites/default/files/publication/232871/asia-pacific-sdgoutlook-2017.pdf

¹⁸ ASEAN Disaster Risk Management Initiative (2010), Synthesis Report on Ten ASEAN Countries Disaster Risks Assessment. Available at https://www.unisdr.org/files/18872_asean.pdf

¹⁹ ASEAN (2016), ASEAN Vision 2025 on Disaster Management. Available at http://www.asean.org/storage/2012/05/fa-220416_DM2025_email.pdf



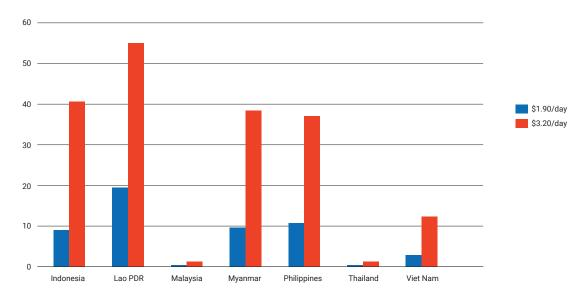


Figure 7. ASEAN developing countries, poverty headcounts (%) for two poverty lines, 2013

Source: World Bank data.

29.3 percent.²⁰ The large proportion of people living between the two poverty lines is a clear indication of the higher vulnerability of the region (Figure 7).

The rapid increase in the extreme poverty headcount with the rise of the poverty line is found in all but Malaysia and Thailand, suggesting that the proportion of the vulnerable population is higher in lower middle-income countries. The proportion of poor in Indonesia increases from 9.4 percent to 40.7 percent, and in the Lao People's Democratic Republic the increase is from 19.9 percent to 55.2 percent. The increase is also higher in the Philippines, which is the most disaster-prone ASEAN member state, where any large-scale natural disaster will push back a large number of people into poverty. In fact, poverty reduction in the Philippines has been slower compared to all other developing countries of the region, partly due to recurring natural disasters in the country.

d. High vulnerability to shocks in urban areas

Urbanization has been transforming ASEAN economies and societies at an unprecedented pace. The proportion of population living in urban areas of the ASEAN region was 15.5 percent in 1950; now almost 50 percent of the region's population is urban. Countries with the fastest increase in their urban share, between 20 to 22 percentage points, during 1950 to 2014, are the Lao People's Democratic Republic, Myanmar and Thailand.²¹

Urbanization has helped millions escape poverty through increased productivity and employment opportunities, improved quality of life, and large-scale investment in infrastructure and services. However, the high density of people, jobs and assets in ASEAN cities also makes them extremely vulnerable to a wide range of natural and human-made risks. The effects of these risks are likely to be felt mostly by women and children, and the urban poor, whose informal settlements tend to be on land exposed to high risk from extreme weather events. ²³

The poverty rate for the ASEAN countries is based on the data of only the following seven countries: Indonesia, the Lao People's Democratic Republic, Malaysia, Myanmar, the Philippines, Thailand and Viet Nam.

²¹ UNDESA 2014. World Urban Report

²² UN-Habitat 2016. Local Economic Development, HABITAT III Issue Paper, New York, 31 May 2015. p. 2.

²³ World Economic Forum 2015. Global Risks 2015. Available at http://reports.weforum.org/global-risks-2015/

Many of the ASEAN cities are in coastal areas, increasing their vulnerability to storm surges and sea level rise. In fact, 14 of the world's 17 largest cities are located along coasts in the world. Eleven of these cities, including Bangkok and Jakarta, are in Asia.²⁴ This, together with growing risks of pandemics triggered by climate change, can particularly affect more urban people, especially the poor and more vulnerable ones, due to dense urban living that facilitates the spread of infectious diseases leading to pandemics.

Asia-Pacific cities suffer from the highest air pollution levels in the world, with as much as 80 percent attributable to transport.²⁵ However, the ASEAN region also has cities with some of the most successful public transport programmes, such as Hong Kong and Singapore, where emissions have already been reduced.

Out of 700 urban slum dwellers in Asia-Pacific, 84 million live in South-East Asia, currently lacking adequate sanitation.²⁶ With the projected huge increase of populations living in slums and the growing sophistication of transport networks between cities, the lack of adequate sanitation could facilitate the spread of infectious diseases further, increasing the risk of global disease outbreaks.²⁷ Coupled with rapid aging, non-communicable diseases are also becoming increasingly prevalent, particularly in urban areas of the region. The cost of treatment of non-communicable diseases is high and escalating, outstripping rises in income.²⁸

ADDRESSING DEVELOPMENT CHALLENGES AND PROMOTING SUSTAINABLE DEVELOPMENT

Growth is the major driver of poverty reduction and human development was instrumental in reducing extreme poverty by more than half between 1990 and 2013 in the ASEAN region. Growth in the large ASEAN economies is expected to be robust and relatively stable in 2018. Overall, the region is expected to grow and become the fourth largest economy by 2050. Given the strong economic growth in ASEAN, rise in middle class and domestic consumption, it is likely that poverty will come down to less than four percent there.

However, as highlighted under the multidimensional poverty section, a large number of people continue to experience non-income deprivations such as access to education, health and other basic services, and even digital access. Data from the P20 Initiative, which tracks the progress of the poorest 20 percent of people to find out if their lives are changing for the better, also demonstrates that people often face multiple deprivations. The figure below (based on data from the P20 Initiative²⁹) shows that women from the poorest 20 percent who face deprivation in one area are more likely to face deprivation in another. The figure illustrates the overlapping deprivations in health care (lack of skilled attendant at birth) and education (no education or only preschool level) that women in ASEAN countries face.³⁰ Similar overlapping deprivations exist in other areas too (for instance, a lack of sanitation can increase health risk, and sickness without adequate health care may push families into poverty).

²⁴ Creel, Liz (2003). Ripple Effects: Population and Coastal Regions. Population Reference Bureau. Available at http://www.prb.org/pdf/RippleEffects_Eng.pdf

²⁵ ADB. Urban Transport. Available at https://www.adb.org/sectors/transport/key-priorities/urban-transport

²⁶ UN-Habitat 2016.

²⁷ World Economic Forum 2015.

²⁸ UNDP (2016). Asia-Pacific Human Development Report.

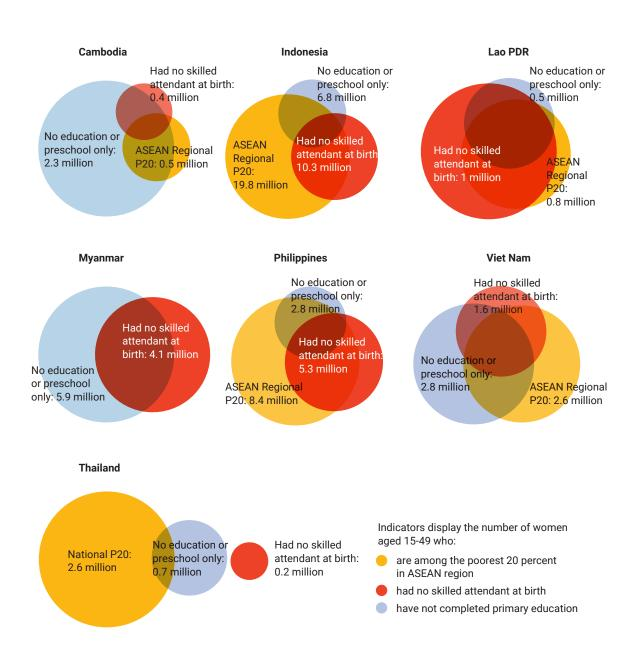
Based on Multiple Indicator Cluster Survey and Demographic and Health Surveys data. For Thailand, the ASEAN P20 is replaced by the poorest 20 percent of people nationally. Data are from 2016 (Myanmar), 2014 (Cambodia and Viet Nam), 2013 (Philippines and Thailand) and 2012 (Indonesia and the Lao People's Democratic Republic). Bubble sizes are roughly comparable within countries but the scale varies between countries. Each bubble represents an estimate of the number of women (aged 15–49) in each country who face each deprivation. In the Philippines for example, an estimated 2.8 million women have no education or preschool education only. Of those 2.8 million, 2.3 are also among the poorest 20 percent of people in the ASEAN region as measured by income (of whom 8.4 million are in the Philippines). Similarly, of the estimated 5.3 million women in the Philippines who had no skilled attendant at a birth, 3.8 million are also among the poorest 20 percent of people in the ASEAN region. 1.5 million women are in all three groups.

³⁰ UNDP (2017). Financing the Sustainable Development Goals in ASEAN.



Figure 8. ASEAN developing countries, poverty headcounts (%) for two poverty lines, 2013

Leaving no one behind will require simultaneous progress on multiple fronts



Source: UNDP (2017). Financing the Sustainable Development Goals in ASEAN, Adapted from Development Initiative's P20 Initiative. Available at http://data.devinit.org/#!/who-are-the-global-p20

This high level of deprivation also adds to the vulnerability of the population to risks and shocks, including disaster risks and climate change. Without adequate service delivery infrastructure, and the means to withstand shocks, people living just above the poverty line could fall back again into poverty.

The sustainable development agenda recognizes poverty in all its forms as the greatest global challenge. Eradicating poverty is imperative for ensuring that people live a life of dignity and equality. The agenda also recognizes that poverty eradication measures cannot be limited to economic growth. As highlighted above, addressing income poverty is not sufficient to address other kinds of deprivations that prevent people from enjoying a basic standard of living. The agenda recognizes that sustained, inclusive and sustainable economic growth, social inclusion, equality, and the protection of environment are interrelated and interconnected.

Thus, for the effective eradication of poverty and for the achievement of sustainable development, a social, economic, environmental and political transformation is required. This is only possible if countries and governments at all levels adopt policies and strategies that take into account all three dimensions of sustainable development - social, economic and environmental - and promote dynamic and people-centered economies; social and economic inclusion, women and youth empowerment; improved productive capacities of all people; universal access to affordable health care; clean air; reliable, sustainable and modern energy services; sustainable transport systems; and quality and resilient infrastructure, among others.31 At the same time, such policies need to consider geographical, social and power/political contexts at the local level in order to be able to address "pockets of poverty" both in income and non-income dimensions. Or in other words, there is a need for localizing the SDGs.

In shaping these integrated policies and strategies, subnational and local governments have a critical role to play and can bring the needs and concerns of diverse sections of their local populations to inform policy development – and thus help to realize the "leave no one behind" objective of the 2030 Agenda. More importantly, subnational and local governments are key actors in the implementation of integrated policies and strategies, along with other local stakeholders. Ultimately, as policies and plans need to be implemented at the local level, it is the local governments that are accountable to their constituents for delivering basic services, safeguarding the environment, and promoting economic development.

But not all local governments are the same. Many lack the mandate, capacity and resources to deliver on local plans and strategies. A stronger focus on strengthening the governance systems at the local level can make a significant impact in developing and implementing inclusive and innovative policies, as well as harnessing local resources and partnerships for the sustainable development agenda.

CHAPTER II



SDG LOCALIZATION



OVERVIEW OF CURRENT CHALLENGES

The term "localization", as it relates to achieving the Sustainable Development Goals, has its own history. Early in the efforts to achieve the Millennium Development Goals (MDGs), countries, multilateral agencies and other development actors recognized that involving local governments, and considering the local development context was vital for achieving the goals. Localization was defined as the "process of designing and implementing local development strategies to achieve the MDGs. This involves promoting local ownership, understanding local needs and trends, and allocating resources to achieve targeted outcomes at the local level."32 During the discussions leading up to the adoption of 2030 Agenda, which built on the experiences of localizing the MDGs, many actors argued for greater active involvement of local governments in achieving the sustainable development agenda.³³

The important role of subnational and local governments in shaping and achieving the SDGs is highlighted in the UN Secretary General's Synthesis Report on the Post-2015 Agenda, which states that "many of the investments to achieve the sustainable development goals will take place at the subnational level and be led by local authorities".³⁴

This viewpoint is also reflected in the language of the SDGs. Targets of at least 11 of the 17 goals call for more integrated action at the local level. These targets also directly relate to the responsibilities of local and regional governments, specifically their ability to promote integrated, inclusive and sustainable territorial development.³⁵

SDG LOCALIZATION

- Strengthening enabling environment for policy coherence and cohesion between national and local level on SDGs
- Translating SDGs into priorities that are relevant, applicable and attainable at the local level.
- Enhancing partnerships for cooperation, financing, and implementation of SDG related initiatives

The other goals also require concerted action at all levels of the government. Without the involvement of the local government, it is likely that 65 percent of the SDG targets may not be achieved.³⁶

To enable subnational and local governments to become the catalysts of change, there should be sustained exchanges between the global, national and local levels to negotiate and balance local needs and aspirations with that of the sustainable development agenda. Local actors need to fully participate, not only in the implementation, but also in the agenda-setting for, and monitoring of, the SDGs. In other words, the whole policy chain needs to be shared between all levels of government. All relevant actors should be involved in the decision-making process, through consultative and participatory mechanisms at the local and national levels.³⁷ Local governments should have the fiscal means to implement SDG-related initiatives.

³² UNDP and SNV (2009). Going Local to Achieve the Millennium Development Goals Stories from Eight Countries. http://www.undp.org/content/dam/aplaws/publication/en/publications/poverty-reduction/poverty-website/going-local-to-achieve-the-mdgs---english/UNDP_SNV_2009%20going%20local.pdf

³³ The Global Taskforce of Local and Regional Governments was set up in 2013 to bring the voices of local leaders and people to the international stage and influence the global development agenda. The taskforce was a channel for the joint advocacy work of major international networks of local governments.

³⁴ UN GA (2014). The road to dignity by 2030: Ending poverty, transforming all lives and protecting the planet – Synthesis report of the Secretary-General on the post-2015 sustainable development agenda, A/69/700, para 94 https://documents-dds-ny.un.org/doc/UNDOC/GEN/N14/670/01/PDF/N1467001.pdf?OpenElement

³⁵ See Localizing the SDGs, http://localizingthesdgs.org/about-us.php, a joint initiative of the Global Taskforce of Local and Regional Governments, UN Habitat and UNDP.

³⁶ Misselwitz, P. and Villanueva, J. S. (2016). The Urban Dimension of the SDGs: Implications for the New Urban Agenda. http://www.citiesalliance.org/sites/citiesalliance.org/files/Opportunities%20for%20the%20New%20Urban%20Agenda.pdf

³⁷ Localizing the SDGs, http://localizingthesdgs.org/about-us.php



This requires improving different financing mechanisms for local governments, including tax revenues, central government transfers, bank loans and bonds. More importantly, effective measures should also be in place to ensure the accountability of all relevant actors for the implementation of policy decisions and use of fiscal resources.

Strong institutions and capacities of local and subnational governments can also facilitate integration of different global agendas such as the New Urban Agenda and the Sendai Framework for Disaster Risk Reduction with the SDGs (as there are commonalities and complementarities between the different agendas) and lead to more integrated programming at the local level.

In summary, the concept of localization relates to several aspects:

- The SDGs provide a framework for local development policy while ensuring coherence and cohesion between national and local-level policies.
- Framing the SDGs into action that are relevant, applicable and attainable at the local level.
- Bottom-up action that enlists local and regional governments to support the achievement of the SDGs³⁸ – through partnerships, better resource allocation and monitoring SDG achievement to ensure that no one is left behind.

However, putting "localization" into practice is not easy. Countries will have to rethink their governance systems in order to allow local governments to galvanize bottom-up action, and take on an active role in defining SDGs policy and implementation.

Oversight mechanisms that promote transparency and accountability at all levels of government are also essential to ensure that policies are implemented and are achieving desired results (in a socially inclusive manner that promotes equal access to public services and opportunities).

a. Localization challenges

The correlation between governance and growth has long been recognized in policy and practice. The sustainable development agenda explicitly recognizes the importance of inclusive and responsive governance systems for achieving the three strands of sustainable development.³⁹ Governance is seen as both an "enabler" for achieving all sustainable development goals, as well as being a "goal" in and of itself. Establishing effective, accountable and transparent institutions; addressing corruption; ensuring participatory and representative decisionmaking; and ensuring public access to information and protecting fundamental freedoms, among other targets of Goal 16 (peaceful, inclusive, and just societies) are essential for achieving all the other goals.

The implications of weak governance on sustainable development are enormous. Evidence shows that good governance is essential for countries to move towards more inclusive, sustainable and sustained growth patterns. Better governance systems allow for the development of people-centric policies, efficient implementation of such policies, effective and transparent use of the national budget, more capable and responsive institutions, social inclusion, and other enabling factors, all of which are important for sustained economic growth and sustainable development.⁴⁰

³⁸ Global Task Force of Local and Regional Governments, UN Habitat, and UNDP.

³⁹ The centrality of governance is recognized in the 2010 MDG Outcome Document and the 2012 Rio+20 Outcome Document. The two documents reaffirm the importance of good governance and protection of human rights for achieving the three strands of sustainable development (economic growth, environmental sustainability and social development) and addressing the emerging challenges of climate change. In addition, ASEAN countries ranked honest and responsive government 4th out of 16 priorities on the "World We Want" survey, available at http://data.myworld2015.org/.

⁴⁰ Jha, S. and Zhuang, J. (2014). Governance Unbundled. Finance & Development, June 2014, Vol. 51, No. 2. Available at http://www.imf.org/external/pubs/ft/fandd/2014/06/jha.htm. See also Aiyar, S. et al. (2013). Growth Slowdowns and the Middle Income Trap, IMF Working Paper, WP/13/71; and Sen, K. (2014). Governance and Development Outcomes in Asia, ADB, Economics Working Paper Series No. 384, January, 2014.

SDG LOCALIZATION

Asian countries were long viewed as contradicting the correlation between good governance and economic growth, as in recent decades a number of countries in the region have shown consistently high economic growth despite relatively low ratings on governance. However, this is not the case. The Worldwide Governance Indicators (WGI) measures six dimensions of governance – voice and accountability, political stability and no violence, government effectiveness, regulatory quality, rule of law, and control of corruption.

While the data are collected every year, the WGI is more suitable for looking at trends in governance over a period of time. Recent studies comparing performance on WGI⁴¹ and economic development reveal that Asian countries are not an exception to the rule.⁴² Rather, better performance on governance indicators corresponds to higher economic growth. While all dimensions of governance are equally important, Asian countries that have higher scores on indicators related to government effectiveness, regulatory quality and control of corruption have performed better economically.

The study recognizes that countries face different governance constraints at different stages of their development, and supporting governance reforms that alleviate these constraints can lead to sustained growth and development. The correlation between voice and accountability, rule of law, political stability and absence of violence, and development is stronger in middle- and higher-income countries, and can help them avoid middle-income traps.⁴³ Better institutions and the overall effectiveness of these institutions (from legal systems to health and education systems to financial systems) are essential for sustained economic growth in both low- and high-income countries.

The charts and graphs above show the performance of ASEAN countries on WGI over nearly a two-decade period by looking at scores for the years 2000, 2010 and 2016. The performance of the ASEAN countries on WGI is not uniform. While some countries are high performers, others lag behind. Overall, the data show that ASEAN countries need to do more to improve the quality of governance, including aspects such as voice and accountability which are key to the successful localization of the SDGs. As indicated above, weak governance affects the localization of the SDGs. Without mechanisms for strong stakeholder engagement; institutions for coordination, planning and delivery; and mechanisms for oversight and accountability of such institutions to ensure that they perform in a resource-efficient and effective manner, the SDGs will continue to remain aspirational goals.

Given the importance of responsive, inclusive and accountable governance systems for localizing the SDGs and achieving the sustainable development agenda, the means through which policies and integrated strategies are developed and implemented (i.e. governance systems and institutions) must be reviewed and strengthened.

ASEAN, especially through its sectoral ministerial bodies, can facilitate regional collaboration around improving governance systems, and supporting countries to pay attention to the core enablers for localizing SDGs.

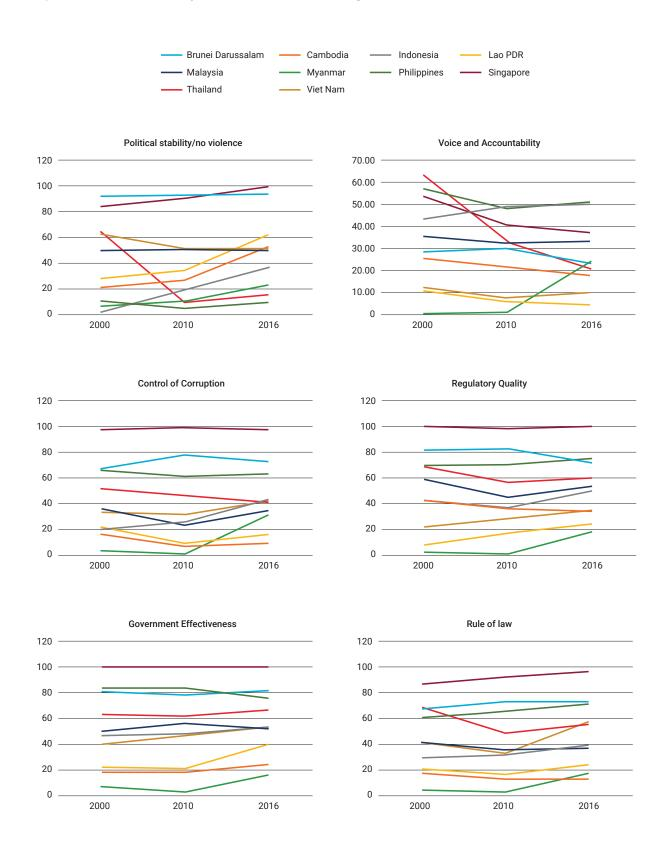
⁴¹ See Worldwide Governance Indicators at http://info.worldbank.org/governance/wgi/#home.

⁴² Jha, S. and Zhuang, J. (2014). Governance Unbundled. Finance & Development, June 2014, Vol. 51, No. 2.

⁴³ Ibid.



Figure 9. ASEAN countries performance on worldwide governance indicators, 2000–2016



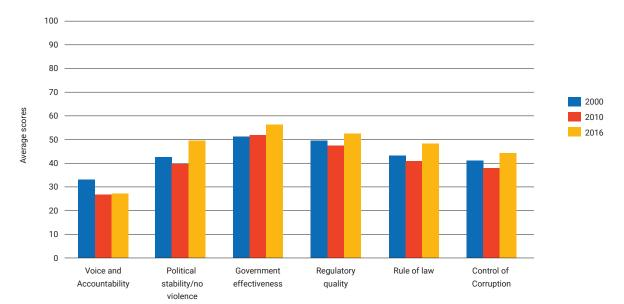


Figure 10. ASEAN countries, average scores on worldwide governance indicators

RECOMMENDATIONS

Enablers for localizing SDGs and achieving sustainable development

The core enablers or "building blocks" are essential for creating the necessary conditions for localizing the SDGs. These include developing integrated approaches, implementation, and monitoring of the achievement of the SDGs. These enablers are:

a. Enabling policy and institutional environment:

This refers to the enabling environment at multiple levels that would allow for effective SDG localization - or in other words a "whole of government" approach for SDG localization. It includes adoption of laws and regulations to ensure policy coherence, cohesion, as well as coordination and cooperation among all relevant stakeholders. This is not only vital for SDG integration into national and local planning and budgeting processes, but for achieving specific targets. Policies may need to be changed or revised (for example: to better ensure the inclusion of marginalized groups), or new means of services may need to be developed to achieve a specific target. A strong yet flexible and agile enabling policy and institutional framework is required to adopt and implement measures

for achieving specific targets. The policy and institutional framework also includes oversight institutions that monitor the implementation of SDG-related strategies, and hold institutions and actors to account on the achievement of the SDGs. These national and local-level accountability mechanisms, in addition to global reporting mechanisms for the SDGs, are needed to ensure that the process of achieving SDGs also creates a more responsive, transparent and accountable governance system on the ground.

b. Data ecosystems: Data and statistical systems are an integral part of the overall enabling policy and institutional framework. However, it warrants a separate focus as data ecosystems of most countries need to be strengthened in order to respond to the additional demands to monitor, track and report on SDG indicators. Reliable and disaggregated data are imperative for decisionmaking processes and for ensuring that no one is left behind. Without strong data systems at the national and local level that provide baseline data and track achievement against SDG targets, countries will not be able to prioritize initiatives nor analyse co-relationships and causal relationships that would aid in developing a more integrated approach to the construction of SDG implementation strategies. Reliable data



Figure 11. Enablers for SDG localization



are also important for informed engagement of different stakeholders in policy processes and for enhancing transparency and accountability, as well as for ownership of the sustainable development agenda.

- c. Stakeholder engagement: One of the core principles that underpins the 2030 Agenda is that multi-stakeholder engagement is critical for achievement of the SDGs. No single country or organization can achieve the SDGs by itself. It will require the sustained efforts of all stakeholders - civil society, the private sector, academia, individuals, countries and multilateral organizations - to work together to develop and implement initiatives for achieving the SDGs. Without broad-based engagement from the relevant stakeholders, the aspirations of the 2030 Agenda to transform socio-political systems may not be achieved. As ASEAN countries score low on fostering voice and accountability on WGI, more needs to be done to support and sustain spaces of engagement and facilitate collaboration around the SDGs.
- **d. Financing for the SDGs:** Achieving an ambitious agenda such as the 2030 Agenda requires enormous amounts of resources, in the order of trillions of dollars per year. The Addis Ababa

Action Agenda provides the framework for financing the sustainable development agenda. It calls for mobilizing public resources domestically and aligning private sector investment with the SDGs, as well as promoting equity, efficiency and effectiveness in the use of resources. With the financing landscape becoming more dynamic, new types of financing mechanisms are available for the achievement of the SDGs, including social and solidarity economy-based initiatives. Measures need to be put in place to leverage and align not only large-scale investments but also smaller financial initiatives that promote sustainable development.

e. Innovation: Innovation is a cross-cutting enabler and should be integrated into each of the above building blocks. Innovation refers to both social innovation that promotes collaborative engagement among all stakeholders to address development challenges, and to the use of new technologies to promote efficiency in administering SDG implementation strategies. However, more needs to be done to enable innovation within the public sector, including supporting policymakers to adopt innovative practices, establishing collaborative spaces, and developing public sector capacity to leverage the collaborative spaces as well as new technologies to achieve the SDGs. The rise of smart cities offers an opportunity to revamp the public sector.

Regional bodies, such as ASEAN, have a critical role to play in setting policy frameworks and standards, and facilitating collaboration and cooperation among countries to strengthen the core enablers for SDG localization.

The subsequent chapters expand on each of these core enablers, highlighting the challenges faced by ASEAN countries, and measures taken by ASEAN countries at the regional, national and local levels to improve the conditions for localizing the SDGs. Each chapter contains case studies to illustrate ongoing initiatives that aim to address one or more challenges, and to create a more conducive environment for SDG localization.

4+1 ENABLERS FOR SDG LOCALIZATION





1

ENABLING POLICY AND INSTITUTIONAL ENVIRONMENT

Case studies from China and Indonesia showcase the steps taken by governments to raise awareness and set the policy and institutional framework for local governments to embrace the SDGs, and integrate the SDGs into local planning and budgeting processes.

2

DATA FCOSYSTEMS

The two case studies focus on a core challenge that countries face with SDG indicators, such as how to develop and use new data sources that complement national statistical systems. The Philippines case study presents how Community-Based Monitoring Systems, developed during the MDG period, continue to be relevant for collecting data at the local level that can help track SDG targets. The risk-informed planning case study shows how disaster loss databases are vital for developing risk-informed plans at the local level and highlights the challenges in integrating risk-informed planning in the public investment sector.

3

STAKEHOLDER ENGAGEMENT

The two case studies presented in this section show how countries have supported the engagement of different stakeholders to inform policies and influence the development of solutions for achieving the SDGs – Ho Chi Minh City, Viet Nam promoted youth engagement to achieve the SDGs; the Thailand case study showcases how engagement with the private sector can inform stronger policy frameworks, including for addressing corruption and promoting integrity.

4

FINANCING

There are different approaches to financing the SDG, and it is critical to have a mix of high-impact (such as special economic zones) and low-impact financing initiatives. The Thailand case study focuses on a smaller scale sustainable development/financing initiative that protects livelihoods with minimal impact on environment.

+1

INNOVATION (CROSS-CUTTING)

The case studies in this section illustrate how social innovation approaches can help to recognize and articulate needs and develop and deliver new services to meet the needs. The case study presents the whole journey of developing one new service in Makassar City (Indonesia) – from consultations to design to incubation to prototyping to scaling up and highlights some of the challenges along the journey.

CHAPTER III



ENABLING POLICY AND INSTITUTIONAL ENVIRONMENT FOR SDG LOCALIZATION





The term "enabling environment" is often described as the "political, economic, policy, social, legal and regulatory systems within which organizations and individuals operate".44 In other words, it is the broader system within which individuals and organizations exist and function, and one that facilitates or hampers their existence and performance. Thus, the enabling policy and institutional environment for SDG localization refers to the range of laws, rules, regulations, policies and strategies as well as institutions at all levels of governments, and related to different yet interconnected aspects (e.g. political, economic, social, and administrative).45 Together, the enabling policy and institutional environment facilitates the shaping of policies and decision-making processes related to the SDGs, defines implementation mechanisms, monitors and evaluates results, and ensures transparency and accountability in the achievement of the SDGs. It should also promote coordination and collaboration between different levels of government and among different institutions (from parliaments to oversight institutions to subnational institutions as well as CSOs and volunteer groups).

In order to strengthen the overall enabling policy and institutional environment, governments should not only adopt clear policies but also ensure that these policies are translated into institutional commitments, and that the roles, responsibilities and resources for delivering on these commitments are also clear. Official statistics and other sources of data should inform all the steps, and measures taken to create a conducive policy and institutional environment. More importantly, the enabling environment should be guided by certain key principles, such as inclusion, non-discrimination, participation and accountability to ensure that the structural issues behind inequality and exclusion are addressed. It should also be informed by principles of subsidiarity and devolution, which would ensure a greater role for local governments and local actors in shaping and implementing SDG strategies.

An enabling policy and institutional environment also contributes to policy coherence or "whole of government" integrated approaches, which are critical for achieving the SDGs and national development priorities. Policy coherence can be defined as consistent efforts across all government departments to achieve shared goals.⁴⁶

CURRENT CHALLENGES

Countries are often burdened with conflicting laws, policy inconsistencies, institutional silos and uneven intergovernmental relations (i.e. processes and institutions through which governments at different levels interact), along with existing power asymmetries. This makes establishing an enabling policy and institutional environment for achieving the aspirations of the 2030 Agenda, including poverty eradication and the promotion of inclusive and sustainable development, all the more complex and difficult. Other specific challenges that affect the overall enabling environment for SDG achievement include:

a. Government effectiveness

The effectiveness of any policy and institutional framework will depend on whether the policy is applied through the relevant institutions and is having the desired result(s). It will depend on the commitment of the government and other relevant actors to allocate capacities and resources for policy implementation. The Worldwide Governance Indicators (WGI) defines government effectiveness as the quality of public services; the quality of the civil service and the degree of its independence from political pressures; the quality of policy formulation and implementation; and the credibility of the government's commitment to such policies.⁴⁷ Along with regulatory quality (policies and regulations that permit and promote private sector development), rule of law and control of corruption, government

⁴⁴ UNDP (2011). Practitioner's Guide: Capacity Development for Environmental Sustainability.

⁴⁵ UCLG ASPAC, Cities Alliance, UNDP (2018). City Enabling Environment Rating: Assessment of the countries in Asia and the Pacific

⁴⁶ UNDESA (2017). The Future is Now: Accelerating Public Service Innovation for Agenda 2030 – Report of the 2017 United Nations Public Service Forum, The Hague, The Netherlands 22–23 June 2017, Division for Public Administration and Development Management http://workspace.unpan.org/sites/Internet/Documents/REPORT%20of%202017%20UNPSF%20as%20of%2013%20December%202017.docx.pdf

⁴⁷ Worldwide Governance Indicators http://info.worldbank.org/governance/wgi/#home

effectiveness determines whether or not policies are fully applied, whether institutions have a mandate and functional capacities and whether public sector capacities are adequate for policy implementation.

The ASEAN countries' performance on WGI varies widely - with Singapore ranked very high, and Cambodia, the Lao People's Democratic Republic and Myanmar scoring very low. Large countries such as Indonesia, the Philippines, Thailand and Viet Nam are on the middle of the scale (scoring between 50 and 66 points in 2016). The countries' score follows a similar trend as other dimensions such as regulatory quality, rule of law and control of corruption. This shows that there is an enormous gap between public policy development and implementation. Understanding the factors that affect government effectiveness is vital for creating an enabling environment for achieving the SDGs. It will require adopting and adjusting institutional forms in ways that solve the specific problems that hinder pursuing wider reform or capacity development.48

Any enabling policy and institutional framework will have to create a conducive environment for SDG achievement at two levels – firstly improving the overall efficiency and effectiveness of governance systems for SDGs (i.e. national policies and coordination mechanisms) and secondly focusing on creating the enabling environment for governance of SDGs (i.e. specific policies and measures to achieve a specific target).

b. Decentralization and strengthening local governments' role in SDG achievement

The whole of governance approach for SDGs complements the principle of subsidiarity by establishing a system of co-responsibility between institutions of governance at the central, regional and local levels, while increasing the authority and capacities of subnational and local governments to deliver on SDG plans and actions. Thus, creating an enabling policy and institutional environment for SDGs will also involve strengthening the ability of subnational and local institutions to set the policy agenda for SDGs. Given this, the level of political and fiscal decentralization and devolution has an impact on the engagement of local governments and actors in achieving SDGs.

Indonesia, Philippines, Malaysia and Thailand are some of the countries in the region that have embarked on decentralization reforms. Over the years the number and power of regional authorities or subnational government authorities has increased, increasing.49 However, despite efforts over the last three decades, decentralization remains incomplete. This has an implication on local governments' ability to deliver services and their ability to ensure the participation of people, particularly marginalized sections of the population. Some of the decentralization challenges include: unclear functional allocations, poor fiscal decentralization and resource allocation frameworks (for example in Laos⁵⁰ and Thailand⁵¹), individual and institutional capacity constraints faced by local and subnational governments, weak planning and budgeting systems, poor expenditure rates (for example in Indonesia⁵² and the Philippines⁵³), and multiple layers of subnational governments leading to inefficiency and weak accountability systems. These governance challenges have a direct implication on the ability of local governments to deliver services.

⁴⁸ World Bank (2017). World Development Report 2017: Governance and the Law. Washington, DC: World Bank.

⁴⁹ Shair-Rosenfield, S., Marks, G. and Hooghe, L. (2014). A comparative measure of decentralization for Southeast Asia. Journal of East Asian Studies, 14(1), pp. 85–108. http://www.unc.edu/~gwmarks/assets/doc/JEAS_shair_rosenfield_marks_hooghe_2014.pdf

⁵⁰ Gomez-Reino, J.L., Martinez-Vazquez, J. and Sepulveda, C. (2011). Reining in Provincial Fiscal 'Owners': Decentralization in Lao PDR

⁵¹ World Bank (2012). Thailand Public Management Review.

⁵² World Bank (2013). Local Governance and Education Performance in Indonesia: Surveying the Quality of Local Education Governance in 50 Districts.

^{53 &}quot;Total of P763.84 billion unspent from 2014 budget". http://www.malaya.com.ph/business-news/news/total-p76384-billion-unspent-2014-budget



For example: in Indonesia, despite increased levels of investment in the education sector at the district level, evidence points to poor overall governance (i.e. local planning and budgeting) affecting the quality of education services provided at the district level.⁵⁴

The Philippines is also affected by a lack of coordination among various government agencies in the provision of services.

Some of the above challenges also stem from continued strong control and oversight of local administration by the central government in most Asian countries. This is often the cause of conflicts between the central and subnational and local governments over aspects such as the pace, direction and scope of decentralization.⁵⁵ The strong control and oversight is resulting in overlapping functions, a top-down flow of information, and inadequate information flow from local governments to the central government. It is also marred by inadequate allocation of resources, including intergovernmental transfers. See Chapter VI, Financing for sustainable development, for more discussion on the reliability and timeliness of fiscal transfers.

For creating an enabling policy and institutional environment for the SDGs, countries may need to rethink the fragmented decentralization reform processes, and address the governance challenges faced by subnational and local governments. Without strengthening decentralization, local governments may not be able to assume responsibility to implement the SDGs or report on the actual progress on the SDGs and ultimately be held accountable for the SDGs.⁵⁶

c. Limited awareness of local governments about the SDGs

Closely linked to the above point is a lack of awareness of the SDGs among local governments in the ASEAN region. In a survey of stakeholders from ASEAN member governments to examine city-level expectations and priorities around SDG implementation, the survey found that there was limited awareness of the SDGs at the local level.⁵⁷ In addition, though local governments (especially elected governments) are directly accountable to the public, which often makes them more responsive to local development challenges, very few saw the benefit of reframing or realigning local actions with the SDGs. This is different from "frontrunner" cities that are leaders in integrating the SDGs into local planning processes (See Box 2 on decentralization in the Philippines and how cities are aligning local plans with the SDGs). The survey also found that data collection - even in frontrunner cities - is severely lacking and needs to be incentivized.58

Any enabling environment for the SDGs needs to also support raising local governments' awareness and knowledge of the SDGs. As data are integral for evidence-based planning, systematic approaches to collect, monitor and utilize data need to be facilitated. Other key aspects of an enabling environment such as the data ecosystem, stakeholder engagement, and innovation are discussed separately in subsequent chapters.

Local government associations have a critical role to play in not only raising awareness of local governments, but in developing methodologies, improving local systems and processes, and supporting local governments to develop relevant policies and by-laws. Local government associations also facilitate networking and cooperative efforts between local governments, and in resource mobilization.

⁵⁴ World Bank (2013). Local Governance and Education Performance in Indonesia.

⁵⁵ ADB (2017). Central and Local Governments in Asia: Achieving Fiscal Sustainability. Eds, Yoshino Naoyuki and Peter Morgan.

Marcos Orellana (2016). Governance and the Sustainable Development Goals: The Increasing Relevance of Access Rights in Principle 10 of the Rio Declaration, Review of European, Comparative and International environment Law RECIEL 25 (1) 2016.

⁵⁷ Institute for Global Environmental Strategies (2018). Early Views of ASEAN's 'Frontrunner Cities' on the Sustainable Development Goals (SDGs) and Local Data Management. Available at https://pub.iges.or.jp/pub/early-views-aseans-frontrunner-cities

⁵⁸ Ibid.

MEASURES TAKEN BY ASEAN COUNTRIES TO STRENGTHEN THE ENABLING POLICY AND INSTITUTIONAL ENVIRONMENT

During the MDG period, it took nearly 10 years to translate the MDGs into actual institutional commitments. ASEAN countries have used valuable lessons from MDG implementation, and have taken quick actions to adopt legal and policy frameworks and institutional coordination mechanisms to develop and implement programmes and initiatives for achieving the SDGs.

These measures, despite the gaps mentioned above, are critical for creating the enabling policy and institutional environment. The section below categorizes measures taken by countries into legal and policy measures for SDG localization and integration, and coordination mechanisms. The section is not an exhaustive list of all the measures taken at regional and country level but presents some key highlights.

 Establishing complementarity between ASEAN Vision 2025 and the 2030 Agenda

ASEAN demonstrated its commitment to achieving the 2030 Agenda for Sustainable Development by underling the complementarities between the two agendas - ASEAN Vision 2025 and the 2030 Agenda. The "complementarities initiative", in collaboration with the UN Economic and Social Commission for Asia and the Pacific (ESCAP), included a comprehensive mapping exercise in 2016 to identify possible synergies between the ASEAN Community Vision 2025 and the various priorities envisaged under the 17 SDGs. The Initiative also included policy and expert-level meetings between ASEAN and UNESCAP to identify and develop value-added, cross-cutting regional catalysts that could simultaneously drive the ASEAN community-building process while attaining several SDGs at the same time.

The Framework for Action⁵⁹ presents complementarities at all levels of the ASEAN Vision and the 2030 Agenda including: goals and objectives; values and operational principles; cross-cutting themes for actions; and implementation mechanisms to achieve the two agendas.

This commitment from ASEAN at the regional level and developing the framework for action have also made it easier for national and local governments to consider complementarities between their national and local development agendas. Governments in the ASEAN region, including Indonesia, Malaysia and Thailand, are more invested in integrated development frameworks for achieving sustainable development.

 National policy measures for SDG localization and integration

Countries in the region have adopted legal frameworks that allow for localizing SDGs. The Philippines issued an executive order (Order no. 27) requiring all levels of government to integrate SDGs into local planning policies, and Indonesia adopted a presidential decree that, in addition to aligning national development to localizing the SDGs, called for developing SDG roadmaps and action plans. The presidential decree paved the way for subnational governments to adopt complementary legal frameworks (through a Governor's decree). Malaysia has aligned SDG principles with the 11th Malaysia Plan, which will entrench the SDGs in all facets of Malaysia's development.60 Myanmar has also taken steps to integrate the SDGs into a planning framework (see Box 1 below).

To promote local innovation for achieving SDGs, the China's State Council issued its "Development Plan of China's Innovation Demonstration Zones for the Implementation of the 2030 Agenda for Sustainable Development" in December 2016. It delegated the Ministry of Science and Technology (MOST) to lead the SDG Innovation Pilot Zone Initiative, an initiative representing the most practical way to localize the SDGs.

⁵⁹ UN (2017). Complementarities between the ASEAN Community Vision 2025 and the United Nations 2030 Agenda for Sustainable Development: A Framework for Action. Available at https://asean.org/storage/2017/11/FINAL_Complementarities-Report-no-graphic-on-cover.pdf

⁶⁰ Source: HPLF/VNR



• Setting up coordination mechanisms

Indonesia established a National SDGs Coordination Team that is supported by the SDGs Secretariat. The National Coordinating Team ensures both horizontal coordination at the national level (between ministries/agencies as well as between the government and non-state actors such as civil society and the private sector), and vertical coordination (between governments at the national and local levels). The National Coordinating Team also ensures all stakeholders involvement so that the principle of no one left behind is fully implemented. The implementation of the "no one left behind" principle is also reflected in data disaggregation for the Indonesian SDGs (See Case study 2, Policy coherence to SDG implementation at the local level, Indonesia, for more details).

The SDG coordination mechanisms are also helpful for facilitating stakeholder engagement. In Singapore, the Inter-Ministry Committee on SDGs, co-chaired by the Ministry of Foreign Affairs and the Ministry of the Environment and Water Resources, consulted all relevant government agencies and stakeholders, including businesses, youth organizations and civil society, in order to obtain an accurate and holistic picture of Singapore's progress on sustainable development (HPLF 2018 reporting).

Other ASEAN countries have also taken steps to establish coordination mechanisms at the national and local level to bring together and coordinate the efforts of different actors. In addition, the private sector is also engaged through these coordination mechanisms, enabling them to engage in policy processes and support implementation.

Box

1

INTEGRATION OF THE SDGs INTO THE PLANNING FRAMEWORK IN MYANMAR

Achieving the SDGs is a key priority for the Republic of the Union of Myanmar. At the 71st United Nations General Assembly, the State Counsellor stated that Myanmar's 2016 national economic and development policy is designed to meet many of the SDGs, including strengthening infrastructure, agricultural productivity, smalland medium-sized enterprise development, and, in particular, poverty alleviation.61 In 2018, the Government of Myanmar adopted the Myanmar Sustainable Development Plan (2018-2030), which aims to connect and align the country's numerous policies and institutions for the purpose of generating implementable solutions to achieve "genuine, inclusive and transformational economic growth".

In Myanmar, coordinating work related to the 2030 Agenda and the SDGs is being led by the Ministry of Planning and Finance (MoPF), which also serves as the secretary of both the President-led Planning Commission and Finance Commission and the State Counsellorled Development Assistance Coordination Unit. With support from various UN agencies, MoPF has coordinated efforts to raise awareness on the SDGs among different Ministries at both national and subnational levels. Currently, the Union Civil Service Board provides SDG trainings as part of their regular training curricular for civil servants. The Ministry of Education has advanced on measuring SDG data on the education goal. The Ministry of Social Welfare, Relief and Resettlement and the Ministry of Planning and Finance are jointly leading a cross-sectoral working group on SDGs for Children. On measuring SDG indicators, the Central Statistics Organization of the MoPF has published the 1) Readiness Report of

Myanmar's Official Statistics for the Sustainable Development Goals; and 2) Measuring Myanmar's Starting Point for the Sustainable Development Goals: SDG Baseline Indicator Report. Myanmar Government's commitment towards the SDGs is also shown in the Operating Guidelines for Sector Coordination Groups and the Development Assistance Policy. At the subnational level, government officials of the State and Region Governments have become aware of the SDGs. Among those, Mon State Government, Bago Region Government, and Rakhine State Government have been making steady progress in integrating the SDGs as part of their local planning processes, through UNDP's technical assistance. For example, 14 pilot townships in these States and Region have been adopting key enablers of the SDGs such as evidence-based planning, inclusive and participatory planning and policy coherence, among others. In particular, four Township Administrations in each of Mon State and Bago Region are currently preparing to conduct a package of surveys including statistical and perception surveys, in order to diagnose the status of local development, local governance and how investments in different sectors promote inclusive and sustainable development. This initiative is supported by UNDP Myanmar and the UNDP Bangkok Regional Hub, and will inform further planning processes of the target Townships and the State and Region Governments.



TRANSITIONING FROM MDGS TO SDGS: EXPERIENCE FROM THE PHILIPPINES' FACES PROJECT

The Philippines Development Plan (PDP) 2017-2022 is not only anchored on the national long-term vision, or AmBisyon Natin 2040, and on the Duterte Administration's 0-10-point Socioeconomic Agenda, it is also informed by the Sustainable Development Goals. In the PDP, 63 of the global SDG indicators are reflected. Given that the Philippines has a decentralized form of government, the Department of the Interior and Local Government (DILG) is responsible for localizing the envisioned results of the PDP 2017-2022, including integrating the selected SDG indicators of the PDP into provincial plans and budgets. A platform on SDG localization was established in 2015 that brought together national government agencies, such as the DILG, Philippine Statistical Authority, National Economic and Development Authority, Commission on Human Rights, League of Provinces, CSOs and academic institutions, to design an SDG localization approach for the Philippines.

DILG has extensive experience in localizing global and national development goals into local plans. The experiences from MDGs has helped DILG to support localization of SDGs in over 34 cities since 2015.

During the MDG era, DILG led the localization of MDGs and prescribed a framework for local governments focusing on the entire policy and implementation cycle – policy support, planning and budgeting, and monitoring and reporting. It also promoted innovations in local programming processes to achieve MDG targets. In collaboration with the Local Government Academy (LGA), the League of Cities of the Philippines, and with technical support from UNDP and UN Habitat, launched and implemented the MDG Family-based Actions for Children and their Environs in

the Slums (MDG-FACES). Initially implemented in 15 cities in 2008, it expanded to 127 cities by 2015.

MDG-FACES focused its interventions on children in urban poor communities in cities. In 2008, one in every three slum dwellers was a child. More than half of the Philippine population lived in urban areas, of which 30 percent lived in slums. MDG-FACES sought to address multiple deprivations faced by children in the slums. The programme focused on the lives of 20 girls and 20 boys from urban poor households in slums, and used the data collected to design targeted programmes to address multiple depravations faced by children. Women played a central role in implementation and monitoring of the MDG-FACES project, and helped to develop quick response actions and solutions to address the needs of the children.

Building on the success of the MDG-FACES projects, 34 cities have now transitioned to the SDG-FACES Programme. The programme follows the same process as the MDG-FACES programmes, but has an expanded set of goals, targets and indicators. Following awarenessraising of local communities on the SDGs, each city engaged 20 girls and 20 boys from the 40 poorest households and addresses the different deprivations (i.e. no access to education, water and sanitation, and food) that they are currently experiencing to introduce governance reforms at the local level. The lives of the children and their respective households are tracked and monitored until the year 2030 to check if reforms are successfully implemented and have benefited the households. Mothers and thirdparty monitors, called integrity circles, monitor progress.

Box 2

TRANSITIONING FROM MDGS TO SDGs... (CONTINUED)

The FACES approach utilizes several tools to implement the attainment of goals and initiate reforms. These tools are:

- SDG Baseline: Building on existing poverty profiles of local governments, a baseline is put together of the priority SDGs of the city. Some cities utilized their existing Community Based Monitoring System (CBMS) Data and some utilized administrative reports on health, education and WASH, or a combination of both.
- Family and Child Selection Criteria: Cities formulated their respective criteria. The criteria include parameters of families and children who are left behind, such as:
 - Families who are not recipients of any government programme such as the 4Ps or NGO-CSO programmes such as child sponsorship of World Vision, and similar programmes.
 - Families with children with disabilities.
 - Children who suffer from multiple deprivations
 e.g. undernourished, not in school and sickly.
- 3. Family Survey Tool: Based on the selection criteria, the city government and community partners conducted a survey of prospective families who are qualified to be part of SDG-FACES. The results of the survey were used to choose the 40 families.
- 4. SDG Family Covenant: Qualified families are encouraged to commit to help their respective local governments attain the SDGs by way of a covenant. The family choses which SDG they are committing to

help achieve at the household level to improve the lives and the future of their children (for instance, related to education or health).

- 5. **SDG Child Report Card:** Each of the 40 children enrolled in the programme are monitored based on the priority SDGs selected by the families. Upon enrollment of the child in the programme, a baseline is established on the condition of the child. Thereafter, the child is monitored on a monthly basis to track progress related to their health, education, environment and the other indicators related to the SDGs.
- Quick Response Tool: The quick response tool is a guide for parents in accessing necessary services that the family will need from the city government.
- 7. **Guide to Implementing SDG Demonstration Projects:** This guide teaches the 40 families on how to implement projects in their respective communities that will help attain the SDGs.

UNDP supported the implementation of activities to transition the cities from MDGs to the SDGs and supported redesigning the above tools. Currently, UNDP together with the Science City of Munoz is designing and developing a digital version of the SDG Child Report Card that will allow electronic monitoring of children's progress. UNDP is also supporting Local Government Units to digitize frontline and basic services that will positively impact children's lives such as nutrition, health care and education. For SDG-FACES, transforming the way cities deliver services into efficiently managed digital services is an accelerator that will bring services to the most marginalized children.



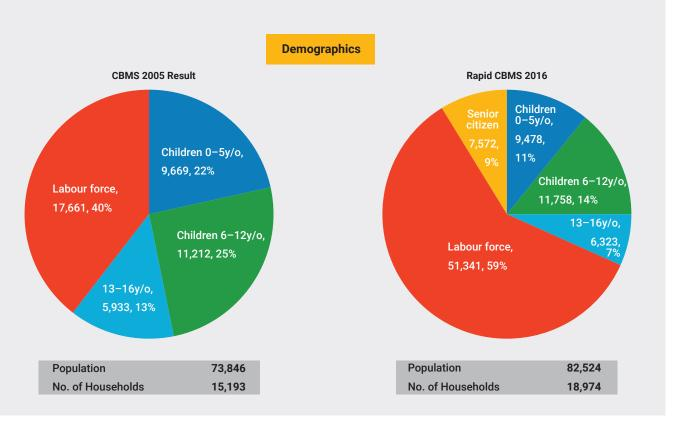
PROGRAMME RESULTS

Within a year of implementation, the city governments were able to:

- 1. Update the City Poverty Baseline, and align the City Poverty Monitoring System with the 17 SDGs.
- 2. Raise awareness of the 2030 Agenda and the 17 SDGs through city-wide consultations.
- 3. Policies on localizing the SDGs at the city level have been formulated and are in force. These are:
 - The formation of a city-level technical working group for SDG-FACES
 - The passage of an annual sustainability plan and budget for the SDGs.

- 4. City-level targets on the SDGs have been established, along with household level targets.
- 5. Alignment of SDG targets with city plans and budgets.
- 6. A city council resolution adopting the SDG targets.
- 7. Institutional development and capacity building of women and men and communities, Barangay Councils, the City Planning Development Office, and the City Municipal Social Development and Welfare Office.

AN EXAMPLE OF A BASELINE FOR SDG-FACES



RECOMMENDATIONS

Creating an enabling policy and institutional environment for the SDGs is complex. It includes supporting governance systems for SDGs (i.e. national policies and coordination mechanisms) and the governance of SDGs (i.e. specific policies and measures to achieve a specific target). Towards this end, countries can:

- Raise awareness of SDGs at all levels of government.
- Adopt laws or legal provisions that will set the overall framework for aligning the SDGs with national and local plans and strategies, and for establishing coordination mechanisms at all levels.
- Address issues affecting government effectiveness in the region to ensure that gaps in developing and implementing policies are addressed, clarify institutional mandates and improve their functional capacities, and improve public sector capacities to implement SDG strategies and plans.
- Strengthen decentralization to ensure a stronger enabling environment for SDG policy setting and implementation at the local level.
- Improve public institutions' and local governments' ability to collect, collate, analyse and use data for evidence-based planning.

CASE STUDIES

The two case studies presented in the section show the steps that countries have taken to ensure national and local ownership of the process to integrate SDGs into the planning process, and the coordination mechanisms established to support implementation and monitoring of SDG strategies and plans.

The China case study highlights the support provided by UNDP to local governments to raise their awareness and strengthen their capacity to develop SDG-related projects and initiatives. It highlights the national government's SDG innovation pilot zones that allows municipal governments to develop innovative programmes, through collaboration with and participation of local citizens and others, to address sustainable development challenges. The Indonesia case study also highlights how the national government took measures to ensure overall policy coherence, and how that has facilitated localization of the SDGs. It also looks at institutional arrangements and coordination mechanisms for involving a wide range of stakeholders to achieve the objectives of the sustainable development agenda.



CASE STUDY 1

STRENGTHENING LOCAL CAPACITIES FOR IMPLEMENTING THE SDG INNOVATION PILOT ZONE INITIATIVE, PEOPLE'S REPUBLIC OF CHINA

China played an important role in shaping the 2030 Agenda. China's position paper on the SDGs (2013) illustrated the prominence that the country places on eradicating poverty for achieving sustainable development. China was also one of the first countries to act to translate the global goals into national development plans and local development plans. The Chinese President Xi Jinping set the policy agenda by requesting that the 2030 Agenda for Sustainable Development be included in China's 13th Five Year Plan (FYP). He also proposed formulating country-specific plans to implement the 2030 Agenda. Chapter 53 of China's 13th FYP (2016-2020) reflects this policy decision, and states that the country will actively implement the 2030 Agenda for Sustainable Development, and achieve the SDG targets.

However, to achieve the 13th FYP and the SDGs in China, local-level initiatives are vital, as results from local initiatives will cumulatively inform national results and the country's contributions to the achievement of SDGs globally.

The challenges related to SDG localization in China are numerous. These include:

Limited awareness of the 2030 Agenda and the SDGs: Local governments in China are not fully aware of the 2030 Agenda; how the 13th FYP aligns with the SDGs, and the means to achieve the SDGs. This lack of awareness is coupled with a limited capacity to achieve the SDGs. Furthermore, there are many overlapping issues and trade-offs that need to be considered in solving the country's development challenges, and in achieving economic, social and environmental sustainability.

Limited understanding of local development challenges: China is a vast country with diverse local conditions. Each of its over 2,000 counties faces unique development challenges, whether due to

- Awareness-raising and capacity development support for SDG-related project design and Implementation contributed to wider adoption of the SDGs by local governments
- This support from UNDP also helped selected local governments to implement the SDG innovative pilot zone initiative, a comprehensive SDG localization strategy
- Several SDG-related policies were issued by the Government of China, creating a strong policy foundation for local cities and governments; coordination mechanisms were also established to facilitate innovative programming for the SDGs

geographic location, specific economic conditions, natural resources, or cultural and social conditions. The development bottlenecks of each county differ and require careful analysis for nuanced understanding of the challenges. Any county-level solution to address the bottlenecks must be customized and its implementation tailored to local conditions. These solutions should also be aligned with the SDGs, to ensure congruency between the SDGs and the 13th FYP.

Need for more experimentation and piloting:

Pilot programmes are useful to test an idea or solution. Lessons from the pilot can inform scaling up of initiatives, and help to avoid expensive mistakes. In China, there is lack of effective pilot programmes showing how cities can localize the SDGs and achieve sustainable development. The effectiveness of these pilot programmes must be demonstrable and replicable, so that other peer cities and counties in China can learn from them and begin to localize the SDGs themselves.

Mechanisms for peer-to-peer learning: There is a lack of peer learning in China (and globally) around localizing the SDGs. Although the SDGs are global goals, their realization will take place locally and be driven locally – from contextualizing the goals to prioritizing to implementation. Peer learning is a good way to inspire local cities and counties, through the example of frontrunners, to begin removing barriers to sustainable development and pursue innovative policies and operational measures. Programmes to encourage such experience sharing are much needed.

Lack of technology and financial support for SDG localization: All the SDGs are conceptually and practically interconnected, reflecting the complexity and interdependent nature of development issues. Thus, development solutions must also be integrated so that their results are sustainable. Technology and financial support are key factors for ensuring the feasibility and impact of development solutions and for promoting the localization of the SDGs. However, at present, there is a lack of a mechanism for identifying applicable, affordable and accessible technology and financial resources for local SDG implementation.

In response to the above challenges, and to promote local innovation for achieving the SDGs, the China's State Council issued its "Development Plan of China's Innovation Demonstration Zones for the Implementation of the 2030 Agenda for Sustainable Development" in December 2016. It delegated the Ministry of Science and Technology (MOST) to lead the SDG Innovation Pilot Zone Initiative. an initiative representing the most practical SDG localization strategy thus far. To achieve this, an interministerial meeting was established and coordinated by MOST, with active participation from the National Development and Reform Committee (NDRC), Ministry of Foreign Affairs (MOFA), Ministry of Environmental Protection (MEP), and other ministries. The Initiative stresses the need to utilize innovative thinking, problem orientation, diversified participation and the process of opening-up and sharing (making information accessible to the public) as principles to build SDG pilot zones within the national agenda for the 2030 Agenda for Sustainable Development. It also focuses on producing replicable and promotable examples that may inspire other

regions in China to pursue sustainable development and provide other countries with an example of how to implement the 2030 Agenda.

Many cities welcomed this new initiative, and saw the SDG pilot zones as an opportunity to upgrade their local development efforts; 16 cities applied or started the application process to be SDG pilot zones.

- 1. On 23 March 2018 the State Council announced the first batch of approved SDG pilot zones:
- 2. Guilin city focusing on the sustainable use of landscape and tourism resources
- Shenzhen city focusing on sustainable development and good mega-city governance
- 4. Taiyuan city focusing on the sustainable transformation of resource-based cities.

All the pilot zones must include key features for achieving the SDGs. These include: developing innovative policies and implementation mechanisms, experimenting with creating better opportunities for public participation, and most importantly, aiming for more seamless vertical coordination among the central government and provincial and city governments, and horizontal coordination among different departments at both the central and local levels.

MEASURES TO SUPPORT GOVERNMENT'S EFFORTS TO LOCALIZE THE SDGs

UNDP China is supportive of the government's efforts to localize the SDGs. UNDP considers addressing some of the core challenges mentioned above, such as lack of awareness of the SDGs, limited capacity to identify and address development bottlenecks, and lack of technological and financial support, as major hurdles for meeting sustainable development objectives. Therefore, through its SDG Localization Initiative (2016), UNDP China offered support to local governments to increase their awareness of the SDGs and how it is relevant to and aligns with the 13th FYP, as well as to support local governments to strengthen their partnerships with both the public and private sector for sustainable development at the local level.



As part of the SDG Localization Initiative, UNDP China developed several small practical programmes to contribute to both the SDG Innovation Pilot Zone initiative and the wider adoption of the SDGs by local governments that are currently not part of the pilot initiative. In addition, the SDG Localization Initiative is also critical to realizing the "Five Development Concepts", namely, Innovation, Coordination, Greening, Openness and Sharing indicated in the 13th FYP. UNDP will continue to play a central role in promoting social and economic sustainable development.

OVERVIEW OF UNDP CHINA'S SDG LOCALIZATION STRATEGY IN CHINA

The programmes supported under the SDG Localization Initiative include:

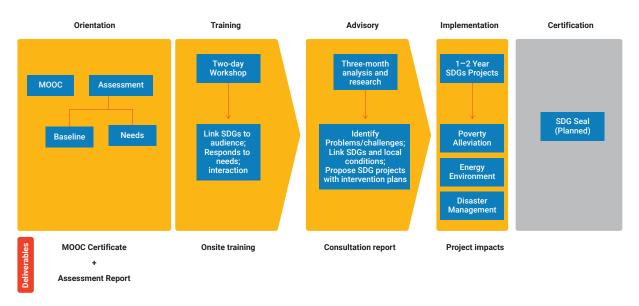
- SDG advocacy and awareness-raising (SDG localization trainings/workshops)
- SDG advisory services (diagnostics)
- SDG-focused project design and implementation
- SDG localization international exchange

Orientation through SDG MOOC: To promote public awareness and understanding of the SDGs, UNDP launched knowledge products to educate the public, as well as stakeholders from both the public and private sectors, about the SDGs. This promotion of the SDGs laid a strong foundation for future SDG localization work. UNDP, in partnership and support from NetEase, developed the massive, open, online course (MOOC) on the SDGs.

The SDG MOOC course consists of 19 modules, focusing on all 17 SDGs. It highlights how each goal is applicable within the Chinese context, and the current state of achievement of each goal in China. It presents opportunities and challenges for SDG implementation in China and provides recommendations. Participants taking the course get a UNDP-issued certificate at the end of the MOOC course, after successfully passing the tests at the end of the module on each of the SDGs.

When governments and educational institutes prove that 100 of their staff have taken and passed the MOOC, a special certificate from UNDP is issued congratulating the institution as a "promoter of the UNDP SDG MOOC". So far, the course has received over 110,000 views, awarded certificates to 500 participants, and offered tests to more than 9,100 people.

Figure 12. The SDGs Model



SDG trainings: Trainings were provided to help local government officials better understand the link between the SDGs and China's 13th FYP at both the national and local levels. This was to ensure that economic, social and environmental sustainable development was worked towards more effectively, international professional expertise and support networks were accessible, the quality of local development was improved, and the sharing of local experience and operational models among cities in China (and worldwide) was encouraged and facilitated. These two-day trainings were to inform officials of relevant international professional experience and equip them with global support networks for localizing the SDGs.

As of June 2018, the initiative provided 16 one-to-one expert consultations to 340 senior government officials. SDG trainings covered 41 counties, delivered to 1,337 governmental officials. Systematic and regular trainings will be carried out in 37 counties of 3 provinces, which are the first batch of SDG Innovative Pilot Zones.

The SDG training process includes four stages:

- Pre-assessment (needs and baseline assessment)
- Training content design
- Onsite training
- Conclusion report

The training topics are designed and prepared based on information collected during the pre-assessment stage and from local conditions. Experts conduct trainings on a range of topics and seek to interact with the audience.

SDG advisory services: UNDP's advisory services include an in-depth interpretation of the SDGs; draft SDG plans according to local conditions; identification of bottlenecks to sustainable development and the proposal of solutions; support for industry innovation with multi-stakeholder participation; introduction of new development concepts and assistance with

implementing them locally; sharing experience in innovating for sustainable development globally; and a full and accurate evaluation of SDG implementation results.

SDG-themed project design and implementation:

UNDP attaches high importance to SDG localization work and does so through one to two year projects pertaining to the SDGs. UNDP encourages both the public and private sectors to be actively involved in local SDG implementation, including through collection of baseline data; evaluation of local needs and priorities; understanding the goals, indicators and logics of the SDGs; designing SDG-focused projects, and formulating implementation plans accordingly. UNDP also conducts process evaluations and produces results reports of assessment on new implementation plans. In Yunnan province, UNDP worked with Mary Kay (private sector partner) on the SDG Village Project. The aim of the project was to build the capacity of the poor, particularly women of the Yi minority in Waipula Village, Yijiu Township, Yongren County, and within the local government to implement the SDGs in Yunnan Province. The project gives skill training and knowledge on business management, which enabled them to begin capturing development opportunities and reducing poverty by way of sustainable tourism⁶² under the SDGs' framework.

SDG Seal: The longer-term aspiration is for UNDP to develop a SDG Seal to recognize the institutions that have made significant achievements in implementing the SDGs. The idea is to use a set of assessment indicators to evaluate an institution's level – gold, silver and bronze – of achievement and contribution to the SDGs. In this scenario UNDP will grant them a Seal commensurate with their results. At the time of this case study, this initiative has not been implemented, and remains at the conceptual level

The SDG Innovation Pilot Zone Initiative: The SDG Innovation Pilot Zone Initiative, launched by the State Council, represents the most practical SDG localization strategy for implementing the 2030 Agenda for Sustainable Development in China to date. Local cities are building SDG pilot zones and

⁶² Sustainable tourism is a national strategy to revive rural China. It was proposed by UNDP's external development consultant, and accepted by the local government and villagers.



formulating sustainable development plans to 2030, under the coordination of MOST and with the support of the Expert Committee for the Initiative. UNDP is the first and only international organization to have established an official cooperation relationship with MOST on this initiative; an MOU was signed on 24 August 2017, outlining each party's responsibilities. UNDP China also has been taking this opportunity to scale up its SDG localization work.

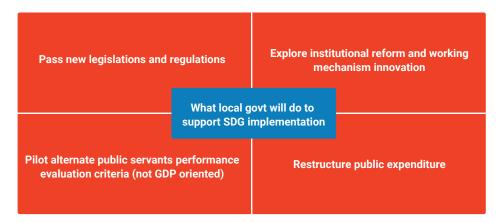
THE PROCESS AND STAKEHOLDERS

To obtain approval and recognition from the State Council, local governments need to go through the following steps:

- Commit their city to sustainable development and to localizing the SDGs therein.
- Obtain the provincial government's official endorsement of their city as a candidate for an SDG pilot zone.
- Horizontally integrate by establishing a crossdepartmental leading group dedicated to overseeing the prospective SDG pilot zone's development. The group should be led by the highest ranking local official or the deputy.
- Prepare two documents to be reviewed by the Expert Committee of the SDGs Innovation Pilot Zone Initiative, namely, the city's Overall Sustainable Development Planning to 2030 and the Specific Actions Plan on the SDGs Innovation Pilot Zone. Local development bottlenecks shall be identified and each city will choose a theme to focus on, as the basis for formulating solutions, as well as an indicator system which aligns with the SDGs with the support of UNDP. Policy innovation is mandatory and local cities must issue new policies or change old policies to help remove all development bottlenecks. Social participation and private sector participation are welcome and encouraged.

- The Expert Committee of the SDG Innovation Pilot Zone Initiative shall review the two documents and provide consultation about how to improve them. There is no time limit for this review process; the application will thus not move forward until the Expert Committee is satisfied with the quality of the documents. Cities shall also work with different departments to negotiate how to identify development bottlenecks, how to identify appropriate indicators, the kind of targets to be achieved in the long- and short-term, and the kind of action plans and projects to be designed, implemented and included in the two documents. Throughout this process, local government officials and public servants are to learn more about the SDGs, given that they will be working on how to build an SDG pilot zone in their city.
- Share the finalized documents with the public and ask for their opinion and feedback, and revise and improve them accordingly.
- The high-level group of experts will review and decide whether the city's application will move forward or not; all decisions are to be made after the Expert Committee provides its advice on how to improve the two submission documents.
- The interministerial meeting at the central government level will review if the city's application is to move forward or not, after the high-level group of expert's review.
- The State Council will review and decide whether to approve local cities' applications or not, and grant the development of an SDG pilot zone to approved cities.
- Approved cities are to launch their SDG pilot zones and begin implementing their planning and action plan documents.
- Monitoring, evaluating, the creation of progress reports, and knowledge and experience sharing will be conducted during implementation.

Figure 13. Measures for SDG localization



LEAVE NO ONE BEHIND

Due to time and budget constraints, the case study is unable to conduct a full analysis of leaving no one behind. However, the following can be said on the issue:

- Public opinion consultation and participation, as well as social participation are in the official process for the development of SDG pilot zones.
- The indicators in the overall planning document cover numerous areas, including social protection and health and medical coverage. All such indicators were reviewed with the "leave no one behind" lens, and were aligned with SDG indicators.
- Each SDG pilot zone will identify different development challenges and bottlenecks to determine their respective zone theme. Important to note is that whatever theme is chosen, the zone must do better than the national average level in that area. China has committed to ending absolute poverty by 2020, 10 years ahead of the SDGs. This means that all levels of government, SDG pilot zone or not, will need to work together to achieve this goal. For a city like Shenzhen, which has already achieved this target, they have upgraded their goals to use science and technological innovation to help other vulnerable groups.

INDICATORS AND TARGETS

SDG pilot zone cities will work horizontally across city government departments to determine the list of indicators for monitoring the progress of their zones and the targets for each year of operation, based on consultation with and support from the Expert Committee. UNDP will also help them link their indicators to the goals and targets of the SDGs at the beginning. With more capacity-building and champions on the ground, local cities will eventually be able to link their development indicators with the SDG indicators.

FUNDING MECHANISM

During the process of applying to be an SDG pilot zone, local cities shall invest the required seed funding themselves. In the Specific Action Plan for each city, there will be a list of projects for implementation, the funding mechanism for which will be diverse, including inflows from government funding, private sector funding, and blended financing from both the public and private sectors.

KEY DRIVING FORCES

 Strong commitment to the SDGs at the highest level. China's leaders have expressed a strong commitment to SDG implementation. This is one of the key driving forces because of China's governmental structure.



- Robust SDG policies. As mentioned before, China has issued many SDG-related policies, providing a strong policy foundation for national mandates and influencing local cities.
- The internal need to transform China's development path and find new development models.
- The opportunity to launch policy innovations and consolidate resources to upgrade local development.

SUSTAINABILITY

At the national level, the State Council has issued the official document, determined the implementing ministry, confirmed the involved departments and participating organizations, and established the interministerial meeting to provide support to the SDG pilot zones.

At the local level, three SDG pilot zones have been approved and will pass designated legislation to confirm the city's Overall Sustainable Development Planning to 2030. This will help ensure continuity despite any changes of government officials. Local governments have also established cross-departmental leading groups filled by topranking officials, to enhance the coordination and implementation of the SDG pilot zones. Local cities are also establishing SDG-related institutions to conduct further implementation work.

RESULTS ACHIEVED

The major achievements are:

1. Official cooperation agreement: After the SDG Innovation Pilot Zone Initiative was officially released by the State Council, UNDP became the first and so far only international organization to successfully sign a Letter of Intent with MOST, thereby establishing an official cooperative relationship. This provides the legal foundation for UNDP to play a central role in the implementation of the SDGs in China.

- 2. Official recognition of UNDP's role in local governments' planning documents: The document, Overall Sustainable Development Planning to 2030, identified the first batch of approved SDG pilot zone cities. Working with UNDP has been officially included in the planning document, which recognizes UNDP's contribution as well as the impact of a professional development organization (this document is the master plan or blueprint of how local cities are to transform their development paths and build SDG pilot zones in view of 2030. As the professional development organization, UNDP's role is officially recognized in the planning document). It also provides the legal foundation for UNDP to conduct further cooperation with these cities on relevant projects.
- **3. Expert Committee to the SDG Innovation Pilot Zone Initiative:** UNDP is the only international organization sitting on the Expert Committee to the SDG Innovation Pilot Zone Initiative. It has been advising central and local governments on how to build SDG pilot zones as well as formulating and implementing national policies. Through this platform, UNDP has been able to demonstrate its strength as a professional development organization and SDG expert, and has received positive feedback and cultivated a good reputation among public and private sector partners. SDG bonds, an innovative financing tool, will help national and local governments to finance resources for achieving the SDGs.

4. Follow-up actions and project-level cooperation:

UNDP is formulating an umbrella project on SDG localization programming with MOST, using the first three approved SDG pilot zones as a testing field for ideas on how to localize the SDGs and prepare for scaling-up nationwide. This scaling-up will be achieved as more cities begin building SDG pilot zones and learn from peer experience.

NEXT STEPS

SDG localization will be scaled up through the SDG Innovation Pilot Zone Initiative. This initiative aims to explore and pilot future development models for Chinese cities experiencing similar development conditions, challenges and opportunities. It also seeks to replicate these models across peer cities interested in scaling up SDG localization work.

UNDP has access to nationwide decision-making and overall development plan setting and implementation through this initiative, which will help scale up SDG localization work.

On the project level, UNDP has been working with MOST, China's Administrative Center for Agenda 21 (ACCA21), and the Chinese Society for Sustainable Development (CSSD) on the Piloting Local SDGs Implementation Umbrella Initiative. The project document has been prepared and will be signed soon. Guilin city and Shenzhen city will join this umbrella project first, with more cities when they are ready. This project will also scale up SDG localization work.

LESSONS LEARNED

- Process vs outcomes: Showing concrete results in the short-term is a challenge. For example, UNDP being recognized as the organization supporting the SDGs in the State Council's SDG Innovation Pilot Zone Initiative's Overall Planning Document to 2030 is a significant achievement. However, there is no suitable mechanism for its recognition.
- **Expertise:** It is important to build up UNDP's internal expertise on the SDGs, increase the credibility of UNDP among external public and private sector partners, and maintain its advantages and competitiveness. Feedback from various partners show that it is possible for them to accept UNDP's value as the professional development organization and subject matter expert, instead of the donor. However, to continue and enhance this role, investments should be made to gain more experience, build internal expertise, and collect success stories to be used as evidence and models for convincing potential partners about the importance of SDG localization. There are still bottlenecks to achieving this, however, which require internal innovation to create an enabling environment. UNDP's current business model does not efficiently support this transition in role, a role that may require the management of a county's incoming and outgoing funds through UNDP. However, even if UNDP is the service provider and wins recognition through its expertise and

- professionalism, innovation is still needed. UNDP will be more efficient if bottlenecks relating to legal instrument flexibility, country office and employee empowerment, performance and impact evaluation standards, long-term internal expertise development plans, and management innovation for the provision of services are solved.
- Adaption to country-specific conditions is important for soliciting endorsements, funding, and cooperation. Each country faces unique development challenges, making it imperative to have an in-depth understanding of such challenges first, before formulating solutions and SDG implementation plans. Linking SDG implementation with a country's development priorities and transformation goals is a good entry point. In China's case, the central government, as well as local provincial and city governments, have five-year plans (FYPs), which set their respective socio-economic development priorities. Many of the issues addressed in the current FYPs are aligned substantially with the SDGs. UNDP China incorporated the convergence points of the SDGs and FYPs into its SDG training packages and received positive feedback. The SDG Innovation Pilot Zone Initiative is China's strategic endeavour to explore a practical model of development transformation, a model that has central and local government and policy support. UNDP took this opportunity to get involved in the process and advance SDG implementation work. The next steps are to use this channel to scale up SDG localization work nationwide and globally.
- UNDP's role of linking local development work with the objectives of the SDGs has been receiving increasing recognition, but still needs enhancing in-house expertise to generate a larger impact. Approved SDG pilot zone cities, and other cities like Pingwu, could be of strategic value for demonstrating how localizing the SDGs supports local development. UNDP should focus on positioning itself as the professional development organization and use public relations as a tool for enhancing its public brand image.



CASE STUDY 2

FROM POLICY COHERENCE TO SDG IMPLEMENTATION AT THE LOCAL LEVEL IN INDONESIA

Indonesia is a large archipelagic nation, whose administration is divided into 34 provinces, 416 districts, and 98 municipalities. Since the year 2001, the nation functions under a policy of regional autonomy, aimed at promoting better delivery of government services and raising the level of local government accountability. With Governors, District Heads and Mayors elected in regional elections, regional administrations are expected to deliver on their development agenda and promises. It is in this context that the localization of SDGs has entered the development arena in Indonesia.

LESSONS FROM THE MILLENNIUM DEVELOPMENT GOALS

Implementation of the MDGs has taught Indonesia several lessons. In 2015, out of the 8 MDG goals, 18 targets and 67 indicators, Indonesia showed achievements with respect to 49 indicators, while 18 indicators remained unattained. Accomplishments were recorded with respect to, among others, the proportion of population with income less than one dollar a day, reproductive health, the incidence of malaria and tuberculosis, and primary education and gender equality in all three levels of education.

The government's evaluation of the MDG experience identified a number of shortcomings. Firstly, there are disparities among the many autonomous regions in the country, and among the different socioeconomic groups. Secondly, the state's resources are limited, and the previously top-down approach to fulfilling the MDG targets was not effective. Thirdly, communications and advocacy had many shortcomings.

- Based on the lessons from MDGs, the government of Indonesia adopted measures to ensure policy and implementation coherence from national to local level.
- The Presidential Decree (No. 59, 2017) provided the legal basis for mainstreaming SDGs into national and local planning processes.
- SDG coordination teams were established at the national and subnational level. at the national level, the coordination team is guided by a steering committee headed by the President. the coordination team is supported by an implementation team and four working groups.

Furthermore, Indonesia had to face the reality that incoherent public policies – both vertical and horizontal – had hindered the full alignment of MDGs with its mid-term development planning process and implementation. As a result, it encountered difficulty in harvesting systematic and consistent data to regularly report progress.

MEETING THE SDG CHALLENGE

As a large country, spread out across three time zones, implementing the 17 goals of the SDGs brings with it a major challenge. At the national level, the goals intersect with the mandate of nearly all of its over 30 ministries and agencies. Yet, most development programmes are implemented at the ground level by 416 autonomous districts and 98 municipalities. Each district or municipality has diverse natural and social characteristics, which defines each of their development potential as well as their needs. The provincial governments have a role in coordinating the efforts of the district and municipal governments, and handing down the



Figure 14. Development context in Indonesia

policies of the national government. This makes for a complex web of development goals, actors and actions across the nation. Learning from the MDG experience, the national government understood that ensuring implementation of the SDGs in this complex web requires a coherent set of policies and directives on the one hand, and, on the other hand, sensitivity to the diverse aspirations, potential and needs of the regions across the country.

POLICY COHERENCE

When the international community adopted the 2030 Agenda for Sustainable Development and agreed to 17 Sustainable Development Goals in September 2015, President Ir. H. Joko Widodo had been in office for almost one year. His vision for development aspirations, called *Nawa Cita*, had been translated into the 2015–2019 national mid-term development plans. When Indonesia stated its commitment to the 2030 Agenda, this meant it was necessary to align the SDGs with the national mid-term development plans

The National Development Planning Agency, tasked with leading the coordination of SDG implementation in the country, undertook a four-month effort to painstakingly assess which of the 17 SDG goals and targets were already covered in the 2015–2019 midterm development plans, and what indicators were already aligned. They found that among the 169 SDG global targets, 94 targets are aligned with the national development plans. The mapping of indicators further concluded that Indonesia will use 319 national indicators to monitor SDG progress. Of the 319, 85 indicators are directly aligned to SDG global indicators, 165 indicators will serve as proxies, and 69 indicators are used in addition to the global indicators.

The task to mainstream SDGs into the national development and governance structure meant that a coherent set of policies needed to be issued, and that the use of existing development tools needed to be well-defined. The first policy issued, that laid the legal basis for SDG mainstreaming was a Presidential Decree (No. 59, 2017) signed in July 2017. This decree requires the integration of the SDGs into the national mid-term development plan, and mandates the preparation of an SDG roadmap and action plans. The Decree also establishes an SDG Coordination Team at the national and subnational levels, as well as the SDG Secretariat to support the National SDG



Coordination Team on a daily basis. As an attachment, the Presidential Decree presents a matrix that clearly juxtaposes the SDG goals and targets in the 2015–2019 mid-term development plan. The Presidential Decree also sets clear deadlines for the national SDG roadmap (2017–2030) and the national and subnational SDG action plan (2017–2019).

The Presidential Decree was followed by several crucial regulations. The National Planning Minister communicated with the Ministry of Home Affairs regarding mainstreaming the SDGs into the subnational development plans. This led to the issuance of a regulation by the Ministry of Home Affairs (No. 7, 2018) which requires subnational governments to use the existing tool of Strategic Environmental Assessments to integrate sustainable development into the local development plans. The findings of the Strategic Environmental Assessment would inform both the local development plans as well as the local SDG action plans. This policy provides a clear direction for provincial, district and municipal governments and ensures coherence with the mechanisms laid out in the Presidential Decree.

The Government also issued a set of technical guidelines, such as guidelines to prepare SDG action plans, technical guidelines for each SDG pillar, and a summary of metadata indicators to be used for each of the targets. The set of guidelines were developed with participation of all stakeholders, and is intended to serve all stakeholders in planning and monitoring their activities.

Policy coherence is maintained at the subnational level. Guided by the national policies, several provincial governments have taken the lead in efforts to integrate the SDGs into their respective development plans. The province of Riau is such an example (see Box 3), followed by the provinces of Gorontalo and Lampung. These subnational governments have issued Governor's decrees or District Head decrees that put in place the legal basis for activities in their regions. Such vertical coherence, crossing all levels of government, is crucial for building SDG success.

CLEAR INSTITUTIONAL ARRANGEMENTS

The institutional arrangements towards SDG implementation is further elaborated in a National Planning Ministerial Regulation (No. 7, 2018) and a National Planning Ministerial Decision⁶³ (dated 30 April 2018). The former describes the mechanisms for coordination, planning, monitoring, evaluation and reporting of SDG implementation, while the later appoints members of the SDG teams and working groups.

The National SDG Coordination Team is guided by a Steering Committee chaired by the President himself. The National Planning Minister/Head of the National Development Planning Agency is appointed as the Implementation Coordinator, which among other strategic duties, provides guidance and coordinates an Implementation Team. The Implementation Team is headed by a senior official in the National Development Planning Agency. An expert panel provides expert advice, and four Working Groups were established for each of the four SDG-Indonesia pillars: Social, Economic, Environment and Justice and Governance. The regulation also establishes a National SDG Secretariat to support the daily functions of the National SDG Coordination Team.

The membership of the Implementation Team and the four Working Groups are inclusive, including government representatives as well as non-state actors, such as civil society organizations, media, business and philanthropic organizations and academia. This inclusiveness was deemed important by President Ir. H. Joko Widodo, who wanted to see the SDGs implemented not only as a programme, but as a "movement" involving all segments of society. Only with this inclusivity can the principle of "no one left behind" be achieved.

The Secretariat has supported the preparation of the National SDG Action Plan, finalized in the first quarter of 2018. This document becomes the basis from which provinces are expected to prepare Provincial SDG Action Plans.

At the subnational level, the institutional arrangement mirrors that of the national level, giving coherence with respect to institutions. The provincial, district and municipal development planning agencies are expected to play a key role in coordinating SDG implementation in their respective regions. And an SDG Secretariat has been set up to support the work of the planning agency. This has proven to be an effective mechanism, as all SDG work crosses sectoral lines and requires budget allocations from the local governments – both the domain of the planning agencies.

Non-state actors have been enthusiastic about participating in the SDG "movement" in Indonesia. At the national level, the Presidential Decree and consistent messaging from the Government has led non-state actors to eagerly demonstrate their commitment and contributions. Each actor is encouraged to work within their existing sphere of influence and to optimize their strengths – all aimed at creating local synergies. A network of Indonesian philanthropic organizations and the business sector has set up a communication forum on the SDGs.

At the subnational level, a charity organization has synchronized its programmes with the SDGs (see Riau case study). Universities in Java and Sumatra have set up SDG Centers, to support the movement with policy research, studies on possible innovations and to facilitate dialogue among the many stakeholders. The SDG Center of Padjadjaran University in Bandung was the first of such centers, and has been working closely with the Government. The collaborative spirit is reflected in the preparation of the National SDG Action Plan, where close to 200 non-state actors participated.

To date, UNDP has provided technical assistance to the National SDG Secretariat, and to several subnational SDG Secretariats in the provinces of Riau, Lampung and Gorontalo. UNDP has facilitated the implementation of various studies to support the integration of the SDGs in the national and subnational development plans.

CLEAR MONITORING AND REPORTING

Requirements and mechanisms to monitor, evaluate and report on the progress of implementing the national and subnational SDG action plans are laid out in the National Planning Ministerial Regulation No. 7, 2018. The responsibility to conduct biannual monitoring rests on the line ministries at the national level, and at the subnational level on the provincial government. These institutions shall report to the national development planning agency on an annual basis, at a minimum. Reports are compiled and submitted to the President, as the Chair of the SDG Steering Committee, at least once a year.

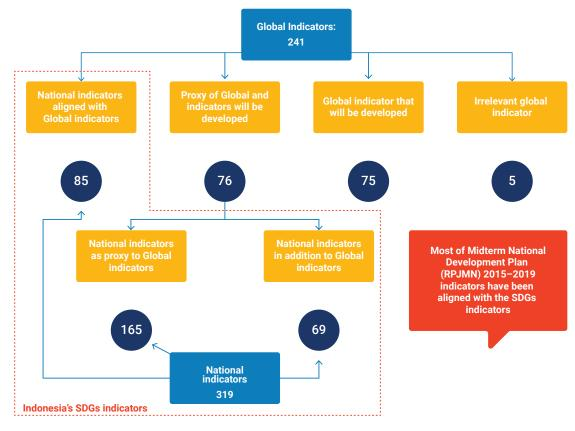
The metadata indicators developed by the United Nations were used as a basis to develop and publish an official guide for all parties involved in SDG implementation and monitoring. The presence of four volumes of the metadata indicators, in the Indonesian language, and its reference to indicators in the annex of the Presidential Decree is expected to minimize errors in interpretation and to promote cohesiveness in the use of indicators during monitoring and reporting. A common set of metadata indicators will also allow comparison between provinces and districts/municipalities, as well as comparison with other countries.

The National Statistics Agency has played and will continue to play a very critical role in setting up systems for data collection and management. So far, they have supported the development of the national roadmap by compiling and reviewing relevant data from the past 10 to 15 years, to support 2030 projections of 70 indicators. Such projections are necessary to identify the need for additional policies and financing, beyond business-as-usual.

Data availability is an enormous challenge for this decentralized nation. All hands are on deck to tackle the challenge, with a focus on using information technologies to allow data consistency and sharing. The Government plans to operate a OneData portal as a data hub, coordinated by the National Development Planning Agency, the Office of the President, and the National Statistics Bureau. This will allow districts, municipalities and provinces to gather, compile and report on the correct indicators in line with the SDG and national development indicators.



Figure 15. Mapping SDGs indicators



Indicators used to report on SDG implementation in Indonesia.

Source: Bappenas.

For non-state actors, the Ministerial Regulation cites a voluntary reporting requirement, using the same set of indicators. Non-state actors will be expected to prepare self-assessments on their achievements and submit reports to the Government.

FINANCING INNOVATIONS

Indonesia is now recognized as a lower middle-income country, which means that it must be more independent in funding its development programmes. To achieve the 2030 Agenda, the Government realizes that the state budget alone will not suffice. Indonesia must galvanize funds from a variety of domestic sources, including from philanthropic organizations, the business sector and new financial instruments.

Zakat (Moslem alms) linked to SDG is one example of innovative financing being developed in Indonesia. The national zakat agency (BazNas) and an independent alms organization (Dompet Duafa) are synchronizing their charity and community development programmes with the goals and targets of the SDGs. Their progress will be reported to the Government.

Public-private partnerships are considered an important approach for many infrastructure development projects. The Government has identified 19 sectors where this scheme is expected to contribute to achieving the SDGs, including electrification, clean water and renewable energy sectors.

The Government is also motivating various stakeholders to develop green *sukuk* (syariah bonds) and social impact funds, and to expand an existing sustainability index linked to the Indonesian stock market, managed by the CSO Kehati.

Corporations or foundations linked to corporate entities are also being embraced. The Tanoto Foundation and UNDP entered into an agreement to support collaborative efforts with the Riau provincial government to pilot SDG integration and implementation. The foundation provided an initial grant of US\$220,000 over two years, and has agreed to fund a second phase with a total of US\$600,000 to support technical assistance in 2018–2020. The SDGs are in line with the Tanoto Foundation's commitment to advancing human development and ending poverty in Indonesia.

NEXT STEPS FOR INDONESIA

The accomplishments thus far lay the foundation for SDG implementation in the coming years. Several key next steps are highlighted below:

Inspire and empower all provinces and districts/ municipalities to integrate the SDGs into their local development plans, by disseminating experiences from pilot provinces and districts and developing capacity. In particular, regions in eastern Indonesia, whose capacity is generally lower than the western side of the country, will require further support.

To fulfill Indonesia's commitment to leave no one behind, Indonesia will try to **reach the 'farthest' first** – those communities and families who have not enjoyed better living standards and basic services. These communities may be in remote islands or mountains, with poor access.

A **strong communications strategy** will be developed, especially to reach out and maintain communications with non-state actors. Consistent communications are necessary to build trust among all stakeholders – a crucial element to maintain partnerships for the SDGs.

Maintain the momentum of SDG integration, especially as the country enters the implementation phase. The same level of attention and support must be extended to the subnational level and non-state actors to nourish this national "movement". Connection through provincial data hubs with the OneData portal will serve as a means to support the implementation phase.

Facilitate **further engagement of academia** in conducting studies and analysis that will support SDG implementation and development of innovations.

Develop **capacity across the nation.** Indonesia plans to develop an SDG Academy to facilitate certification of individuals with the necessary competence, and to organize study abroad programmes. The Academy will maximize use of mobile learning applications and will use the Indonesian language to minimize language barriers. All materials will focus on persistent issues in Indonesia such as stunting and forest fires and haze.

Ensure the **next national development plans** (2020–2024), to be prepared in the coming year, continues to be **aligned** with the goals and targets of the SDGs. This alignment is critical to continue the work and achievements of the current period.

Continue exploring ways to garner new business models for **financing for development**, including: 1) enhancing the role of social entrepreneurs (start-ups) in addressing social, economy and environmental issues, and 2) optimizing existing government financial instruments to be used by local governments.



LESSONS LEARNED

As a country with the fourth largest population, and largest Southeast Asian economy, Indonesia is committed to play its part in reaching the world's SDGs. In the past two years, Indonesia has spent considerable time and energy to build a strong and cohesive policy framework at the national and subnational levels, and to embrace all development actors in creating an SDG "movement" that reaches communities at the grassroots level.

The lessons from the two years may be useful for other nations, as they embark upon their SDG journey:

- The SDGs should be fully embedded into a country's development plans and government system to have a chance to succeed.
- Some past barriers must be broken to pave the way for an inclusive way of working. Channels of communication must be opened and maintained to foster collaboration among state and nonstate actors.

- For the government engine to work effectively towards meeting SDG targets, clear institutional arrangements, roles and responsibilities, and accountability must be established. This may require innovations with regards to staffing, allocating sufficient budget at the subnational levels, and willingness to improvise with new approaches.
- A national secretariat is instrumental to assist government with ad hoc studies and analysis needed to help align the SDGs with the national development plans and systems. Timely and well-designed technical assistance has proven effective in supporting the Government fulfill its mandate.
- Indonesia has a long way still to make the SDG dream a reality. However, with the progress it has made thus far, and the vertical and horizontal coherence it has established, stakeholders are optimistic about the next phase of implementation. The SDGs and national development aspirations are, in principle, one and the same – garnering much enthusiasm from all segments of society.

Box

3

THE CASE OF RIAU PROVINCE: THE DRIVERS

In 2014, the Province of Riau was at a crossroads. Continued low oil prices and unexpected changes in the top leadership led the provincial administration to realize that it needed to revamp its development approach as well as its governance system. While Riau was reviewing their provincial mid-term development plans, UNDP approached the Provincial Government with an opportunity to serve as a pilot for localizing the SDGs. Being the first province to integrate the SDGs in local planning processes attracted the Provincial Government. In addition, the SDG framework also informed the revision of the mid-term development plans, and the overall development goals of the province.

THE BUILDING BLOCKS

The first step was garnering support from the Governor of the Province and preparing local legislation to provide a legal framework for SDG work. A Governor's decree was issued in February 2017, which establishes a local SDG coordination team at the provincial level, with membership from all technical agencies, and four working groups, with inclusive membership, including local NGOs, media, academia and philanthropic organizations. This was followed by the establishment of a Secretariat to manage the day-to-day operations of the SDG coordination team.

The next decision, which proved to be instrumental, was to assign functional staff to manage the Secretariat. Functional staff are professional planning staff of the provincial planning agency, who are not tied to a position in the organizational structure, and thus able to support Secretariat on a full-time basis, not distracted by other structural duties. Seeing the effectiveness of this system, in two years, the number of functional staff in the Province of Riau has increased from 3 to 30 personnel.



"At the time, Riau was selected as the only province in Indonesia to pilot localizing the SDGs. Success would bring prestige for Riau. We cannot fail in this effort", said Mr. Ahmad Hijazi, the current Executive Secretary of the Province of Riau, reminiscing the moment when UNDP approached him in with SDGs. At the time he was serving as the Secretary to the Development Planning Agency of the Riau Province.

Source: riaurealita.com | Photo: Mr. Ahmad Hijazi, SE, M.Si., Executive Secretary for the Province of Riau.

THE VALUE OF THE SDGS

Integration of the SDGs into local development planning has had several benefits. Firstly, both the provincial and district governments say that the SDGs have enriched their mid-term development plans. The SDG indicators are very specific, and stakeholder discussions held to align the targets and indicators have helped local authorities to refine their development plans. Commitment to the SDGs have also reminded local authorities of the importance of collecting and maintaining consistent data sets.

Secondly, the SDG's inclusive approach has provided an impetus to communicating and sharing information between the government and non-governmental stakeholders, such as private sector, civil society and philanthropic organizations. SDG has provided a platform for synergistic collaboration among all actors to develop the Riau province.



The District of Pelalawan, in particular, sees this value. Being a relatively new district with enormous challenges to eradicate poverty and improve welfare in this coastal district, the SDG integration exercise has enriched their local development plans. The exercise has also made them fully aware of the need to improve their practices regarding data collection, archiving and management.

THE SDG PLATFORM AT WORK

One of the members of the Riau Working Group on Social Development is the Riau Branch of Dompet Duafa, an independent philanthropic organization that collects donations (based on Moslem practices of zakat, infaq and sedekah). Since joining the Working Group, the Riau branch of Dompet Duafa, has integrated all its social welfare and community development programmes and indicators with that of the SDGs. They now share information with local government agencies on needy families and potential beneficiaries, thus minimizing overlap of programmes.



SDGs Action Plan Launching Ceremony in Riau Province, July 2018.

The number of donors in the Riau branch increased 100 percent in the past year, indicating increased public trust in Dompet Duafa's ability to channel donations to those in need. They have also succeeded in blending different sources of funds and combining approaches for charity, community empowerment and product marketing, where appropriate. The Riau branch's performance is of interest to the national Dompet Duafa organization, with possibility of emulating the model in other branches across the nation.

INTERMEDIATE ACHIEVEMENTS

The Province of Riau completed the provincial SDG Action Plan on 5 June 2018, the first among Indonesia's 34 provinces – one month prior to the deadline set by the national government. The Action Plan contains action plans from three pilot districts and action matrices from the remaining nine districts and municipalities.

To address the complex problem of data for monitoring and evaluation, the Governor of Riau issued a regulation to promote a one-data-one-map policy. SDGs are being used as a prototype for the province's one-data-one-map effort, led by the province's Agency for Communications, Information and Statistics. Such a prototype is expected to jumpstart a more comprehensive data management system in the future.

CHAPTER IV



DATA ECOSYSTEMS FOR SDG LOCALIZATION





OVERVIEW OF CURRENT CHALLENGES AND MEASURES TAKEN

Reliable, timely, accessible and disaggregated data are imperative for informed decision-making, and in turn essential for good governance and accountability. For localizing the SDGs, stronger data and statistical systems are vital for collecting more localized and relevant information for policies and service delivery. Disaggregated data are also fundamental for ensuring that implementation (i.e. integrated policies and services) meets the ambition of the 2030 Agenda – to "leave no one behind".⁶⁴

However, despite the call for a data revolution⁶⁵ – which elsewhere is transforming how different types of data are produced and used – there is a dearth of data in developing countries, specifically when it comes to marginalized and vulnerable sections of the population. "Whole groups of people are not being counted and important aspects of people's lives and environmental conditions are still not measured",⁶⁶ and thus hindering sustainable development for all.

The global indicator framework for the SDGs and their targets provides the basis for country-led monitoring of progress, the possible development of complementary indicators, ⁶⁷ informing policy and ensuring accountability of all stakeholders. ⁶⁸ While measuring and tracking MDG indicators helped to improve the national statistical capacities of the majority of developing countries, the indicator framework for the SDGs is onerous. It consists of 232 indicators (more than 3 times the number of MDG indicators), and places a heavy burden on current national data and statistical systems to monitor, track and report on SDG indicators. Capacity issues related to data management become further exacerbated at the city and local level.

CURRENT CHALLENGES

Factors that may affect the establishment of appropriate data and statistical systems for SDG localization include:

Different levels of methodological development and availability of data

The 232 SDG indicators are classified into 3 tiers depending on conceptual clarity, established methodologies, standards and collection of data at regular intervals (see Box 4).



4

TIER CLASSIFICATION CRITERIA AND DEFINITIONS

Tier 1: Indicator is conceptually clear, has an internationally established methodology and standards are available, and data are regularly produced by countries for at least 50 per cent of countries and of the population in every region where the indicator is relevant.

Tier 2: Indicator is conceptually clear, has an internationally established methodology and standards are available, but data are not regularly produced by countries.

Tier 3: No internationally established methodology or standards are yet available for the indicator, but methodology/standards are being (or will be) developed or tested.

Source: UNDESA Statistics Division https://unstats. un.org/sdgs/iaeg-sdgs/tier-classification/

⁶⁴ UNDP (2016). Final report on illustrative work to pilot governance in the context of the SDGs. Available at http://www.undp.org/content/undp/en/home/librarypage/democratic-governance/final-report-on-illustrative-work-to-pilot-governance-in-the-con.html

⁶⁵ See section on definitions.

⁶⁶ UN-IEAG (2014). A World that Counts: Mobilizing the Data Revolution for Sustainable Development. Available at http://www.undatarevolution.org/wp-content/uploads/2014/12/A-World-That-Counts2.pdf

⁶⁷ UN (2017) Work of the Statistical Commission pertaining to the 2030 Agenda for Sustainable Development. Available at https://undocs.org/A/RES/71/313.

 $^{{\}small 68}\quad {\small UNDESA\ Statistical\ Division\ (n.d.)}.\ Available\ at\ https://unstats.un.org/sdgs/$

As of 11 May 2018, the updated tier classification contains 93 Tier I indicators, 72 Tier II indicators and 62 Tier III indicators. In addition to these, there are 5 indicators that have multiple tiers (different components of the indicator are classified into different tiers). ⁶⁹ This tier classification is at the global level. Availability of data may vary from one country to another, and different countries may have their own national tier classification depending on data availability.

The different levels of development of methodology and different availability of data provides an opportunity for countries and other actors to think incrementally and iteratively on how indicators (specifically Tier III) can be refined and measured. But, lessons from the MDG period and review of data ecosystems⁷⁰ show that countries often face difficulties ensuring compliance of national and local data collection methodologies with international data standards, even when clear established methodologies and standards are available. Without clear investment in clarifying the definition of terms and methodologies, and the requisite capacities and investments for collecting data, countries may find it difficult to measure Tier II and Tier III indicators. Specifically, with regards to indicators pertinent to gender equality and women's empowerment, 66 percent of the indicators fall under Tier II and Tier III categories. If clear methodologies and plans to collect data are not developed, the impact on women may not be fully measured - thus undermining the principle of leaving no one behind.

Reliable data are also critical for ensuring the transparency and accountability of all actors responsible for delivering the sustainable development agenda. Without the ability to track progress against indicators, it would be difficult to analyse the effective utilization of public resources and could lead to misuse of public resources. Thus reliable data are also essential for promoting transparency and accountability throughout the programming cycle.

Limited data management capacities at subnational and local levels

In addition to the methodological difficulties mentioned above, subnational and local governments face a range of capacity challenges in localizing and measuring SDG indicators. Typically, national statistics offices lead the collection and analysis of data related to global frameworks and reporting processes, such as for the SDGs. But data management systems at the subnational and local levels are "relatively dysfunctional, especially with the use of quantitative indicators to measure results and progress".71

Investment in data collection is very limited, and institutional capacity to collect, analyse and share data among local departments is lacking. This has negative effects. For example, though countries (including in ASEAN) have taken steps towards gender mainstreaming, the lack of investment in the collection and use of gender statistics, including data disaggregated by sex and gender, affects the visibility of gender inequality and also hinders measures to develop policies targeted towards reducing gender disparities and promoting gender equality. Another example is that local-level disaster-loss data are essential for making evidence-based policymaking and strategies for disaster risk reduction.

⁶⁹ UNDESA Statistical Division IAEG-SDGs. Available at https://unstats.un.org/sdgs/iaeg-sdgs/tier-classification/

⁷⁰ UNDP (2016). Data Ecosystems for Sustainable Development. Available at http://www.undp.org/content/dam/undp/library/Sustainable%20 Development/Data%20Ecosystems%20for%20Sustainable%20Development.pdf

⁷¹ IEGS (2018). Early Views of ASEAN's 'Frontrunner Cities' on the Sustainable Development Goals (SDGs) and Local Data Management. Available at https://pub.iges.or.jp/system/files/publication_documents/pub/policyreport/6359/IGES Policy Brief – ASEAN Cities Early Reactions to SDGs %28Final 7May2018%29_FINAL.pdf



Even those ASEAN cities that are at the forefront of localizing the SDGs are unable to fully align their plans and strategies with the SDGs and invest in data management systems that complement the data from National Statistics Offices. Not having reliable data means local governments are not able to develop and provide reliable services, and this can "lead to the denial of basic rights" and continued environmental degradation, along with weakening transparency and accountability of government institutions.⁷²

Localizing and measuring SDG indicators

To inform policies and strategies for achieving the SDGs, indicators need to capture the richness and reality of the development context at the local level. At the same time, there needs to be a balance between adopting indicators to fit the local context, and the universalization and harmonization of indicators for comparability of data within and between countries and meeting SDG reporting requirements. Proxy indicators can provide a solution and can help to measure the achievement of SDG targets at the local level. Local insights might also be vital for making sense of the data for proxy indicators. However, with existing capacity issues, including limited data literacy at the local level, ensuring coherence between proxy indicators used by different local governments to measure and track achievement of targets could be difficult.

Need for new data sources

Subsequent to the adoption of the 2030 Agenda, the UN General Assembly also adopted a resolution related to strengthening data systems for the SDGs. The resolution calls for national statistical systems to explore ways to integrate new data sources into their systems to satisfy the new data needs of the 2030 Agenda for Sustainable Development, as appropriate.⁷³ This means not only different types of data produced by civil society and the private sector, but also leveraging data produced

from other means, for example from telecoms, social media and censuses, as well as citizen feedback and community-driven data, to get more holistic evidence for SDG planning and implementation. For discussion on big data and its relevance for achieving the SDGs, see Box 3.

Again, this integration of new data sources into national statistical systems calls for clarity in data policy, increased data management capacities, and additional financial investments in national statistical offices.

MEASURES TAKEN BY ASEAN COUNTRIES TO STRENGTHEN DATA ECOSYSTEMS FOR THE SDGS

ASEAN countries have made tremendous contributions to shaping the global framework of SDG indicators. For example, the Philippines was the co-chair of the Interagency Expert Group on Sustainable Development Indicators. ASEAN countries have actively engaged in consultations on SDG indicators, and endorsed regional support for broadening stakeholders' engagement in monitoring the SDGs. And countries have agreed to strengthen their statistical capacities for monitoring the SDGs and improving subregional mechanisms for sharing and exchanging knowledge related to data.

ASEAN established the Working Group on Sustainable Development Goals Indicators (WGSDGI) with an aim to strengthen statistical capacities to monitor and review the implementation of the SDGs in ASEAN countries. The working group is also responsible for developing the implementation plan for SDG data compilation at the ASEAN level, including defining the SDG priority indicators, harmonization of the indicators, data collection templates and procedures, and the communication and dissemination of data, in line with the ASEAN Community Vision 2025.⁷⁴

⁷² UN-IEAG (2014). A World that Counts: Mobilizing the Data Revolution for Sustainable Development. Available at http://www.undatarevolution.org/wp-content/uploads/2014/12/A-World-That-Counts2.pdf

⁷³ UN (2017). Work of the Statistical Commission pertaining to the 2030 Agenda for Sustainable Development. Available at https://undocs.org/A/RES/71/313

⁷⁴ ASEANSTATS, About us. Available at https://www.aseanstats.org/about-aseanstats/

In addition, ASEAN countries have taken steps to improve their overall data ecosystems, which is essential for the localization and measurement of SDG indicators. These include:

a. Policy and institutional framework for SDG data

Countries in the region have begun taking steps to improve the policy and institutional framework for the SDGs. The Philippines updated the Philippine Statistical Development Program 2011–2017 to ensure government support in the generation of data related to the SDGs. In addition, in 2017, the Philippines adopted an open data policy and established an open data portal where government data from different agencies can be downloaded allowing for greater transparency and accountability. The National Assembly and Government of the Lao People's Democratic Republic have approved the Statistics Law and Strategy for the Sustainable Development of the National Statistical System 2016-2025 and Vision 2030 in May 2017. Myanmar has adopted the Statistical Law and the National Strategy for Development of Statistics 2018–2023, as well as an action plan to implement the strategy.75 Indonesia, as part of its overall SDG implementation strategy, has developed 234 proxy indicators, and has clarified operational definitions, data sources, and data collection frequency and disaggregation for each indicator to ensure that no one is left behind.76

Furthermore, countries have taken steps to improve coordination among different agencies to strengthen the collection and sharing of data. The Philippines has established SDG Watch, which helps to monitor the relevant and available indicators. An SDG Focal Point from each agency that acts as a source of data helps to facilitate the coordination and data gathering of the indicators. Similar to the Philippines, Malaysia's Department of Statistics is aiming to make data more people-centric and has launched a mobile application – MyLocalStats – which allows people to access

district statistics.⁷⁸ Indonesia is developing the One Data Portal that is coordinated by Bappenas, Office of the Presidential Staff and Statistics Indonesia.⁷⁹

b. Investments in different types of data sources

Countries in ASEAN have made investments in collecting data from sources to complement national statistics and support local decision-making processes. This includes the use of community-based monitoring systems to track information such as socio-economic indicators at the local level and the development of disaster loss databases which produce data used to informed local planning and public infrastructure investments.

c. A participatory and iterative process for SDG data systems

In adapting the global SDG indicator framework to the national level, countries have not only promoted collaboration between statistics offices, other government agencies (including oversight institutions) and academics but have embarked on building partnerships, through consultations, with civil society and the private sector. More importantly, as part of the efforts to localize the SDGs, national institutions are also engaging with subnational and local governments to define indicators through an iterative process. Multi-stakeholder partnerships between civil society and government, established through consultations, have been useful in advancing work on identifying and refining relevant targets for monitoring. In Indonesia, multi-stakeholder engagement helped to shape guidelines for formulating the National and Subnational SDG Action Plans, and the SDG metadata - i.e. all the available data that can be used to measure and track SDG targets. The National Statistics Office of Cambodia is one of the two countries that are currently piloting the Statistical Data and Metadata Exchange (SDMX), which provides a common language and vocabulary for data-sharing and consumption. Lessons from

ASEAN (2017). Joint Media Statement, The 7th Session of the ASEAN Community Statistical System (ACSS) Committee, 11–13 October 2017, Manila, Philippines. Available at https://www.aseanstats.org/wp-content/uploads/2017/10/ACSS7_JointMediaStatement.pdf

⁷⁶ Indonesia Voluntary National Review 2017. Available at https://sustainabledevelopment.un.org/memberstates/indonesia

⁷⁷ Philippines Voluntary National Review 2016, Available at https://sustainabledevelopment.un.org/memberstates/philippines

⁷⁸ ASEAN (2017). Joint Media Statement, The 7th Session of the ASEAN Community Statistical System (ACSS) Committee, 11–13 October 2017, Manila, Philippines.

⁷⁹ Indonesia Voluntary National Review 2017.



the pilots will further inform finalization of the SDMX standard, which is expected to be adopted by countries and international agencies to improve data exchange, dissemination and transparency in the global and national reporting of the SDG indicators. Furthermore, multi-stakeholder engagement can help to develop and pilot new data mechanisms, specifically at the local level, that can complement national statistical systems.

Despite the above measures, the challenges highlighted continue to hinder the availability of and accessibility to reliable data that can inform development efforts. Furthermore, capacity constraints within institutions also affect the full utilization of available data.

RECOMMENDATIONS

Countries should:

- Adopt a multilevel governance approach to improve data ecosystems – to collect high-quality disaggregated data, and analyse and share data among institutions at all levels of government
- Involve other stakeholders (including CSOs and the private sector) to support data innovation (including drawing from local knowledge)
- Develop and provide appropriate capacity development support to key institutions that can use different kinds of data for planning, implementation and monitoring purposes
- Develop knowledge and skills of relevant personnel to design, deliver and monitor government services and programmes, using gender statistics including sex-disaggregated data
- Invest in establishing data excellence centres to set and monitor the use of standards and provide quality assurance.

CASE STUDIES

The two case studies presented below focus on a core challenge that countries face with SDG indicators – how can they develop and use new data sources that complement national statistical systems? The Philippines case study presents how Community-Based Monitoring Systems developed during the MDG period, continue to be relevant for collecting data at the local level and can help track SDG targets.

The risk-informed planning case study shows how disaster loss databases are vital for developing riskinformed plans at the local level. Disaster loss and damages data will especially build resilience where it is shared and integrated into sectoral needs. This allows more efficient budget allocation to sectorspecific issues, such as to improve the resilience of roads against floods. Mainstreaming disaster risk reduction into local SDG implementation plans is essential – and this allows putting in place safeguards and contingency plans to reduce loss (financial and human) incurred due to disasters and help local communities to become more resilient. The case study highlights the issues that affect the integration of risk information in public investment planning processes. It also presents entry points for improving the use of data in planning processes.

⁸⁰ UN (2018). Sustainable Development Goals Report 2018. Available at https://unstats.un.org/sdgs/files/report/2018/TheSustainableDevelopmentGoalsReport2018-EN.pdf

CASE STUDY 3

THE PHILIPPINES – USING A COMMUNITY-BASED MONITORING SYSTEM FOR SDG TRACKING AND PRIORITIZATION

The Philippine Development Plan for 2017–2022, with the overall strategic agenda of providing universal and transformative social protection for all Filipinos amidst various risks and disasters, reflects the national government's commitment towards aligning development priorities with the SDGs. This commitment recognizes the need for disaggregated data and indicators that will support more informed policymaking, programme implementation and impact monitoring over time – to ensure that the needs of every sector of the population are identified and analysed in the context of the specificities of communities.

Since the passage of the Local Government Code of 1991, Local Government Units (LGUs) are placed at the forefront of delivering public services and have since been key players in the process of mainstreaming various national and global development commitments. These include commitments in terms of poverty monitoring, gender and development, migration and development, disaster risk reduction and management, climate change adaptation, meeting the MDGs, and now the localization and achievement of the SDGs. To localize the SDGs, LGUs are expected to (a) Integrate SDG targets in their development plans and programmes with corresponding budgets, (b) Enact and implement policies that will facilitate the achievement of the SDGs, (c) Establish local monitoring systems, and (d) Improve the delivery of basic services. This, in turn, further affirms the need to improve the capacities of LGUs in monitoring the status of their communities in terms of the SDGs, identifying and prioritizing needs given limited resources, designing appropriate programmes and interventions, and monitoring the impacts of these programmes over time.

- CBMS complements the existing official data ecosystem by collecting household-level socioeconomic data, and monitoring a core set of poverty indicators covering multiple dimensions.
- Implemented across 77 provinces in the Philippines, it is updated every 3 years.
- Used extensively by local governments to inform local policy and programmes

The Community-Based Monitoring System (CBMS), developed by Reyes (1993), has been implemented by many Local Government Units in the Philippines since 2000 to present as a tool for local development planning and localizing various programmes and initiatives of the national government in line with the national and global development commitments described above. The CBMS has been earlier developed and pilot tested in other countries in Asia (Bangladesh, Cambodia, Indonesia, the Lao People's Democratic Republic, Pakistan, Sri Lanka and Viet Nam), in Africa (Benin, Burkina Faso, Senegal, South Africa and Tanzania) and in Latin America and the Caribbean (Bolivia, Haiti and Peru) for analysing poverty, monitoring the impact of policy shocks, and examining issues such as providing social protection for the informal sector, youth unemployment and entrepreneurship. The CBMS methodology is also currently being used for SDG profiling and for examining specific thematic issues (i.e. youth unemployment, financial inclusion and entrepreneurship, women's empowerment, and gender issues in agriculture and labour productivity and rural poverty) in selected pilot sites in Botswana, Burundi, Ethiopia, Ghana, Kenya, Nicaragua, Togo and Uganda.81

⁸¹ With technical support from the CBMS Network Office .based at De La Salle University-Angelo King Institute for Economic and Business Studies in Manila.



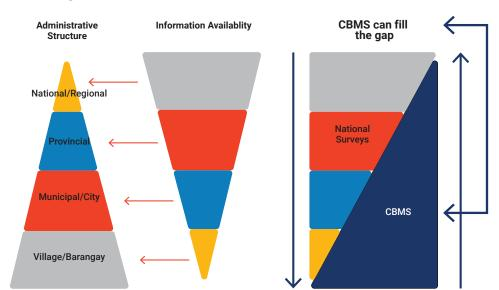


Figure 16. Addressing the demand for local-level data

Resources contraints and distributive objectives increase the demand for local data that can support targeting schemes

The core principle of the SDGs to leave no one behind requires disaggregated data (i.e. by age group, ethnicity, income group, and at different geopolitical levels) - particularly for local development planning and programme implementation that Official Statistical Systems cannot provide. While the Official Statistical System conducts regular censuses and surveys to generate poverty statistics among other development indicators, most of the data available are only aggregated at the national or at most regional levels. LGUs need reliable data to update their development profiles and serve as inputs for preparing and updating their plans, programmes and budgets. But there are many problems: the data are limited, in most cases are not up to date, and are not comparable as they are not collected at the same points in time.

The CBMS complements the existing official data ecosystem by filling in data gaps for local planning and programme implementation that can lead to more targeted interventions towards meeting the SDGs. The CBMS can be used to generate SDG indicators at the local level including the measurement of the multidimensional poverty index (MPI) covering nine dimensions, and the required disaggregation for these indicators. Moreover, it facilitates identification of specific areas of deprivation that need priority

intervention. It can also generate panel data which are necessary for monitoring development outcomes over time.

GENERATING LOCAL-LEVEL SDG INDICATORS THROUGH THE CBMS

The implementation of the CBMS enables LGUs to collect, process and establish a local-level database using structured tools and training modules, taking into account local context and capacities. The CBMS gathers individual and household-level demographic and socio-economic data that can be disaggregated across subpopulation groups (by age, sex, ethnicity, sublocation, income and other socio-economic characteristics). It monitors a core set of poverty indicators covering different dimensions of poverty including health and nutrition, education, income and employment, access to safe water and sanitation facilities, housing, and peace and order. The CBMS also gathers data on physical characteristics of communities as well as available service facilities in the area through a community profile questionnaire that can be overlaid with the socio-economic data generated from the CBMS household census.

Box

5

LOCAL AND URBAN GOVERNANCE DASHBOARD IMPLEMENTATION IN PANABO CITY

The Local and Urban Governance Dashboard (LoGOD) was developed by UNDP Bangkok Regional Hub and is an assessment and data visualization tool that allows subnational and local governments to layer different sets of data to get a comprehensive picture of the local development context, and thus consider local priorities, vulnerabilities, resources and (governance) capacities to mainstream SDGs in local development plans and budgets.

LoGOD consists of three components: (1) Mapping of sources of data requirements, processing and analysis of relevant demographic and socioeconomic data, (2) Review and analysis of fiscal data vis-à-vis the multidimensional poverty index and/or SDG indicators, and (3) Local governance self-assessment, and a local perception survey on the quality of service delivery as well as on local needs. LoGOD was piloted in Panabo City. The pilot provides some empirical evidence at the local level on the importance of key elements (i.e. local-level/disaggregated data, local monitoring systems and the role of LGUs in service delivery) for SDG implementation being raised in policy discussions at the national level.

Under component one, CBMS data were used to examine changes in the conditions of the households through a core set of indicators covering different dimensions of poverty such as health, nutrition, education, housing, access to water, access to sanitation, income, employment, and security.

In reviewing the fiscal data vis-à-vis SDG indicators, major gaps in allocation and expenditure were identified. While resources were better utilized by certain sectors such as health, education and target programmes to improve nutrition and end hunger, other areas (specifically access to water, urban areas development, urban resilience

and climate change) were underperforming. Expenditure rates were as low as 19 percent for programmes focused on urban poor and informal settlements. However, the majority of local government respondents, 85 percent, who answered the question on expenditure rates indicated that the budget execution rate was between 51 percent and 80 percent, and the remaining 15 percent indicated that the budget execution rate was above 80 percent.

The local governance assessment and perception survey showed a noted difference among different groups of respondents on local priorities. Local officials emphasized industry, innovation and infrastructure, whereas households and NGOs and CSOs prioritized clean water and sanitation, and zero hunger. Local officials prioritized gender equality which was not on the list of priorities of most households and NGOs, CSOs and People's Organizations (POs). Meanwhile, the goals of achieving climate action and decent work and economic growth were commonly considered on top of the priorities by local officials and NGOs, CSOs and POs but were not part of the top priority goals among most households. Quality education, on the other hand, is considered a priority among households but not a priority among the other respondents.

Households also point to the following services that need to be prioritized by local government for improvement: (1) Access to water, (2) Local economic development, (3) Cleaning streets/public areas/garbage collection (solid waste management), and (4) Health.

The findings from the pilot were taken on board by Panabo City and have helped to shape priority actions for 2018.



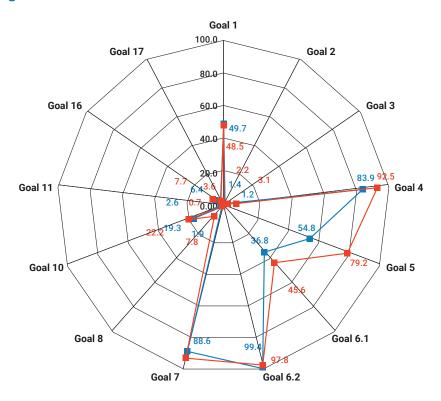


Figure 17. Using CBMS data for selected local-level SDG indicators

Goal	Indicator	2009	2016
Goal 1	1.1.1 Proportion of population below the international poverty line, by sex, age, employment status and geographical location (urban/rural); using 1.25 USD/day	49.7	48.5
Goal 2	2.2.2 Prevalence of malnutrition (weight for height >+2 or <-2 standard deviation from the median of the WHO Child Growth Standards) among children under 5 years of age, by type (wasting and overweight)	1.4	2.2
Goal 3	3.2.1 Under-five mortality rate, per 100	1.2	3.1
Goal 4	4.1.1 (a) Net enrolment rate in primary education	83.9	92.5
Goal 5	5.b.1 Proportion of individuals who own a mobile teelphone, by sex (proxy: Proportion of households with at least one member who owns a mobile telephone)	54.8	79.2
Goal 6.1	6.1.1 Proportion of population using safely managed drinking water services	36.8	45.6
Goal 6.2	6.2.1 Proportion of population using safely managed sanitation services, including a hand-washing facility with soap and water	99.4	97.8
Goal 7	7.1.1 Proportion of population with access to electricity	88.6	93.3
Goal 8	8.5.2 Unemployment rate, by sex, age and persons with disabilities	1.9	7.8
Goal 10	10.2.1 Proportion of people living below 50 per cent of median income, by age, sex and persons with disabilities	19.3	22.2
Goal 11	11.1.1 Proportion of urban population living in slums, informal settlements or inadequate housing	2.6	0.7
Goal 16	16.1.1 Number of victims of intentional homicide per 100,000 population by sex and by age	6.4	7.7
Goal 17	17.8.1 Proportion of individuals using the internet	-	3.6

Source of data: CBMS Census 2010-2012 and 2015-2016, Panabo City, Philippines.

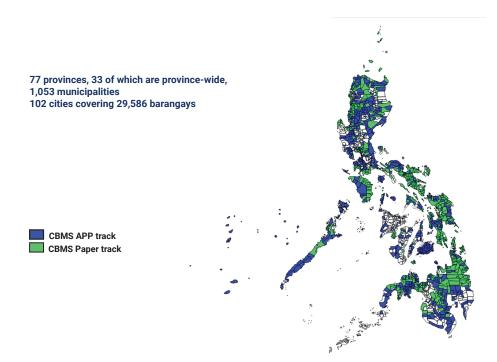


Figure 18. CBMS Coverage in the Philippines as of 31 May 2018

The existing CBMS data collection instrument in the Philippines can generate at least 39 local-level SDG indicators.

For instance, the status of SDG indicators in Panabo City, the Philippines, have been determined with the use of the LGU's CBMS data for 2010 -2012 and 2015-2016 as part of the pilot study, with support from UNDP, on the implementation of the local governance diagnostic (LoGOD) tool kit. See Box 5 for more details.

The CBMS-SDG indicators, generated from the socioeconomic mapping of LoGOD have facilitated the identification of SDG priority areas for improvement in 2017 and have resulted in some improvements in programme and resource allocation.⁸²

INSTITUTIONALIZATION OF THE CBMS AS A TOOL FOR LOCAL GOVERNANCE IN THE PHILIPPINES

From 2000 to present, the CBMS has been adopted as a tool for governance by Local Government Units in 77 provinces (33 of which are implementing the CBMS province-wide) covering 1,053 municipalities, 102 cities and at least 29,586 villages (barangays). The direct costs of implementing the system - including training of local enumerators and data processors, field data collection, data processing and validation and dissemination are funded by the LGUs from their own funds. Technical support on the use of CBMS instruments and modules are being provided for free by the CBMS Network Office of the De La Salle Angelo King Institute for Economic and Business Studies to the LGUs through the Department of the Interior and Local Government (DILG) and its national and regional pool of CBMS-trained focal persons/trainers.

Various policies have been issued both at the local and national levels in support of the implementation and use of the CBMS for various thematic concerns, including:

⁸² See details in: Reyes, C., Mandap, A.B., Quilitis, J. and Calubayan-Frias, S.J. (2018). Using the LOGOD and CBMS for SDG Tracking and Prioritization.



National Statistical Coordination Board Resolution No. 6, Series of 2005

Issued 24 January 2005, the resolution attests to the statistical and technical soundness of the CBMS. Furthermore, it recognized the CBMS as a tool for strengthening the statistical system at the local level that will generate statistics for monitoring and evaluation of local development plans, including the progress of the local governments in attaining the MDGs. It also further resolved that the National Statistical Coordination Board (NSCB) Technical Staff initiate and coordinate an advocacy programme for the adoption of the CBMS by the LGUs, through the Regional Statistical Coordination Committees, the technical arm of the NSCB Executive Board in the regions.

League of Municipalities of the Philippines (LMP) Memorandum Circular 027-2006

Issued in June 2006, the circular enjoins all CBMS-implementing municipalities to adopt and sustain the adoption of the CBMS as a tool for local poverty diagnosis and ensure the incorporation of the MDG targets and utilization of CBMS data in the formulation of local development plans. In July 2006, this memorandum circular was amended to also prescribe municipalities to institutionalize the CBMS as part of the system of local governance.

Social Development Committee Resolution No. 3, Series of 2006

Issued on 19 July 2006, the resolution adopts the CBMS as the prescribed monitoring tool for the generation of the Core Local Poverty Indicator Database. It further notes that the Social Development Committee (SDC) has assessed the CBMS and found it to be a viable and cost-effective system that can be used in generating the 13+1 core local poverty indicators (CLPI), and ensure uniformity and standardization of CLPI databases by all LGUs. Thus, the SDC-Cabinet Level (CL) has recommended the adoption and use of the CBMS as the principal monitoring tool and system for the CLPI and prescribed the National Anti-Poverty Commission (NAPC), Department of the Interior and Local Government (DILG), other government agencies and LGUs to coordinate with the CBMS Network Team towards the fast-tracking and implementation of CBMS.

PhilHealth Board Resolution No. 982, S.2007

In March 2007, the Philippine Health Insurance Corporation (PhilHealth) adopted the CBMS as the principal source of data in identifying indigent families to be enrolled under the Philhealth Indigent Sponsored Program, the sponsorship programme of the National Health Insurance Program (NHIP). The programme is implemented in partnership with LGUs and PhilHealth. The LGU and the National Government through PhilHealth share the annual premium payment of P1,200 for the enrolment of each indigent household.

League of Provinces of the Philippines (LPP) Resolution No. 2011-01

Issued on 28 January 2011, the resolution urges the Department of Social Welfare and Development (DSWD) and the Department of Health (DOH) to adopt the CBMS and other locally developed poverty monitoring systems as their targeting system in identifying beneficiaries to the Pantawid Pamilyang Pilipino Program (4Ps) and the Philhealth Indigent Sponsored Program.

Department of Budget and Management-DILG-DSWD-NAPC Joint Memorandum Circular No. 1, Series of 2012

Issued on 8 March 2012, the joint memorandum circular identifies the collection of relevant economic and social data such as those that can be obtained from the CBMS, as one of the main components in empowering poor LGUs and in the bottom-up planning and budgeting approach.

DILG Memorandum Circular 2012-73

Issued on 17 April 2012, the circular provides that the Local Disaster Risk Reduction and Management Fund can be utilized for disaster prevention and mitigation projects, including the implementation of a CBMS with indicators for climate change adaptation and disaster risk reduction management.

• DILG Memorandum Circular 2012-142

Issued on 10 August 2012, the circular enjoins all local chief executives to utilize the CBMS in planning and project development. It also recommends the adoption of the CBMS to coincide with the synchronized local planning and budgeting calendar and with the bottom-up planning and budgeting preparation calendar.

DILG Memorandum Circular 2016-69

Issued on 23 May 2016, the circular provides policy guidelines for the implementation of the CBMS and capacity development projects on Gender and Development (GAD) and Disaster Risk Reduction and Climate Change Adaptation (DRR-CCA) under the FY 2016 Bottom-Up Budgeting (BUB). The guidelines shall aid LGUs in the efficient and effective execution of subproject components, monitoring and reporting of projects under the BUB programme.

Box

6

USES OF THE CBMS FOR GOVERNANCE

"Our objective now is to use the CBMS-SDG indicators to direct us in our public service" - Mayor James Gamao, Panabo City (Key Informant Interview, LoGOD Project 2018)

"Through the rollout of capacity-building activities for LGUs and provision of necessary local and national data, the CBMS not only strengthens and empowers LGUs to undertake evidence-based and targeted policymaking, it also aids the national government in improving its programmes and projects and keeping track of its international development commitments, such as the 2030 SDGs." Dr. Ernesto Pernia, Socioeconomic Planning Secretary and Director General of the National Economic and Development Authority, Excerpt of Published Message for the 14th CBMS Philippines National Conference, March 2018

"As a former local chief executive for nine years, data from the CBMS were critical in formulating our local development programmes. They were the basis for our discussions during local development council meetings. We cannot effectively govern without a plan and we cannot come up with a feasible plan without accurate and timely data. I believe the CBMS is an indispensable tool in public governance" – Representative Enrique Garcia III, 2nd District of Province of Bataan (Meeting on HB 4700-Institutionalizing CBMS in All Cities and Municipalities, Committee on Poverty Alleviation of the House of Representatives of the Philippines, September 2017)

"The Community-Based Monitoring System (CBMS) is a proof that we, Local Government Units, are evolving to be more efficient and effective in our work in the forefront of service delivery to the Filipino people. Our use of CBMS is making our programmes more grounded and targeted, and we become more appreciative of using scientifically and systematically gathered data to respond to real and felt needs in our communities."—Governor Alfonso V. Umali, Jr., Province of Oriental Mindoro, and National President of the Union of Local Authorities of the Philippines (ULAP)



PROCESS FLOW

The CBMS is an organized process of data collection, processing and validation, and the use of household, individual and geospatial data for local planning and programme implementation. The implementation of the CBMS entails the use of structured data collection tools. Household and village (community) questionnaires were originally administered by traditional pen and paper for field census operations, but since 2014 have been implemented using tablets with the CBMS Accelerated Poverty Profiling (APP) tools. The CBMS also utilizes customized data processing instruments (developed using freeware) which were designed considering existing local capacities and data requirements, particularly in monitoring core indicators of poverty and to generate necessary data that will serve as input to regular preparation of local development, plans and budgets of LGUs.

The implementation of the CBMS in the Philippines involves the establishment of a partnership for technical collaboration between the CBMS Network Office, the DILG and the LGUs. The MOA stipulates the commitments and areas of responsibilities of each partner for all CBMS activities in the duration of the CBMS implementation of the LGU for a given period.

Training workshops on the three core CBMS modules are conducted by CBMS trainers from the DILG. This includes training on (1) Data collection using the CBMS SCAN and Portal, (2) Data processing using the CBMS StatSIM and QGIS for CBMS poverty mapping, and (3) Use of CBMS data for preparation of local planning and budgeting. These CBMS modules are mainstreamed by the DILG as part of its capacity-building programme for LGUs for local planning.

Data are validated through the conduct of validation workshops at various levels (barangay, city, municipality and province) to present and discuss the results of the CBMS census on the core indicators of poverty in the communities and get additional information on the reasons behind the data and identify possible interventions needed by the community to address the problem areas.

Figure 19. Process of implementing CBMS at the local level



Dissemination of Findings • • • •

Box

7

BIG DATA AND THE SDGS

BY PULSE LAB JAKARTA



How data science and analytics can contribute to sustainable development

NO POVERTY

Spending patterns on mobile phone services can provide proxy indicators of income levels

ZERO HUNGER

Crowdsourcing or tracking of food prices listed online can help monitor food security in near real-time

3 GOOD HEALTH AND WELL-BEING

Mapping the movement of mobile phone users can help predict the spread of infectious diseases

QUALITY EDUCATIONCitizen reporting can

Citizen reporting can reveal reasons for student drop-out rates

6 GENDER EQUALITY

Analysis of financial transactions can reveal the spending patterns and different impacts of economic shocks on men and women

6 CLEAN WATER

Sensors connected to water pumps can track access to clean water

CLEAN ENERGY

Smart metering allows utility companies to increase or restrict the flow of electricity, gas or water to reduce waste and ensure adequate supply at peak periods

B DECENT WORK AND ECONOMIC GROWTH

Patterns in global postal traffic can provide indicators such as economic growth, remittances, trade and GDP

INDUSTRY, INNOVATION AND INFRASTRUCTURE

Data from GPS devices can be used for traffic control and to improve public transport

• REDUCED INEQUALITY

Speech-to-text analytics on local radio content can reveal discrimination concerns and support policy response

SUSTAINABLE CITIES AND COMMUNITIES

Satellite remote sensing can track encroachment on public land or spaces such as parks and forests

RESPONSIBLE CONSUMPTION AND PRODUCTION

Online search patterns or e-commerce transactions can reveal the pace of transition to energy efficient products

CLIMATE ACTION Combining satellite imagery, crowd-sourced witness accounts and open data can help track deforestation

LIFE BELOW WATER

Maritime vessel tracking data can reveal illegal, unregulated and unreported fishing activities

15 LIFE ON LAND Social media monitoring can support disaster management with real-time information on victim location, effects and strength of forest fires or haze

PEACE, JUSTICE AND STRONG INSTITUTIONS

Sentiment analysis of social media can reveal public opinion on effective governance, public service delivery or human rights

PARTNERSHIPS FOR THE GOALS

Partnerships to enable the combining of statistics, mobile and internet data can provide a better and real-time understanding of today's hyper-connected world



@UNGlobalPulse 2017

This subsection examines the contribution of big data to official indicators with a focus on the localization of the SDGs. Together with partners, United Nations Global Pulse has been experimenting with big data analysis for tracking progress towards the SDGs.

Big data sets are as varied as the technology and services that produce them, ranging from satellite imagery, to mobile network transaction records, to public administration records, and beyond. Important characteristics of these data sets for the localization of the SDGs include their velocity and volume. When mined and analysed using statistical learning methods these data sets can provide more timely insights at a higher spatial resolution, but with corresponding uncertainties.

Various tools and methods are necessary for making sense of big data, as the data are rarely in a clean format ready for analysis. Hardware configurations, cloud infrastructure and code libraries of different kinds are required. In terms of programming languages, Python and R are open source and popular with data scientists, along with QGIS for spatial analysis, to name a few. Free tutorials in these languages are available online.

In terms of examples of using big data for SDG progress at the subnational level, high resolution population distribution maps for Southeast Asia were developed by using settlement maps and land cover information derived from satellite imagery, combined with ancillary datasets on infrastructure



(Gaughan et al. 2013). Another set of researchers used mobile network transaction records and a small survey of mobile network subscribers to produce accurate predictions of wealth at a higher degree of spatial resolution than that afforded by traditional surveys and at much lower cost (Blumenstock et al., 2015). UN Global Pulse has been working on the early detection of food price anomalies by tracking price trends from social media, among other sources. Social media has also been useful in relation to sustainable cities and communities, where GPS-stamped tweets have been used to generate insights on commuter origins and destinations and the degree of access to public services.

Some forms of big data are contributing to the census and other official statistics. For example, a project by UNFPA and Flowminder (2017) in Afghanistan provides a nice example of combining survey data and satellite imagery to create high-resolution population estimates. This progress is exciting, but very vulnerable groups will continue to require targeted research initiatives. There are no shortcuts in this area. A more symbiotic relationship between big data and traditional official statistics will grow as new methods and data collaboratives are developed.

At the same time, it is also important to understand the main blind spot of big data, namely coverage error. While many of the technologies that produce big data are very popular, they are not ubiquitous, thus some parts of the population will not appear in the data. Should the data subjects have different characteristics to those that do not appear in the data, then this implies bias and undermines the representativeness of the insights for the general population. Examples of bias could include:

- A bias towards the urban and wealthy demographics in mobile network transaction records.
- A bias towards larger objects in satellite imagery.
- A bias towards wealthy demographics in financial data.
- A bias towards extroverts in social media data.

If the bias can be quantified, via a survey of a random sample of the big data set or via data fusion with auxiliary information, it is possible to use calibration or post-stratification techniques by reference to the census to improve the representativeness of the insights. But the robustness of these methods is a topic of debate among statisticians. Either way, it is important to be aware of this risk, as well as others like covariate shift, at the outset.

STRENGTHENING THE ENABLING ENVIRONMENT FOR THE USE OF BIG DATA

In terms of how to access new forms of data for the development of SDG-relevant insights, Idzalika et al. (2018) highlight that data partnerships are required. These take many forms. To build such a partnership, capacity, trust, an organizational strategy aligned with the objectives of the data partnership, and a regulatory environment that permits the research are required.

The owners of many new data sources reside in the private sector, therefore, the capacity of engaging in this kind of partnership is related to their abilities to share the data, and the availability of time to absorb the methods and approaches deployed by the researchers in developing insights from the big data. Because some big data sets are sensitive, the most appropriate form of sharing is to give researchers access to the data within the systems of the data owner, the socalled "walled garden approach". But, to do this, the data owner requires the capacity to set up, manage and monitor the server(s) accessed by the researchers throughout the project, as well as set up and monitor the data flows to the server(s). These requirements may involve some initial data processing, anonymization and aggregation, or the construction of a model based on the original data set to create synthetic data, all of which takes time and specialist skills.

In addition, assuming that the research projects and data partnerships are aligned broadly with the organizational strategy of the data owner, the capacity to absorb the methods used in the research is also important, such as designating the time of analysts to understand the analytical steps and the code developed by the researchers.

Box

BIG DATA AND THE SDGS (CONTINUED)

Often, data owners interested in entering into data partnerships do not have the capacity to do so. On the other side of the data partnership, the receiving organization or researchers must also have the capacity to manage data access, as well as to produce valuable insights from the data.

Concerning the regulatory environment, the data partnership must be legally compliant, which is becoming more complex considering the EU General Data Protection Regulation. But as data are being used for the public good, data partnerships should go beyond being legally compliant; they should also be ethical. The informed consent of the research subjects and tight privacy protection should be important conditions for data partnerships in the social and public sectors.

Due to the limitations of big data, such as coverage errors and biases, multilateral data partnerships with many data owners and research organizations can be of merit. Multilateral data partnerships for public policy and social good encounter the same challenges as bilateral data partnerships, with an increase in administrative and legal complexity. For example, as the walled garden approach is less applicable to multilateral data partnerships, the data owners must share data with some level of aggregation and ensure that sensitive insights to their business or its customers are not shared.

Data partnerships require trust and time to build, but they can be very beneficial to both the data owners and the recipients as they can uncover new value from data, new business opportunities, and new policy insights for tracking progress against the SDGs at the local level. Trust is built on back-and-forth interactions, aligned incentives, and mutually satisfactory contracts between the data partners, such as non-disclosure agreements. Additionally, the credibility of the partners is also crucial, which is based on their reputation and past experience of successful data partnerships and research projects.

THE WAY AHEAD

The potential of big data as a source of descriptive

statistics or official statistics has been well documented. But the meaningful use of big data for tracking progress against the SDGs at both national and subnational levels requires a step change in collaboration, through data pooling. As highlighted above, this is a difficult pitch to make to private sector partners, but progress is being made, for example the data collaboratives initiative of the Gov Lab at NYU and other partners. Sustainable business, cryptographic and legal models are required to continue to scale this work.

In addition, as highlighted by Lee et al. (2018), a key gap in the academic literature on big data, concerns the medium- to long-term suitability of indicators drawn from these data sets as proxies for real-world social, economic and environmental changes. The current body of work, compares relatively short timeframes of big data with ground truth data of some sort, following which some papers make predictions of real-world changes outside the time-frame of the ground truth data. But to move our understanding of the value of big data to the next level, and to begin to operationalize the data source in public policy, development practice and humanitarian action, much longer time-frames of the data source need to be seen, analysed with reference to time-series ground truth data. With this it can be understood whether the data set captures real-world changes over time, and, combined with the scaling power of data collaboratives, big data for the public good and SDG localization will be taken to the next level.



References

Amin et al. (2017). Inferring commuting statistics in the Greater Jakarta area with Twitter.

Blumenstock et al. (2015). Predicting poverty and wealth from mobile phone metadata.

Gaughan et al. (2013). High resolution population distribution maps for Southeast Asia in 2010 and 2015.

Global Working Group on Big Data for Official Statistics (2017). 4th International Conference on Big Data for Official Statistics, The United Nations Statistics Division.

Idzalika et al. (2018). Big data for population statistics and social policies.

Lee et al. (2018). Mobile network data for development and humanitarian action: increasing the evidence base with use cases from Vanuatu.

UNFPA and Flowminder (2017). High-resolution population mapping in Afghanistan.

UN Global Pulse (2012). Big Data for Development: Challenges and Opportunities.

UN Global Pulse (2014). Nowcasting food prices in Indonesia using social media signals.

Once the data are validated, databanks are established and maintained by the LGUs at their level for use in the formulation of plans and budgets. Findings are disseminated in regular planning activities and development consultation meetings, both at the local and national levels.

Updating the CBMS database by LGUs in the Philippines was recommended every three years by LGU stakeholders, as they want to be given the time to implement programmes in response to needs identified from their baseline data.

LESSONS LEARNED

- 1. The CBMS complements the existing Official Statistical System by filling in data gaps by providing the necessary disaggregated data to facilitate more informed planning and programme implementation for meeting the SDGs at the local level. It can produce the data requirements for preparing subnational SDG profiles and reports. CBMS generates the necessary data for monitoring the SDGs at the local level including measurement of a MPI while pointing out specific areas for prioritization and program action.
- 2. The CBMS facilitates generation of panel data that can aid monitoring of impacts of programmes on development outcomes over time.
- 3. LGUs play a key role in the localization of the SDGs. In line with this, continued local capacity-building is important for establishing and sustaining databases and monitoring systems that can provide necessary indicators to track SDG achievement at the local level.
- 4. The CBMS can be used as part of local governance diagnostic and assessment tools (such as UNDP's LoGOD and DILG's Seal of Good Local Governance). In particular, the CBMS can provide the data for socio-economic mapping analysis and generation of development outcome indicators that can be used as a measure of impacts of LGU programmes, budget prioritization and programme implementation, particularly in the context of meeting the SDGs.

CASE STUDY 4

RISK-INFORMED PUBLIC INVESTMENT PLANNING IN CAMBODIA AND LAOS⁸³

The unique geographic and climatic conditions of the ASEAN region make it one of the world's most vulnerable regions to disasters caused by natural hazards as well as climate change impact. The region faces risk from earthquakes, volcanic eruptions, tsunamis and forest fires, which take a heavy human toll and cause economic damage.84 These natural disasters are becoming more intense due to climate change and are causing increasing damage every year. More than 50 percent of global disaster mortalities occurred in the ASEAN region during the period of 2004 to 2014. The large-scale damage caused by disasters between 1970 and 2016 cost Asia and the Pacific \$1.3 trillion in assets.85 About 191 million people were displaced temporarily, and disasters affected an additional 193 million people.86 Since 1970, the average number of people killed by disasters has averaged at 43,000 annually.87

Despite this, there has been a paucity of data related to disasters and their resulting economic loss, and the development impact on key sections of the population^{88.} There have been little efforts to systematically analyse disaster data to understand the linkages between development efforts and disasters, as well as the socio-economic impacts of disasters on different sections of the population and sectors. Development decisions (such as where to build a connecting bridge or road or a housing complex, and avoid low-lying areas prone to flooding) have impacts on the exposure and vulnerability of people and assets to risks. Specifically, in areas facing rapid urbanization and industrial development, if

- Integrating risk information into development planning increases the sustainability of development efforts.
- Compilation of all scales of disasters can provide emerging trends and a pattern of events and impact.
- Data (specifically geo-referenced data) can be used by all levels of government to inform public investments but the capacity to collect, analyse and share data among multiple institutions at all levels is vital.
- Specific capacity-development initiatives focusing on cost-benefit analyses of disaster and climate risks are necessary.

risks and protection measures are not taken account, development can take place in hazard-prone areas increasing damage to population and assets.

To support effective and risk-informed decision-making, a strong evidence base with data as well as a multidisciplinary process (involving the scientific community, government and stakeholders from different sectors) to analyse the data and inform decision-making is required. However, limited investment in collecting data and understanding vulnerabilities to disaster is adversely affecting the integration of disaster risk in public investment planning (PIP).

⁸³ This case study is mostly informed by UNDP's Regional Synthesis Report on Risk Informed Public Investment Planning in Cambodia, Laos and Myanmar.

⁸⁴ ASEAN Disaster Risk Management Initiative (2010). Synthesis Report on Ten ASEAN Countries Disaster Risks Assessment. Available at https://www.unisdr.org/files/18872_asean.pdf

⁸⁵ UN ESCAP Asia-Pacific Disaster Report (2017). Disaster Resilience for Sustainable Development. Available at https://www.unescap.org/sites/default/files/1_Disaster%20Report%202017%20Low%20res.pdf

⁸⁶ ASEAN (2016). ASEAN Vision 2025 on Disaster Management. http://www.asean.org/storage/2012/05/fa-220416_DM2025_email.pdf

⁸⁷ UN ESCAP Asia-Pacific Disaster Report (2017). Disaster Resilience for Sustainable Development.

⁸⁸ ASEAN Disaster Risk Management Initiative (2010). Synthesis Report on Ten ASEAN Countries Disaster Risks Assessment.



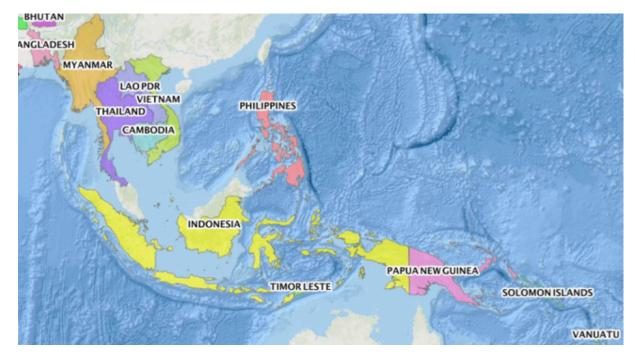


Figure 20. Countries with damages and loss database

IMPORTANCE OF THE LOSS AND DAMAGE DATABASE

The first step to generate information for risk-informed planning and public investment is the establishment of national disaster databases with local resolution. The development of national disaster loss databases represents a low cost and low technology, but very high-impact initiative. Data can help identify areas prone to high risks and inform the need for prioritizing investments in sectors which can reduce risks and losses from potential disasters.

National and local disaster data provide the evidence base for national and local governments to develop disaster risk management applications to support decision-making, such as risk assessment, resources allocation, reporting for indicators, preparedness planning, Early Warning Systems and Public Investment Planning.

The damages and loss database captures several sets of historical data over a long period of time (20 to 30 years or more). The database contains data for a set of parameters for each disaster that has occurred. Information includes:

- Information about occurrences and impacts of disaster events
- Details of events (such as date, location and intensity)
- Population affected (death, injured and affected) by gender disaggregation
- Damages and losses to sectors (e.g. education, roads and health)
- Economic impact (including loss of hectares of crops and livestock)

The disaggregated data are usually entered at the local level to allow temporal and spatial analysis at the local level. These National Disaster Loss and Damage databases provide important data for targets and indicators of Sendai Framework for Disaster Risk Reduction and relevant SDGs.

However, not all countries have a national disaster loss database, and where such exist, geographical coverage of such databases are incomplete due to lack of availability of historical disaster data from reliable sources. Analysing disaster data across countries requires that common definitions and terminologies are used so that data can be compared to derive useful conclusions for policy and decision-making. Globally, 94 disaster databases exist (covering 90 countries and 4 subnational areas) and more countries are in the process of developing such databases.

In addition to the above, base data also includes high-resolution maps, satellite imagery, zonation, boundaries, and various geo-, hydro-, meteorological and climate data.

Compilation of disaster risk and impact information for all scales of disasters is essential to inform risk assessments and future national and subnational planning. Analysis undertaken at provincial, district and subdistrict levels illustrates emerging trends and patterns of events and impacts; it may also serve as an indicator mechanism to monitor the dynamic nature of risk and measure the effectiveness of disaster risk reduction (DRR) interventions.

INTEGRATING RISK INTO PUBLIC INVESTMENT PLANNING

Globally, UNDP has supported more than 35 countries in setting up national disaster loss and damage databases. In the ASEAN region, all countries except Malaysia and Singapore have established a disaster loss database. UNDP has proactively worked with countries in ASEAN in setting up disaster databases, with the first one being in Indonesia in 2009.

In 2015, UNDP and Asian Development Bank (ADB) partnered to support governments in Southeast Asia on the use of climate and disaster risk information (CDRI) in the entire project cycle of public investment projects – "pre-investment" appraisal and selection,

implementation, and post-investment "resilient" operation, maintenance and evaluation. Three countries - Cambodia, the Lao People's Democratic Republic and Myanmar - were initially selected for application of CDRI in PIP cycle. All three had recently established disaster loss and damage information systems: (i) Cambodia's disaster loss and damage information system was launched in 2014 and is hosted by the National Committee for Disaster Management; (ii) the Lao People's Democratic Republic disaster loss database was launched in 2011 and is hosted by Ministry of Labour and Social Welfare;89 and (iii) the Myanmar disaster loss and damage database was launched in 2016 under development by the Relief and Resettlement Department,90 Ministry of Social Welfare, Relief and Resettlement.

UNDP-ADB risk-informed PIP in the road sector

ADB's initiatives in these countries have focused on the reconstruction of roads, including reconstruction after flood damage in 2011 and 2013 in Cambodia. ADB has focused on integrating disaster risk management (DRM) to inform pipeline investments on road maintenance projects, and complement the Department of Road's (DOR) efforts to mainstream DRM in the road sector. In the Lao People's Democratic Republic, the focus was on (i) incorporating road-related data fields of the national disaster loss database into the road maintenance and management systems database of the Department of Roads and Ministry of Public Works and Transport (MPWT); (ii) build the capacity of DOR and MPWT in collecting and analysing disaster impact data for decision-making; and (iii) strengthen coordination between DOR and the Department of Disaster Management and Climate Change, Ministry of Natural Resources and Environment (MONRE).91

UNDP and ADB's partnership leveraged UNDP's ongoing work on national loss and damage databases in the three ASEAN countries. It focused on not only building national database infrastructure, and processes for the flow of risk information

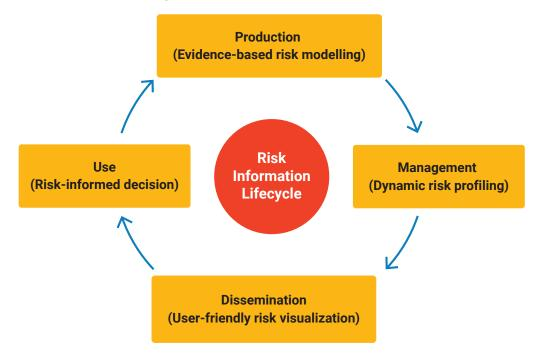
⁸⁹ Earlier it was hosted by the Department of Disaster Management and Climate Change, Ministry of Natural Resources and Environment, now known as the Department of Disaster Management.

⁹⁰ Myanmar Disaster Loss and Damage Database. Available at http://www.mdld-rrd.gov.mm/DesInventar/main.jsp?countrycode=mmr

⁹¹ ADB (2014). Enhanced Use of Disaster Risk Information for Decision Making in Southeast Asia (Financed by the Integrated Disaster Risk Management Fund).



Figure 21. Risk information life cycle



(see Figure 21), but also in building the capacities of different agencies and departments involved in the road sector to interpret and apply CDRI throughout the public investment planning process i.e. appraisal, selection, implementation, monitoring, operation and maintenance.

Collection and integration of road-related disaster data (such as in Cambodia, 10,191 kilometres of roads were submerged during 2000–2014 due to floods or rainwater, 47 percent was damaged and 21 percent was destroyed) into the disaster databases is also critical for other sectors. For instance, in providing and expanding access to social services post-disaster, historical analysis of road damages during disaster is important for transportation planning to ensure access to places where social services are located. In both urban and non-urban areas, analysis of disaster impacts on roads helps in developing plans in upgrading to disaster-resilient roads to ensure non-disruption of activities.

Understanding institutional capacities and public resource allocation for DRM

As part of the initiative, UNDP and ADB also supported DRM Public Expenditure and Institutional Reviews (DRM-PEIR) to understand how budgets and resources are allocated for DRM-related activities. The review showed limited allocation for DRM-specific activities. However, most DRM-relevant expenditure was embedded in infrastructure investment and other activities. The Lao People's Democratic Republic allocated an average of 5.6 percent of total combined ministry and provincial budgets over four years. Most of the budget focused on pre-disaster preparedness, prevention and resilience-building, primarily through capital investment expenditure. 1.6 percent of the DRM budget in the Lao People's Democratic Republic was allocated for awareness and capacity-building, research, early warning systems, and hazard mapping (compared with 1.1 percent in Thailand and 18.3 percent in Viet Nam). Lack of specific investment focused on awareness, capacity-building and research indicates the low priority of DRM in policy, planning and budget cycles.92

⁹² UNDP/ADB DRM Public Expenditure and Institutional Reviews (DRM-PEIR) in the Lao People's Democratic Republic, Thailand and Viet Nam

As the use of CDRI does not only depend on the availability and quality of CDRI data, but also depends on the capacities and resources of receptive public planning institutions at the national, subnational and local levels, more efforts are needed to build institutional capacities to use CDRI data in planning and budgeting cycles.

The institutional review also revealed that the collection of data and DRM responsibilities was spread across several agencies and departments. However, the mechanisms for overall coordination and cooperation in collection, processing and analysis of base data for dynamic disaster risk assessment are not fully established. Furthermore, certain basic and fundamental measures such as systematic environmental or social impact assessment were not undertaken due to costs, except in the Lao People's Democratic Republic where such assessments are obligatory for projects above a certain threshold. However, for the most part, cost-benefit analyses do not cover risk scenarios (i.e. calculating costs and benefits with or without risk reduction measures) due to the costs of undertaking such analysis. The risk assessment costs and measures to reduce risks may add to the overall costs of the projects. This may affect project appraisal and selection and could be bypassed in favour of projects that can be implemented within budget constraints. Lack of awareness and understanding regarding the importance of CDRI in PIP among key ministries is also a factor in not systematically conducting risk assessments.

Building city-level resilience

In addition to the partnership with ADB to put systems in place for systematic integration of CDRI in PIP processes, UNDP has also informed local city-level resilience efforts. With more people moving to cities, the impact of disasters on cities' populations and assets is expected to be much higher. While a few subnational loss and damages databases exist, a national loss and damages database would contain geo-referenced base data which can be used by local government to integrate risk into their planning processes and strengthen city resilience.

However, issues exist around the availability and applicability of the data. Local and city governments can also support local-level data collection on climate change and disaster patterns to complement and add to the data of the national loss and damages database to make it more useful for local development planning. UNDP, in partnership with ICLEI, has worked with different cities, including Kampong Cham and Prey Veng in Cambodia, to support identification of disaster trends, and analyse the potential implications of the disasters on urban systems such as water, health, transport and food supply. The impact of disasters could include loss of connectivity or access, water contamination, and exposure to vector-borne and communicable diseases among others. In addition, the challenges faced at the national level in using CDRI - such as coordination and capacity issues - are also pronounced at the city level. Based on this analysis, support was provided to develop city-specific Disaster Risk Reduction - Climate Change Adaptation (DRR - CCA) action plans. Implementation of these action plans needs to be further supported.

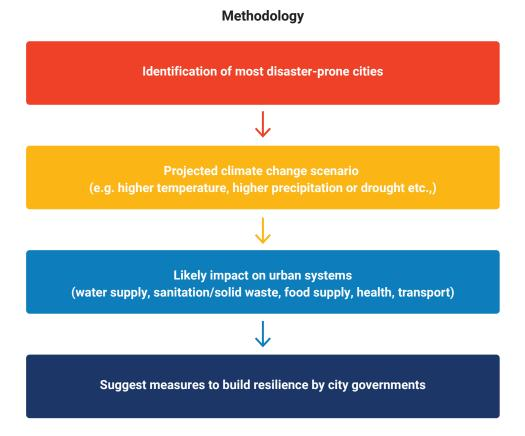
CONSTRAINTS AND ENTRY POINTS FOR INTEGRATION OF RISK INFORMATION IN PIP AND STRENGTHENING RESILIENCE

The 2030 Agenda is closely linked with the Sendai Framework for Disaster Risk Reduction 2015-2030. The 2030 Agenda recognizes the importance of disaster risk reduction to achieve sustainable development. DRR is a core development strategy for building resilience of people, communities and economies from the impact of disasters, and is reflected in 25 targets across 10 of the 17 SDGs.93 The targets range from building resilience of poor people (goal 1), to mainstreaming DRR and climate adaptation into agriculture sector planning and investments in order to promote resilient livelihoods, food production and ecosystems (goal 2), to building and upgrading education facilities and ensuring healthy lives (goal 4), to building resilience infrastructure (goal 9), and improving the resilience of cities, and specifically the urban poor (goal 11), among others.

UN Office for Disaster Risk Reduction (2015). Disaster Risk Reduction and Resilience in the 2030 Agenda for Sustainable Development. Available at https://www.unisdr.org/files/46052_disasterriskreductioninthe2030agend.pdf



Figure 22. Strengthening city resilience



UNDP support to ASEAN countries in DRR, in partnership with other organizations such as ADB and ICLEI, has exposed several constraints in integrating CDRI in PIP at national and local levels, affecting efforts to strengthen resilience and achieve sustainable development. These constraints include:

- a. A lack of a legal framework and guidelines: Despite countries adopting strategies and plans on disaster risk management, the focus continues to remain on post-disaster responses than on mitigation. Performance indicators related to DRR and climate change are yet to be adopted. Both national and local guidelines to ensure construction quality (including in the road sector) does not highlight the integration of CDRI into the PIP process.
- **b.** Limited capacity for planners, and commitment of responsible ministries and agencies: Key ministries and agencies at national and local levels have limited understanding of the importance of

integration of CDRI into PIP, and are unfamiliar with methods to mainstream DRR/CC into policy planning.

- c. Gaps in data collection: The data sets of loss and damages databases are far from complete and systematic. The resolution of the geospatial data remains coarse. Risk profiles still lack monetary valuation. To date, CamDi (Cambodia loss and damages database) records only data on losses and damages to the transportation sector and there is a need to also record disaggregated data for other key sectors.
- **d.** National budget constraints: Often, integrating CDRI into PIP is seen as more costly, adding to project budgets, which makes it difficult for them to be selected for implementation.
- **e.** Accountability in the use of allocated budgets for DRR activities: One of the key constraints is accountability on how the budget is used.

Oversight institutions (including audit institutions) have limited understanding and capacity to monitor the performance of responsible agencies and departments and hold them to account.

Entry points

To fully mainstream the use of CDRI into PIP processes, a multilayered cross-sectoral governance approach is required. This would allow for clear allocation of functions, roles and responsibilities across different institutions (from the national to subnational to local level), as well as support strengthening of institutions' capacities (including financial capacities) to integrate CDRI in PIP. Furthermore, this would allow for engagement with other local organizations and draw on local knowledge of disaster risks.

More specific entry points include:

 Engaging relevant ministries and agencies at the national level to set indicators to evaluate the performance of relevant line ministries and agencies on the integration of DRR and climate change issues.

- Improving guidelines and codes for infrastructure development (such as roads) and building construction and enforcing the use of codes for all projects.
- Providing training courses on DRR and climate change-based cost-benefit analyses at all levels of government.
- Working with oversight institutions (i.e. audit institutions and anti-corruption agencies) to ensure that disaster risk and climate risk-resilient projects are approved and implemented.
- Strengthening partnerships with the private sector, specifically around data innovation and the use of new technologies to improve quality of the loss and damages databases and use of relevant information for planning and land use.

CHAPTER V



STAKEHOLDER ENGAGEMENT FOR LOCALIZING SDGs



OVERVIEW OF CURRENT CHALLENGES AND MEASURES TAKEN

The term "stakeholder" encompasses a range of actors – including civil society, the private sector (ranging from micro-enterprises to cooperatives and multinationals), academia, philanthropic organizations, research foundations and technical experts. It also includes one of the key focal points of the agenda: the people, and specifically those who are vulnerable and "whose needs are reflected in the Agenda". They include: all children, youth, persons with disabilities (of whom more than 80 percent live in poverty), people living with HIV, older persons, indigenous peoples, refugees and internally displaced persons and migrants.

The "means of implementation" section of the 2030 Agenda elaborates on the ways and means to achieve it. The 2030 Agenda recognizes that no single government or actor can achieve the scale and ambition of the SDGs. Rather, it calls for "intense global engagement" and collaboration between governments, the private sector, civil society, the UN system and other actors to mobilize resources and develop and implement strategies for achieving the SDGs. In other words, stakeholder engagement is not about different actors passively providing input into development strategies but about strengthening mechanisms (both formal and informal) for coordination and collaboration among the various stakeholders for problem-solving and decision-making. It is also about enabling stronger public oversight, transparency and accountability of governments and service providers on their impact on sustainable development. As the closest level of government to the people, local and subnational governments are uniquely placed to engage with different stakeholders in local development processes, including localizing and achieving the SDGs.

CURRENT CHALLENGES

While there is broad recognition of the value of stakeholder engagement, there are several challenges that countries in ASEAN face:

• The paradox of civic space

Similar to the private sector, civil society organizations are comprised of a range of organizations that vary in size, focus, representation and ideology. They serve as an *intermediary* representing their interest groups in front of governments, other decision makers, and more generally to the broader public. CSOs serve as the voice of the groups that they represent. Civic space refers to the enabling environment within which CSOs operate. Over the last few decades, CSOs have become more active and representative, including in the ASEAN context.

Though the constitutions of ASEAN countries guarantee freedom of association and expression, translating that into laws and regulatory frameworks, and the application of the laws, varies greatly. In general, civic space has become more restrictive in recent years. ⁹⁶ This is due to inconsistent and ambiguous laws, restrictive provisions, state discretion in their implementation, lack of redress due to weak judicial or administrative oversight, and the high costs borne by CSOs to comply with the laws. ⁹⁷

But at the same time, countries are actively engaging with civil society and citizens in designing and delivering policies and public services. Indonesia and the Philippines are part of the Open Government Partnership and develop public policies and programmes with active input from civil society. Moreover, the rapid evolution of information communication technology (ICT) is changing the very nature of public engagement in Asia. Micro-blogging and social media spaces are serving as a platform for

⁹⁴ UN (2015). Transforming our world: the 2030 Agenda for Sustainable Development. A/RES/70/1. Available at http://www.un.org/ga/search/view_doc.asp?symbol=A/RES/70/1&Lang=E

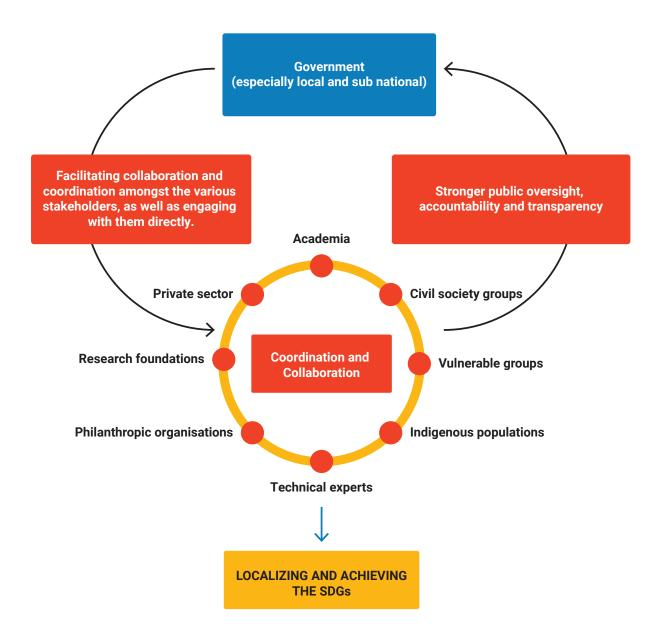
⁹⁵ Ibid.

⁹⁶ See International Center for Not-for-Profit Law (ICNL). "Civic Freedom Monitor: Association of Southeast Asian States". Available at http://www.icnl.org/research/monitor/asean.html

⁹⁷ Sidel, Mark (2015). "Civil Society Regulation and Space in Asia: Discussion Paper for the Roundtable Discussion on Working Together to Address Civic Space in Asia and the Pacific", Bangkok, 10–11 August 2015. Available at http://www.chinadevelopmentbrief.cn/wp-content/uploads/2015/11/Mark-Sidel-Discussion-Paper-Civil-Society-Regulation-and-Space-in-Asia2.pdf



Figure 23. Implications of stakeholder engagement



people to come together around shared ideas and are shaping public discourse even in heavily regulated environments. However, these new channels of participation are not accessible to everyone, due to the existing digital divide (See Chapter VI).

Governments across the region have also taken measures to increase people's access to information and participation (see Box 8 on Khoun Community Radio). To increase the public sector's accountability, governments at the local and national level have established complaints and grievance redress mechanisms. Citizens' feedback mechanisms, such as the PAPI index in Viet Nam (see Box 9), are informing efforts to improve public sector efficiency.

This inconsistency between the legal and regulatory framework, and measures to encourage civic engagement in policy processes affects the localization and achievement of the SDGs. Without the guarantees offered by an enabling legal and regulatory framework, voices representing different sections of society may be not heard in decision-making processes. Further, as mentioned in Chapter I, mechanisms should be put in place to translate the multitude of views and demands into coherent policies that promote sustainable development for all.

At the regional level, the main forum for civil society engagement with the ASEAN process is the ASEAN Civil Society Conference-ASEAN Peoples' Forum (ACSC-APF), established in 2005. ACSC-APF constituents range from the urban poor and indigenous peoples to migrants and persons with disabilities. However, according to ACSC-APF, engagement with ASEAN remains at the surface level. The forum calls for a stronger engagement with ASEAN to make it more people-centric.98

Engaging young people

While youth organizations and youth-led organizations are part and parcel of the wider civil society, they warrant a specific attention as a demographic group. Young people - in developing and developed countries - have inherited the development challenges facing the world. The impact of not addressing these challenges and promoting sustainable development will have stronger impacts on young people and children than other demographic groups. Echoing this belief, youth are given specific recognition in the 2030 Agenda, and both explicit and implicit references to youth are found throughout the 17 SDGs. Young people are recognized as agents of change and are seen as the driving force for achieving the SDGs, and ensuring a world fit for future generations - but only if they are provided with the skills and opportunities needed to reach their potential, support sustainable development and contribute to peace and security.99

There are about 213 million youth (aged between 15 and 34) in ASEAN countries. The youth population is expected to peak at just over 220 million in 2038.100 However, spaces for young people's participation are limited. The 2014 survey by the Asian Barometer concluded that there is an untapped potential for youth engagement in political processes, and consequently in local development processes. Nearly half of all the young people surveyed showed an interest in politics. Young people lacked adequate social capital (including belonging to networks and membership in formal organizations) to engage in mainstream processes. Yet they demonstrated a preference to engage through different processes (through lobbying and activism) rather than elections.101

⁹⁸ Tadem, E.C. (2017). New Perspectives on Civil Society Engagement with ASEAN. 12 July. Heinrich Boell Stiftung, Southeast Asia. Available at https://th.boell.org/en/2017/07/12/new-perspectives-civil-society-engagement-asean

⁹⁹ World Economic Forum. Why young people are key to achieving the SDGs. Available at https://www.weforum.org/agenda/2016/09/why-young-people-are-key-to-achieving-the-sdgs/

¹⁰⁰ ASEAN (2017). First ASEAN Youth Development Index. Available at http://asean.org/storage/2017/10/ASEAN-UNFPA_report_web-final-05sep. pdf

¹⁰¹ UNDP (2014). Youth and democratic citizenship in East and South-East Asia: Exploring the political attitudes of East and South-East Asian youth through the Asian Barometer Survey – Summary report. Available at http://www.asia-pacific.undp.org/content/rbap/en/home/library/democratic_governance/youth-n-democratic-citizenship-east-n-se-asia.html



This preference has a significant implication on young women's political participation – as they face significant hurdles to participate in informal processes. More young women showed a preference to participate in formal processes, such as elections, than young men. Further, young people with more education and better access to internet were able to engage compared to those without. This means that young people without appropriate resources (such as education and digital access) are unable to engage in decision-making processes in the same way as their better-off counterparts. 102

For SDG localization, tackling the various challenges related to youth engagement is essential for making gains not only related to youth employment and education, but in guiding young people to shape the development agenda of the future.

Engaging the private sector

The significance of engaging the private sector to achieve sustainable development became evident during the implementation of the Millennium Development Goals. Businesses provide 60 percent of the Gross Domestic Product, 80 percent of capital flows and 90 percent of jobs in developing countries.¹⁰³ ASEAN is home to 227 of the world's largest companies and if the countries are considered as one is the seventh-largest host of such companies.¹⁰⁴

Thus, without the engagement of the private sector, efforts to address poverty, promote inclusive development and address climate change will not be viable. Recognizing the vital role of the private sector, the 2030 Agenda explicitly urges engagement with the private sector to create "shared value" (profits and positive development results) and "shared

responsibility" to achieve the SDGs. It calls for more Public–Private Partnerships (PPP) for providing services, and for leveraging the private sector's skills, resources, and inclusive and innovative approaches to create opportunities for sustainable development. Specifically, at the local level, private sector involvement can go beyond service delivery, and can reshape business practices to improve the environment and promote inclusive development.

ASEAN countries have taken steps to engage with the private sector and carve out a role for business to contribute to sustainable development both at the country and regional levels. This engagement is not only limited to shaping economic policies but also includes informing governance and regulatory frameworks to promote greater transparency and accountability.

However, barriers such as regulatory environments, lack of information and a lack of systematic publicprivate sector collaboration is preventing the wider engagement of businesses in responding to the SDGs. Further, similar to other countries, there is a disconnection between how businesses and the private sector plan to contribute to the SDGs and to local priorities. This, in turn, could affect sustainability investments.¹⁰⁵ In addition, to fully capture the development impact of the private sector, businesses must measure their impact beyond business metrics and quarterly profits, and include SDG parameters¹⁰⁶ to understand additional value creation, markets (such as new services created for poorer people), and social impact, and as well as promoting human rights.

For a broader discussion on financing for SDGs, see Chapter V.

¹⁰² Ibid.

¹⁰³ Global Partnership for Effective Development Co-operation. Private Sector Engagement Through Development Co-operation: Creating Shared Value for business and development to reach the SDGs together. Available at http://www.oecd.org/dac/effectiveness/GPEDC_Private_sector_engagement_flyer.pdf

¹⁰⁴ McKinsey & Co (2014). Understanding ASEAN: Seven things you need to know. Available at https://www.mckinsey.com/industries/public-sector/our-insights/understanding-asean-seven-things-you-need-to-know

¹⁰⁵ World Economic Forum (2018). Can South-East Asia meet global sustainability goals? Available at https://www.weforum.org/agenda/2018/01/southeast-asia-sustainable-development-goals/

¹⁰⁶ Ibid.

MEASURES TO SUPPORT STAKEHOLDER ENGAGEMENT FOR THE SDGS IN ASEAN

ASEAN and its member states have adopted a range of strategies to facilitate diverse stakeholder engagement in prioritizing and achieving the SDGs. For instance, Indonesia has recognized the importance of multi-stakeholder engagement and has established the SDG Philanthropy Platform – a vehicle for catalysing multi-stakeholder partnerships for the SDGs.

In addition, there are several citizen-led initiatives. A new youth-led network, 2030 Youth Force, was established by 19 young people in 2016 with support from UNDP. The country chapters are fully youthled and aim to raise awareness and empower youth to effectively engage with the SDGs. Five countries in ASEAN - Cambodia, Indonesia, the Philippines, Thailand and Viet Nam - have a 2030 Youth Force Chapter. These chapters have been instrumental in bringing diverse groups such as persons with disabilities and the lesbian, gay, bisexual and transgender (LGBT) community to engage around the SDGs. In the Philippines, the 2030 Youth Force uses both offline and online (including through the University of the Philippines's online TV platform) activities to raise awareness among young Filipinos. The "OnTheWheels" SDG Caravan focuses on "bringing" the SDGs to young people at the local level (including campus road shows) in key locations in the Philippines. Through the caravan, young people are encouraged to develop and incubate ideas and solutions to address local sustainable development challenges. Local governments are better placed to support civil society and youth engagement, provided that appropriate mechanisms for such engagement are supported and sustained.

Apart from citizen-led initiatives, the participation and collaboration of the private sector is crucial to the creation of a strong foundation for the establishment of the ASEAN Economic Community (AEC). ASEAN has adopted a revised Rules of Procedures for Private Sector Engagement to ensure more effective Public-Private Sector Engagement. The ASEAN Business Advisory Council, the peak private sector body, takes the lead in coordinating inputs from established business councils and entities in their interactions with various ASEAN sectoral groups, and supports the

implementation of initiatives under the sectoral work plans. The objective is to move beyond initiatives supported through corporate social responsibilities and develop stronger public-private partnerships. ASEAN is also promoting business integrity and has adopted a regional strategy on business and human rights in line with the UN Guiding Principles on Business and Human Rights.

RECOMMENDATIONS

- Support the strengthening of enabling environments at the national and regional levels for stronger engagement of civil society organizations
- Support the capacity development of CSOs (including women and youth organizations) to participate in the prioritization and implementation of the SDGs (including through innovation solutions)
- Understand and develop special measures to support women's and girls' engagement in the SDGs
- Support businesses to use an SDG lens to measure their contribution to positive development results
- Create platforms to support stronger engagement between stakeholders at the local level.

CASE STUDIES

The two case studies presented in this section show how countries have supported engagement of different stakeholders to inform policies, and influence development of solutions for achieving the SDGs.

The Viet Nam case study highlights strategies adopted by Ho Chi Minh City to promote youth engagement to achieve the SDGs.

The case study from Thailand showcases how engagement with the private sector can inform stronger policy frameworks, including for addressing corruption and promoting integrity.



COMMUNITY RADIO: FROM RIPPLES TO WAVES, HOW ACCESS TO INFORMATION HAS CHANGED COMMUNITIES IN THE LAO PEOPLE'S DEMOCRATIC REPUBLIC

In the Lao People's Democratic Republic, a landlocked country in Southeast Asia with a population of 6.5 million people, 63 percent of the population lives in rural areas. The population is diverse, and 44 percent of the population is comprised of non-Lao ethnic minorities that speak local languages (such as Hmong and Khmu). With 80 per cent of the country in hilly and mountainous terrain, many rural areas are remote and difficult to reach. As a result, despite rapid economic growth in recent decades, the rate of poverty reduction is four times slower in rural areas than urban centres, and rural areas lag behind on socio-economic development indicators such as health and education.

The government of the Lao People's Democratic Republic, in collaboration with UNDP, aimed to find an effective way of reaching rural communities that were isolated by geography and language differences. In 2006, the Ministry of Information, Culture and Tourism worked with UNDP to develop the Community Participation and Communication Support Programme and facilitate a year of community training in Khoun District, one of the poorest districts in the country. With new resources and capabilities, members of the Khoun district started a local radio station to provide communities access to critical information. Khoun Radio was established in 2007 with the support of UNDP Lao PDR. The main objective of the project was to improve access to information and the voice of poor rural people, especially those from non-Lao Loum ethnic groups, women and disabled people. It provided information that was relevant to the community in the local languages (Hmong, Khmu and others) - from new agriculture methods to health awareness-raising and education. The station was supported by local volunteers and with the engagement of the local community.

Within the first six months of operation, Khoun Community Radio received over 7,000 on-air telephone calls from listeners. Volunteers at the community radio were enthusiastic about the positive response. "Receiving all these calls made me understand that every word of a broadcaster can inspire listeners. It is so important that I speak to them in their own language! The community radio has changed my life, from someone who felt they had nothing to contribute, to a person with useful knowledge," said Community Radio volunteer Seuth Maninta.

As communities received more information, in the development participation implementation of local projects, such as adopting sustainable agriculture practices, and mother and child health promotion projects also increased. Rural villagers were able to shape local priorities, and Khoun district has since enjoyed significant socio-economic progress. Vaccination rates increased by 50 percent, and the number of women using health facilities during pregnancy increased by 70 percent, according to a 2017 Listeners' Survey. The Khoun Community Radio station's volunteers were awarded a labour medal by Lao Prime Minister Thongsing Thammavong in 2012, who also acknowledged their contribution to natural disaster preparedness and recovery.

Following the success of Khoun Community Radio, UNDP supported the government in launching 7 additional community radio stations broadcasting in 11 languages, reaching close to 300,000 people including from ethnic groups in rural and remote areas. Over 250 local volunteers, including 113 women, have become agents of change, actively sharing information to improve lives and strengthen communities across the districts.

Box 8

COMMUNITY RADIO... [CONTINUED]

For instance, Lakhonepheng Community Radio was established in 2015; its basic education programme by volunteer Mouddal, who is a teacher at the local school, reaches more than 45,000 people – most of them struggling to access rudimentary education.

The community radio initiative has also deepened partnerships between local communities and the public sector, as more communities are able to use the radio to articulate their needs, and programmes were developed to address them. In return, the radio station was used by local governments to raise the awareness of the local population on resources available to them, thus enabling wider access to basic services in the rural areas

The station is a platform for community members to engage in issues that are most pertinent to the district. The radio station gives local ethnic groups a sense of participation, empowerment and community ownership, allowing them to shape the development of their local districts, while acquiring new skills in broadcasting, production and journalism. The project illustrates the power of giving people access to information in order to secure better life outcomes and building sustainable futures.

Source: UNDP Lao PDR (2016). Community Radio in Laos: Trustworthy technology offers new hope for Laos' poorest communities. Available at https://undplaopdr. exposure.co/community-radio-in-laos Box

CITIZENS' EXPERIENCE INFORMING PUBLIC SECTOR PERFORMANCE: THE CASE OF VIET NAM

The Viet Nam Provincial Governance and Public Administration Performance Index (PAPI), published annually since 2009, provides extensive coverage of citizens' experiences and satisfaction with public services. The philosophy behind PAPI's monitoring approach is that citizens are the "end-users of public administrative services" and thus can assess governance and public administration in their localities, and support the state to become more people-centric, and meet citizens' expectations. PAPI's objective is to a) create constructive competition and promote learning among local authorities; and (b) enable citizens to benchmark their local government's performance and advocate for improvement.

PAPI covers 8 dimensions that are constructed from 28 sub-dimensions, more than 120 indicators and more than 550 substantive questions about Viet Nam's policy matters. The six dimensions are: 1. participation at the local level; 2. transparency in decision-making; 3. vertical accountability; 4. control of corruption in the public sector; 5. public administrative procedures; 6. public service delivery; 7. environmental governance, and 8. e-governance. PAPI captures both the percentage of users satisfied with public services, and the quality of the services. The public services provided by local governments included in the survey are: administrative services (certification, construction permits, land tenures and personal documents), health care, health insurance, primary education, water supply, solid waste collection, and access to electricity.

Started as a pilot programme in 3 provinces, from 2011 onwards PAPI has been conducted in all 63 provinces, covering 207 districts, 414 communes and 828 villages. To date, PAPI has captured and reflected the experiences of 117,363 citizens. In 2018, the eighth nationwide survey for PAPI collected data from 14,304 citizens who were randomly selected and who are a representative sample of different demographic groups across the country.



PAPI is jointly conducted by the Center for Community Support and Development Studies and UNDP, with the close partnership and support of the Viet Nam Fatherland Front. The firm Real-Time Analytics (RTA) has been part of the PAPI Consortium since 2015, providing technical platforms for PAPI data collection. The project is supported by a high-profile National Advisory Board.

All the 63 provinces have convened diagnostic workshops to respond to PAPI results, 60 of them have action plans to improve local governance performance, and many provinces have passed directives to respond to and monitor PAPI findings. The central government has also instructed some provinces to use their socioeconomic development plans to respond to PAPI findings.

PAPI shows several interesting trends related to political participation, control of corruption in the public sector, use of digital services and even implementation of key laws such as the revised Land Law in 2013. The largest increase was in the proportion of citizens reporting that local projects were monitored by Community Investment Supervision Boards: the rate surged from 21 percent in 2016 to 38 percent in 2018. A higher proportion of citizens also reported having a second candidate to choose from in village head elections – up from 42 percent in 2016 to 53 percent in 2018.

The most striking finding was a remarkable narrowing of the gender gap in land use titling: in 2016, 18 percent fewer women in rural areas reported having their names on land use certificates compared to men, but in 2018 the difference fell by half to 9 percent. Citizens reported improvements in both their perceptions and personal experiences of corruption. Only 14 percent of those surveyed searched for information about policies and laws. Within this 14 percent, only 1 in 4 people used online websites or portals. The two most crucial factors

influencing the frequency of using online government services were educational background and gender – the higher the level of education, the higher the use of the online government portals. Meanwhile, men were more likely to use the internet to look for policies and laws than women.

PAPI is also a source for gauging public opinion on the most important issues facing the country. Poverty was the most important issue for citizens, followed by economic growth and jobs. Concern about the environment has risen in importance since 2015, and in 2018 it was found that all Vietnamese citizens, but particularly highly educated ones, are unwilling to sacrifice environmental protection for economic development.

Source: The Viet Nam Provincial Governance and Public Administration Performance Index. Available at http://papi.org.vn/ eng/

CASE STUDY 5

SUPPORTING YOUTH-LED SOLUTIONS FOR THE SDGs IN HO CHI MINH CITY, VIET NAM

Viet Nam has the fastest growing middle class in South-East Asia. The World Bank has ranked it 78th in its "ease of doing business index" and many young Vietnamese go to study abroad and return with valuable entrepreneurial knowledge and new ideas. The estimated number of start-ups in Vietnam fluctuates between 1,400 and 3,000, making the country the third-largest ecosystem in South-East Asia. In 2018, investments in Vietnamese startups reached US\$889 million, nearly triple the deal value compared to US\$291 million in 2017.

Despite this growth, Viet Nam faces many challenges which threaten the country's continued development, including income inequality, the effects of climate change and rapid urbanization.

Of the population of Viet Nam, 27.7 percent is aged between 16 and 30 years. This places the young people of Viet Nam right at the centre of efforts to achieve the SDGs. Development partners, start-up ecosystem builders and government agencies in Viet Nam have recognized the huge potential in the emerging start-up scene to help find market-based solutions to achieve the SDGs. Empowering young people to develop SDG solutions through new social impact start-ups can ensure young people are given a platform to innovate, provided with a safe space to fail, create secure employment for themselves and others, and ultimately fulfil their role as partners in achieving the SDGs. Indeed, a social impact startup's fundamental characteristic of creating a societal impact or benefit makes it a de facto partner in achieving the SDGs.

Key to achieving this in Viet Nam is through providing targeted support for young people to develop new ideas, create sustainable business models that have social impact, provide mentorship for young entrepreneurs, and establish and scale up their start-ups. However, the main challenge is in fostering a culture of innovation and creativity among young people. According to the Global Entrepreneurship Monitor Report for 2017/18, Viet Nam ranked 15 out of 54 countries for "entrepreneurial spirit" but placed 48th out of 54 countries for innovation. 108 Furthermore, although the Vietnamese start-up ecosystem is larger in terms of volume of start-ups than other markets in South-East Asia, the levels of investment into Vietnamese start-ups is less when compared with Malaysia or Thailand. Thus, more work is needed to build a culture of innovation in Viet Nam, to develop the types of ideas that attract large international investment into the country, and help support impact start-ups to scale up. In addition, young people require appropriate skill sets for adapting and innovating in the 21st century job market.

The SDG Youth Survey for Viet Nam 2018, led by UNDP, the Ministry of Planning and Investment, and the Centre for Sustainable Development Studies (CSDS), revealed that young people in Viet Nam were most concerned about achieving SDG 4 on Quality Education.¹⁰⁹ Young people are becoming increasingly conscious of the importance of developing key 21st century skills, such as innovation, critical thinking and collaboration. They are also aware of the importance of using techniques such as human-centred design thinking for addressing pressing social and environmental issues.

¹⁰⁷ Investments in Vietnamese Startups Tripled in 2018, Vietnam Briefing (January 2019):

¹⁰⁸ Available at http://www.gemconsortium.org/report: https://www.vietnam-briefing.com/news/investments-vietnamese-startups-tripled-2018.

¹⁰⁹ CSDS, SDO – MPI and UNDP (2018). Viet Nam Youth Survey on the Sustainable Development Goals. Available at https://www.undp.org/content/dam/vietnam/docs/Publications/SDG%20Youth%20Survey%20CHUAN.pdf



To foster young people's talent and skills development, the government issued Decision 1665, which mandates integrating innovation and entrepreneurship into the public education system. CSOs are supporting these efforts through their own initiatives, such as the SOIN programme from the Centre for Social Initiatives Promotion (CSIP) and the Viet Nam student start-up challenge run by the Centre for Social Innovation and Entrepreneurship (CSIE).

HO CHI MINH CITY'S SUPPORT FOR SDG-ORIENTED SOCIAL ENTREPRENEURSHIP

In May 2016, the Government of Viet Nam issued Decision No. 844 on "Support to the National Innovation Startup Ecosystem by 2025". This national policy is implemented at the city level by the Department of Science and Technology (DOST) of Ho Chi Minh City through a programme of action on "supporting small and medium enterprises' innovation, enhancing competitiveness international integration". The Saigon Innovation Hub, or SIHUB, was set up under DOST, with support from the Asian Development Bank. SIHUB brings together key players in the start-up ecosystem, by acting as a connection point for the start-up community of HCMC. SIHUB focuses on sharing experiences, knowledge and data to promote connection and cooperation between members in the start-up ecosystem.

SIHUB plays a key role in implementing Goal 8, Target 2 of the Viet Nam Sustainable Development Goals (VSDGs), as outlined in the SDG Action Plan for Viet Nam, namely to "build and develop a national innovation and creativity system", and Goal 9 of the VSDGs, to "encourage creativity and innovation."

SIHUB is empowering young people as partners in achieving the SDGs, as well as finding innovative SDG solutions, at both the early ideation and incubation stages of start-up development. SIHUB achieves this through two complementary approaches: first, by skilling up young people on social innovation

and entrepreneurship, and second, by providing mentorship and support for early stage impact start-ups to grow their business and strengthen their social impact. Towards this end, SIHUB has partnered with several organizations to develop specific programmes. These are:

1. Social innovation and entrepreneurship skilling for young people

SIHUB UNICEF UPShift Programme

The UPShift Programme was started in 2017 in collaboration between UNICEF and SIHUB in an effort to empower young people in HCMC, from ages 16 to 24, to develop innovative solutions to challenges faced by them and their communities. The programme works with young people to develop skills in entrepreneurship, design thinking, social innovation and other key 21st century skills. Participants receive mentorship from experienced entrepreneurs on scaling up their ideas, where they also get a chance to pitch their idea to a panel of experienced judges. The programme has a strong focus on inclusion, working closely with young persons with disabilities and young persons from lower socio-economic backgrounds. The main objective of the programme is less about the ideas that get developed by young people and more about empowering young people to take the lead in finding solutions for social challenges, and giving them the skills to collaborate with others to design sustainable and effective solutions in the future.

SIHUB UNICEF Child-friendly Smart City Programme

SIHUB, UNICEF and the HCMC Department of Architecture and Planning launched a summer programme consisting of 11 creative thinking workshops to engage 275 children from 8 to 14 years old to design and plan for smarter and more child-friendly areas of Ho Chi Minh City. The programme called "Children Innovate: A Smart and Child-friendly City" will be facilitated by Arkki – School of Architecture for Children and Youth and will also involve vulnerable and disadvantaged children.

¹¹⁰ Government of Viet Nam (2017). The National Action Plan for the implementation of the 2030 sustainable development agenda. Available at http://www.un.org.vn/en/publications/doc_details/543-the-national-action-plan-for-the-implementation-of-the-2030-sustainable-development-agenda.html

Participating children will use basic urban planning materials such as clay and wood, as well as the computer programs SketchUp and HoloLens to develop and express their ideas. Overall, they will learn about design principles, design thinking, architecture and urban planning and build 21st century skills through hands-on activities and work in project teams. In October 2018, a week-long exhibition will be organized at Saigon Innovation Week to showcase the ideas and projects of the children to urban planning experts, decision makers and the public.

SIHUB UNDP Youth Co:Lab

SIHUB partnered with UNDP Viet Nam for the Youth Co:Lab (YCL) initiative to be rolled out in HCMC, coled by Citi Foundation and the Ministry of Science and Technology. The initiative seeks to strengthen the social innovation and impact start-up ecosystem in Vietnam by facilitating communication, collaboration and capacity-building between youth, government, the private sector, social enterprise, academia and other stakeholders, on solving the challenges which none of them can effectively tackle alone. YCL in HCMC focused on two main activities:

HCMC Impact Startup Diagnostic Event (22 June at SIHUB): This was a dialogue among key start-up ecosystem builders in HCMC on fostering impact start-ups to achieve the SDGs in Viet Nam. The event brought together different stakeholders to provide a platform for consultation to better coordinate and advance the impact start-up ecosystem, including participants from government, the private sector, development sector, academia, impact investors and youth entrepreneurs. At the end of the event, participants took part in an interactive session on diagnosing the impact start-up ecosystem in Viet Nam and explored developing a coordinated strategy on how to grow it in HCMC.

HCMC Training on Social Innovation and Entrepreneurship (23 and 24 June at UP Coworking Space): 40 young people were selected through a competitive application process to join the training. Participants were taken through training on innovation, design thinking, 21st century skills development, SDG entrepreneurship and developing an impact start-up. The main objective of the training

was to motivate, inspire and offer practical support to young social innovators and entrepreneurs on taking important first steps in developing an idea into an impact start-up. The training had a strong focus on inclusion of marginalized youth, including the participation of young persons with disabilities, LGBTI youth, young ethnic minority persons and rural youth. One deaf participant, speaking through a sign language interpreter, commented that she felt her "voice was heard" during the training and she also felt a strong connection to the hearing participants, which she rarely experiences.

2. Support for early stage impact start-ups

a. SDG Challenge 2017 (July 2017-November 2018):

UNDP partnered with HATCH! Ventures, a business incubator, and the World Federation of United Nations Associations, to lead a series of introductory and training workshops on SDG entrepreneurship for 150 young entrepreneurs and innovators in the country's three largest cities in July 2017, including in Ho Chi Minh City.

Marginalized youth represented 42 per cent of youth at the training. Out of 88 participants, the training included 9 young ethnic minority persons, 12 LGBTQI youth, 16 young persons with disabilities, and 2 young persons living with HIV.

Some of the best start-up ideas pitched at the trainings were submitted to Viet Nam's flagship SDG business innovations competition, the SDG Challenge 2017. From over 200 applications, 4 were chosen for seed funding worth over US\$85,000 and a 12-month incubation and acceleration programme. The ideas represent creative and potentially powerful strategies to reduce plastic water bottle consumption, enable communication between people with and without hearing disabilities, extend IT training and decent work for persons with disabilities, and deploy wind turbines so that lower-income households can enjoy clean and affordable energy.



SIHUB partnered with UNDP and HATCH! to host the semi-final of the SDG Challenge in HCMC, where over 30 impact start-ups pitched to a panel of judges, with 4 selected to join the final. SIHUB supported the final event, as part of Saigon Innovation Week at the HATCH! Fair in HCMC.

Of the four finalists, "Save Your Ocean" was the only winning start-up from HCMC selected to receive funding and take part in the incubation programme. Save Your Ocean uses Near Field Communication (NFC) technology to allow persons to refill their water bottles through a network of smart water refill stations at convenience stores across HCMC. The NFC sticker allows for quick and easy refills, while deducting a small amount of money from a prepaid account. One water refill station can help save up to 60 plastic bottles of water, with the aim of reducing plastic bottles that get into our oceans. Viet Nam is now among the worst five countries in the world for plastic pollution in oceans. The start-up is aiming to address SDG 12, to reduce plastic production and consumption, and SDG 14, to protect our marine life. Save Your Oceans is currently in discussions with the 7/11 convenience store franchise and the HCMC local government to scale up the idea. UNDP have supported Save Your Ocean to exhibit their idea at the Youth Co:Lab in Hanoi and HCMC, during the visit of the UNDP Administrator to Viet Nam, at the Sixth Assembly of the Global Environment Facility (GEF), and at the Forum on Youth Leadership, Innovation and Entrepreneurship, in Beijing.

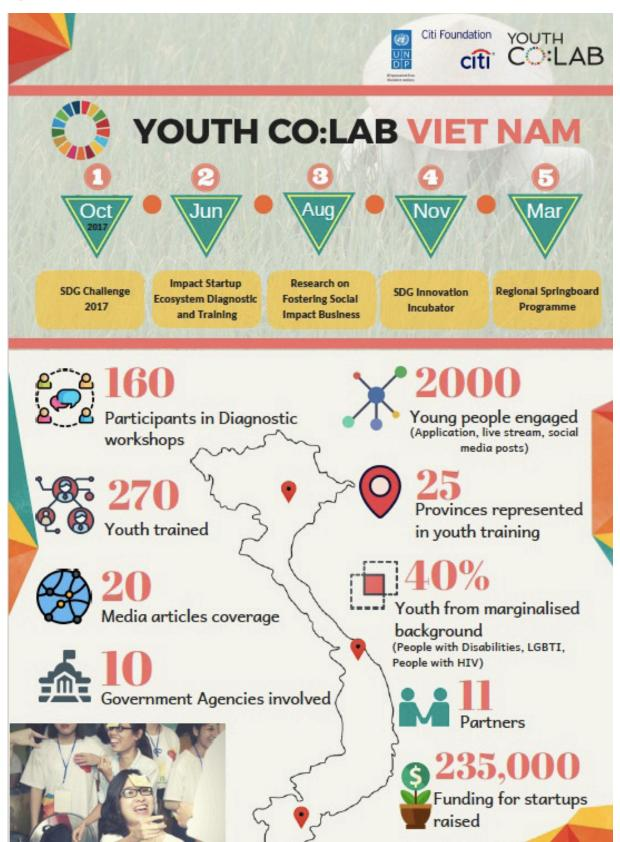
"Being one of the winning teams in the SDG Challenge 2017 was a great opportunity for both me and my business to grow, and help bring our impact closer to community," says Quynh Huong Hoang, founder of Save Your Ocean, SDG Challenge winner 2017. "It's not only about what I have learnt through the incubation and acceleration programme, from the professionals and other start-ups but also about the mentorship and support we've been receiving so far. We really appreciate everything."

In addition, over US\$100,000 was raised in additional investment to support winning impact start-ups connecting them to impact investors through demonstration events and exhibitions. About 10 persons with disabilities were employed through support from the grant awards and the business incubation programme.

b. HCMC SDG Innovations Incubator (18-20 October 2018 at SIHUB):

Following the Youth Co:Lab Diagnostic Workshop and Training on Social Innovation and Entrepreneurship for youth, where young people were motivated to or received guidance on founding a social impact startup, UNDP co-led together with Citi Foundation and the Ministry of Science and Technology the SDG Innovations Incubator to offer young entrepreneurs an opportunity to turn their ideas into a viable startup. Budding entrepreneurs were encouraged to submit their business idea to join a three month long business incubation and impact acceleration programme where eight teams were chosen and received expert mentorship from leading mentors, together with guest expert training from ecosystem leaders in Viet Nam. Each of the eight teams travelled for on-site training in Hanoi, Ho Chi Minh City and Danang where they got to experience the unique characteristics of the local ecosystem. SIHUB hosted the Incubator in HCMC and helped connect UNDP to local experts and mentors. Two of the teams were chosen overall winners at TECHFEST 2018, Viet Nam's largest startup event, with Vulcan Augmetics, a startup which focuses on 3D printing for prosthetic limbs, finishing as runners up in the national Government startup competition. The top two teams went on to receive further training and mentorship under the 'Spring Board Asia Pacific' programme, where they will pitch against other winners from Asia Pacific. Vulcan have continued to receive mentorship from expert mentors in SIHUB, as they are based in HCMC and UNDP have helped connect Vulcan to ecosystem builders to help grow their business.

Figure 24. Youth Co:Lab Viet Nam





LESSONS LEARNT

Competition format to promote social innovation and entrepreneurship

Since 2016, there has been a strong focus on using innovation competitions to find new impact startups by ecosystem builders in Viet Nam. In 2017, there were at least 12 such competitions. While these initiatives can help motivate entrepreneurs to start a new business and enter a start-up idea, in particular where there is a financial award for the winner, they often lack the necessary mentorship, incubation and technical support needed by early stage start-up entrepreneurs. The funding can be ineffective in growing the business without followup and mentorship. SIHUB, UNICEF and UNDP recognize the importance of instilling key skills in young entrepreneurs, which can help them adapt to the ever-changing business environment. Young entrepreneurs need skill sets which encourage them to take measured risk, fail and then have the ability to start again, or adapt their ideas. As a result, ecosystem builders now focus more on building the next generation of strong innovators, with the view that where the ideas are good enough, and where other key support is also available, funding will come by way of investment from within Viet Nam or globally.

To help promote more social innovation and entrepreneurship in Viet Nam, UNDP partnered with the National Economics University of Viet Nama and the University of Northampton in the UK to produce a policy paper, Fostering the Growth of the Social Impact Business Sector. A number of key recommendations are identified, with many such recommendations applicable in other country contexts and can guide policy makers in creating an enabling environment to grow the impact startup ecosystem.¹¹¹

International experience sharing is highly effective in growing the ecosystem

Feedback from trainings, diagnostic workshops and consultations consistently identify the sharing of international experience as most valuable among participants and stakeholders. In particular, sharing from countries similarly placed, or at similar levels of economic development, are very helpful in providing stakeholders in Viet Nam with practical and comparable steps to strengthen the national ecosystem. Regional partners from Malaysia, Singapore and Thailand have supported SIHUB, UNICEF and UNDP in sharing good practice in areas such as policy reform, talent development and attracting capital.

Tailored training on innovation for marginalized groups

In designing Youth Co:Lab training for young people, extra efforts were taken to promote diversity and inclusion among participants. This allowed for a wider variety of perspectives shared by young people during brainstorming and interactive sessions. This diversity of ideas helped to strengthen the quality of innovation pitched at the training. However, during the training and upon receiving feedback afterwards, it was clear that more care was needed in designing the training to accommodate the learning styles and preferences of certain marginalized youth groups, including young persons with disabilities. Deaf participants, despite having sign language interpreters, require strong visual aids to support their learning, whereas icebreakers, interactive sessions and field work must take into account the mobility issues of wheelchair users.

¹¹¹ Fostering the Growth of the Social Impact Business sector in Viet Nam, UNDP, Viet Nam NEU, UoN, (2018): http://www.vn.undp.org/content/vietnam/en/home/library/SIB.html

CASE STUDY 6

PUBLIC-PRIVATE COOPERATION IN THAILAND AND SDG FINANCING

At the regional level, ASEAN has recognized the need for the private sector's greater involvement to realize the vision of ASEAN Economic Community 2025.¹¹² Providing a business-friendly environment is essential to boost growth and accelerate regional integration in ASEAN. The ASEAN 2017 Business Outlook Survey highlights that government transparency, regulatory efficiency and policy engagement should be priority areas in which ASEAN governments and business leaders could work together more productively.

In Thailand, private investment made up about 18 percent of the country's GDP in 2017, while Thai investment abroad has grown rapidly in recent years as local companies expand internationally.¹¹³ Thailand has invested in recent years in efforts to improve the environment for doing business. According to the World Bank, Thailand ranked 26th for its ease of doing business in 2017, which is a significant improvement from its 46th-place ranking in the previous year.¹¹⁴ Thailand is ranked 2nd among ASEAN countries, just behind Malaysia which ranks 24th on the index.

At the same time, the private sector in Thailand has increasingly taken its own steps to promote good governance and contribute to the 2030 Agenda for Sustainable Development. Besides the development of Corporate Social Responsibility programmes, some companies have formed coalitions to promote sustainable development models inside and outside the private sector. These range from initiatives to combat corruption and align with the Guiding Principles for Business and Human Rights to proactive efforts to promote and finance initiatives that contribute to the SDGs.

This case study captures how the private sector in Thailand engages with the government as well as among themselves to contribute to the achievement of the SDG agenda. Some of the examples are drawn from projects implemented by UNDP in various areas such as public procurement, transparency in public construction, and biodiversity financing. At the national level, the case study looks at existing publicprivate dialogue mechanisms for policy reforms and implementation, for instance to improve governance, strengthen public procurement and combat corruption. At the local level, it will explore how the 'Pracharath' public-private cooperation programme, which brings together the public sector, the private sector and civil society organizations, can contribute directly to local communities through targeted initiatives. Finally, it will highlight how the private sector is also championing initiatives on its own to promote sustainable business models, including through innovative financing mechanisms.

PUBLIC-PRIVATE CONSULTATION MECHANISMS

There are a number of public-private consultation mechanisms in Thailand, including at the local level, which will be described below.

The Joint Public and Private Sector Consultative Committee (JPPSCC) was established in 1981 as a formal public-private consultation mechanism for shaping laws and policies, mainly to help improve Thailand's economy. 115 It has been used under every administration ever since and has now expanded to include JPPSCCs at the provincial level, coordinated by the Ministry of Interior to ensure outreach at

¹¹² http://asean.org/asean-economic-community/sectoral-bodies-under-the-purview-of-aem/public-private-sector-engagement-ppe/

¹¹³ http://pubdocs.worldbank.org/en/823661503543356520/Thailand-Economic-Monitor-August-2017.pdf

¹¹⁴ http://www.doingbusiness.org/~/media/WBG/DoingBusiness/Documents/Profiles/Country/THA.pdf

¹¹⁵ See http://www.nesdb.go.th/ewt_dl_link.php?nid=6239



the local level. There are also JPPSCCs for groups of provinces which focus on common thematic areas of interests such as sustainable tourism, agriculture and industrial production. 116 The JPPSCC includes representatives from six private sector associations: the Board of Trade of Thailand, Federation of Thai Industries, Thai Bankers' Association, Tourism Council of Thailand, Federation of Thai Capital Market Organizations, and Thai National Shippers' Council. At the national level, the Committee convenes twice a year, while the timing varies at the provincial level. Nonetheless, it remains to be seen how the structure of this mechanism will evolve as Thailand's economy and industries diversify and policy development may benefit from more diverse representation of the private sector.

PUBLIC-PRIVATE COOPERATION (PRACHARATH)

2016, the government initiated Pracharath public-private cooperation programme nationwide¹¹⁷ to promote rural development. Under this programme, public and private sector organizations partner with local people to help communities achieve sustainable development on the ground. The initiative establishes 'social enterprises' in each of Thailand's 76 provinces with public and private funding, to leverage the community's own knowledge or resources and the private sector's expertise such as in marketing and business planning to create new economic opportunities for the locals. These social enterprises are clustered around agriculture, produce processing and communitybased tourism. The focus of Pracharath enterprises in different areas vary according to the local context, demand and potential. The companies' board structure includes representatives from relevant government bodies, the private sector, and local civil society to ensure decisions are made following inclusive dialogues. While the Pracharath programme is relatively new, making it difficult to measure any sustainable, long-term impact, there were already some success stories as of February 2017. One case is a farming community in Phetchabun province, whose income multiplied threefold since working with the local Pracharath enterprise.¹¹⁸ Companies offered farmers support in marketing, communication and financial management to increase sales channels. In addition, a group of 150 farmers started a savings campaign with funds deducted from the sales of their produce to provide them with a savings reserve and strengthen their financial stability.

PRIVATE ENGAGEMENT IN PUBLIC REFORM

In recent years, the government has specifically engaged with the private sector in reforming a number of laws and policies that regulate the interactions between the public and private sectors, in particular in the reform of public procurement and public construction (see Box 10).

PRIVATE-SECTOR-LED INITIATIVES

The private sector in Thailand has championed various initiatives on its own to promote sustainable business models – through coalition-building, investment criteria based on Environmental and Social Governance, and providing financing for sustainable initiatives. The section below illustrates how the private sector has developed innovative financing mechanisms that contribute to the 2030 Agenda for Sustainable Development in Thailand.

SDG 16 – PROMOTING TRANSPARENT AND EFFECTIVE INSTITUTIONS

The Thai private sector has formed a number of coalitions to promote good corporate governance and combat corruption.

¹¹⁶ See http://www.jsccib.org/th/economy/region

¹¹⁷ See https://www.bangkokpost.com/news/politics/937125/government-unveils-plan-to-boost-rural-economy

¹¹⁸ See http://www.nationmultimedia.com/news/business/EconomyAndTourism/30305743

Box 10

PUBLIC-PRIVATE ENGAGEMENT TO SHAPE GOVERNMENT REFORMS IN THE AREAS OF PUBLIC PROCUREMENT AND INFRASTRUCTURE

With the support of UNDP in Thailand, the Royal Thai Government has undertaken a number of significant steps to reform public procurement and monitor infrastructure projects, including through a regional project, "Promoting a Fair Business Environment in ASEAN".

Recognizing the deficiencies and fragmentation of public procurement regulations, the Thai Government set up in 2015 a subnational reform committee to better regulate public procurement through increased transparency and competition. This was in line with recommendations from UNDP's integrity risk assessment of the procurement system to introduce a coherent legal framework for public procurement. Under Thailand's National Reform Committee, a special multi-stakeholder committee was established to draft a public procurement law with inputs from various parties and technical assistance from UNDP. The special drafting committee consisted of representatives from private sector associations, civil society organizations and academia. As a result, the Government Procurement and Supplies Management Act (2017) was passed in August 2017. The Act applies to all government bodies - including local governments, state-owned enterprises (SOEs), independent organizations and government-run universities. The Act introduces the "value for money" principle, professionalization of procurement functions and citizen participation. The private sector is partner, participating a key the five committees established to oversee the implementation of the law.

Another example of private engagement in public reform is in public construction. As the Thai government plans its infrastructure investment for the next two decades, the country is expecting to see approximately US\$127.4 billion dedicated to mega-projects, with 97 percent

of them for transport and power supply. To mitigate management and integrity risks in public construction, the government introduced various tools such as the Integrity Pact (IP) and CoST Multi-Stakeholder Group:

The Integrity Pact is an agreement whereby the contracting government agency and bidding parties pledge to not be involved in corruption or bribery of any form, and allow a committee of qualified, Independent Observers, which are mostly from the private sector and academia, to monitor and scrutinize the entire process. The public procurement law requires that highvalue procurements over 1 billion Thai baht (approximately US\$30 million) must be reviewed by the Anti-Corruption Cooperation Committee on whether IP shall be applied to that project. Available data indicate that the bid price falls between 14 percent and 28 percent lower than the estimated budget when Integrity Pacts are used to monitor procurement projects.

The Construction Sector Transparency Initiative

(CoST) was established in Thailand in January 2017 to increase transparency and accountability in infrastructure projects through a Multi-Stakeholder Group. Under CoST, construction projects must disclose information throughout five operational phases: project identification and presentation, project preparation, procurement, implementation and project completion - according to the Infrastructure Data Standard. The Multi-Stakeholder Group, hosted by the Comptroller General's Department, was appointed by the Prime Minister to include the Permanent Secretary of the Ministry of Finance, representatives from the Anti-Corruption Organization of Thailand (ACT), which is a coalition of private sector, as well as various industry associations. As of June 2018, there are already over 70 active projects – with 63 percent of these projects at the local government level.



The Private Sector Collective Action Coalition against Corruption (CAC), an initiative led by a private sector coalition, helps companies establish and implement anti-corruption policies internally by providing capacity-building and a certification programme for clean businesses that successfully achieved CAC's standards in practice with clear disclosure. To date, 907 companies have joined CAC, out of which 325 were certified. In January 2018, this certification programme was expanded to Small and Medium Enterprises (SMEs) to help businesses with less than 1 billion THB annual revenue join the anticorruption network. This is remarkable progress since SMEs play a huge role in Thailand's overall local development. They account for almost 80 percent of total employment,119 and are expected to contribute up to 45 percent of the GDP in 2018.¹²⁰ These efforts contribute towards SDG 16, which includes targets on developing accountable and transparent institutions and ending corruption.

Another emerging practice in Thailand has been to include corporate governance standard assessments as prerequisites to accessing investment funding – with the set-up of the Thai Corporate Governance Fund (see Box 11).

LEVERAGING PRIVATE FINANCE FOR BIODIVERSITY – SDGS 14 AND 15 ON LIFE BELOW WATER AND LIFE ON LAND

Her Royal Highness Princess Maha Chakri Sirindhorn recognized in 2017 that "It is not just the responsibility of the public sector; producers, consumers and also the private sector directly or indirectly benefit from biodiversity and should consider investment in protecting and restoring biodiversity resources." 121

Box 1

THE THAI CORPORATE GOVERNANCE FUND: AN INNOVATIVE FINANCING SOLUTION

In finding new ways to finance initiatives to promote good governance and to incentivize companies to follow good corporate governance principles, 11 asset management companies joined forces to establish the Thai Corporate Governance Fund (Thai CG Fund) in 2017. The fund presents itself as a great alternative to conventional investment that focuses only on returns. This sustainable and responsible approach to investment has proven increasing popular in other parts of the world especially in Australia, Japan and New Zealand, but is lagging behind in ASEAN.¹²²

The Thai CG Fund initiative builds on existing work of the Thai Institute of Directors (IOD) under the Stock Exchange of Thailand, which provides Corporate Governance Ratings (CGR). A CGR score of 4 and above by the Thai IOD, and CAC membership certification are prerequisites for companies wishing to benefit from the fund. The fund's rationale is based on the principle that companies implementing good corporate governance principles are more transparent, have less hidden risks, and better prospects of stability and sustainable growth.

All 11 asset management companies under the Thai CG Fund agreed to dedicate 40 percent of their management fees to organizations promoting good governance and anti-corruption. Examples of the fund's recipients include the aforementioned CAC SME Certification initiative, 123 a crowdsourcing investigating journalism platform "MustShare+" and the "Citizen Feedback" project for social accountability.

¹¹⁹ See https://www.bot.or.th/Thai/Statistics/Graph/Chart_Pack/ Chart%20Pack.pdf

¹²⁰ See https://www.bangkokpost.com/business/news/1468342/ goal-for-smes-to-kick-in-half-of-gdp

¹²¹ See http://www.biodiversityfinance.net/news-and-media/hrhprincess-maha-chakri-sirindhorn-urges-private-sector-investmore-protecting-and

¹²² See http://www.cgfundthailand.com/?page_id=143 (citing Global Sustainability Investment Report 2016)

¹²³ See http://www.cgfundthailand.com/?p=658



Figure 25. HRH Princess Maha Chakri Sirindhorn at the BIOFIN day celebration

In response to Her Royal Highness's call to action, several high-profile companies have shown a commitment to contribute to the Biodiversity Finance (BIOFIN) programme, which supports biodiversity management by raising and managing capital, as well as by establishing financial incentives to promote biodiversity. For instance, Thai AirAsia provided in-kind transport and financial contributions for biodiversity-related activities, while several media channels dedicated free airtime to advocate for biodiversity. The total estimated funds and commercial promotion value received by UNDP BIOFIN Thailand from the private sector was estimated at US\$281,021.124 Other BIOFIN member countries from ASEAN include Indonesia, Malaysia, the Philippines and Viet Nam. 125

SUSTAINABILITY REPORTING

Among ASEAN countries, Thailand is leading the way in corporate sustainability reporting. Since 2014, Thai-listed companies are required to annually disclose information related to their Corporate Social Responsibility (CSR) measures towards their stakeholders, society and the environment – either as part of their corporate annual report or separately.

In 2015, the National University of Singapore and the ASEAN CSR Network conducted a study reviewing sustainability reporting across four ASEAN countries (Indonesia, Malaysia, Singapore and Thailand). The result shows that Thailand has a high level of disclosure and the highest quality of reporting.¹²⁶

¹²⁴ UNDP internal report, for more information related to BIOFIN, please contact Ms Niran Nirannoot (niran.nirannoot@undp.org).

¹²⁵ Listed in chronological order of their participation.

¹²⁶ Loh, L. et. al. (2016). Sustainability Reporting in ASEAN: State of Progress in Indonesia, Malaysia, Singapore and Thailand 2015. Joint Report by NUS Business School and ASEAN CSR Network.



Within the region, not only is Thailand leading in sustainability reporting, but its business conduct is being recognized more widely. Thai-listed firms achieved the highest inclusion in Dow Jones Sustainability Indices (DJSI) in ASEAN, with 17 listed companies selected in 2017 for inclusion in DJSI Emerging Markets, and 5 selected for DJSI World.¹²⁷

To be included in the DJSI, companies' economic, social and governance (ESG) practices are reviewed through a "Corporate Sustainability Assessment". There are various groups of DJSI based on various regions and scopes of businesses. For example, DJSI World lists only the top 10 percent of sustainability leaders globally. Thus, this high rate of inclusion in the DJSI and leading position in corporate sustainability disclosure reflect Thailand's success in private sector sustainable development according to international standards. This also makes the Thai market attractive to foreign investors who value sustainability and are looking to invest in this region.

CONCLUSION

Thailand's experience demonstrates several ways in which the private sector can substantially contribute towards the achievement of the SDGs. It highlights the importance of having public-private sector dialogue mechanisms to shape policy reforms and address development issues. In Thailand, the private sector not only works with the government to shape policy reforms but also is an active stakeholder in their implementation and monitoring. In addition, the private sector is increasingly leveraging innovative finance mechanisms that contribute to the SDGs, whether towards good governance and combating corruption (SDG 16) or for biodiversity financing (SDGs 14 and 15). Finally, Thailand is leading the way in corporate sustainability disclosure among ASEAN countries.

As Chairman of ASEAN in 2019, Thailand will play a leading role in sharing various development experience with other ASEAN countries. Experience from Thailand on the private sector's role beyond corporate social responsibility programmes, as an active development actor towards the achievement of the SDGs, is one of the innovative and successful examples that will benefit other ASEAN countries and beyond.

¹²⁷ Dow Jones Sustainability Indices Annual Review 2017, available at: http://www.robecosam.com/en/sustainability-insights/about-sustainability/corporate-sustainability-assessment/review.jsp

CHAPTER VI



FINANCING THE SUSTAINABLE DEVELOPMENT GOALS





OVERVIEW OF CURRENT CHALLENGES AND MEASURES TAKEN

Achieving the ambitious goals of the 2030 Agenda will require a considerable amount of financial resources being channeled for sustainable development initiatives. One estimate states that South-East Asia requires US\$7 trillion in infrastructure, housing, and real estate investment just to support sustainable growth. This estimate, however, doesn't include the cost of achieving all 17 SDGs. While the 2030 Agenda emphasizes the role of international public finance, including Official Development Assistance, to mobilize public resources, the development financing landscape has become more dynamic and is constantly changing to include new sources of finance. The sustainable amount of the sustainable development finance.

New sources and types of financing have emerged in the last decade, as described in the table below. They complement traditional development cooperation and create opportunities for new partnerships and collaborations that can leverage the finance, expertise and networks for achieving sustainable development objectives.¹³¹

This rise of new financing sources and mechanisms could be a blessing for local governments, specifically those that are heavily reliant on fiscal transfers from national governments and are unable to mobilize local resources. With availability of resources, subnational and local governments can take a broader integrated approach to achieving SDGs rather than limiting initiatives to key priority areas. The availability of new financing mechanisms that are more focused on development impact can also be leveraged to strengthen multi-stakeholder engagement (see Chapter IV on stakeholder engagement).

However, governance challenges, such as weak public expenditure capacities, complicated (and sometimes) unreliable fiscal transfer systems, and when budgeting processes are not aligned with national or local development priorities, could hinder local governments' ability to not only use allocated resources but also their capability to mobilize available resources at the local level.

INSTRUMENT	DESCRIPTION		
Blended Finance	Concessional public finance blended with non-concessional public aid or private		
	philanthropic funds		
Green and Blue Bonds	Bonds where proceeds are used for environmentally-friendly investments		
Islamic financing	ing Islamic bonds such as sukuk which are asset-backed risk/reward sharing contracts		
Guarantee Schemes for A policy that insures governments or other investors against investment			
development	development		
Diaspora financing schemes	Bonds, investments or foreign direct investments that are raised from the diaspora		
	for development funding		
Impact investment	Investments that aim to create positive social or environmental returns in addition to		
impact investment	a financial return for investors		
Crowdfunding	Funding a project or venture by raising monetary contributions from a large number		
	of people		
Conial Improper hands	A pay for success scheme where investors are repaid by donors/government if the		
Social Impact bonds	desired social impact of the financed project was achieved		
Countercyclical loan contracts	A loan where debt service automatically falls when a major shock occurs		
Weather and disaster	Products that provide pay-outs to sovereigns or farmers when a major weather		
insurance schemes	disaster strikes		

¹²⁸ McKinsey Global Institute (2014). Southeast Asia at the crossroads: Three paths to prosperity. Available at https://www.mckinsey.com/~/media/McKinsey/Featured Insights/Asia Pacific/Three paths to sustained economic growth in Southeast Asia/MGI SE Asia_Executive summary_November 2014.ashx

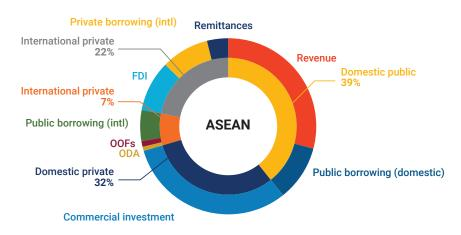
¹²⁹ UN (2015). Transforming our world: the 2030 Agenda for Sustainable Development. A/RES/70/1

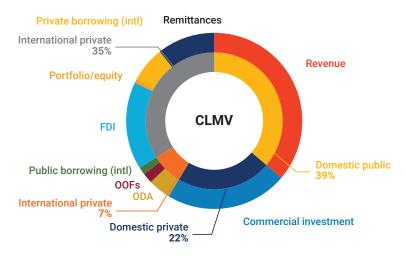
¹³⁰ UNDP (2018). Financing the 2030 Agenda – An Introductory Guidebook for UNDP Country Offices. Available at http://www.undp.org/content/undp/en/home/librarypage/poverty-reduction/2030-agenda/financing-the-2030-agenda.html

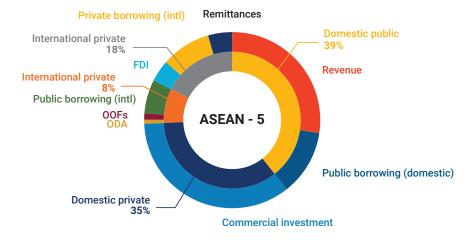
¹³¹ Ibid.

Figure 26. Different sources of finance in ASEAN, Cambodia, Lao PDR, Myanmar and Viet Nam (CMLV) and ASEAN-5 – Indonesia, Malaysia, the Philippines, Singapore and Thailand

With diverse financial landscapes, countries across the region face a range of challenges and opportunities to finance sustainable development.







Source: Financing the Sustainable Development Goals in ASEAN – Strengthening integrated national financing frameworks to deliver the 2030 Agenda.



CURRENT CHALLENGES

ASEAN economic integration has created a powerful economic block. Together, the 10 ASEAN countries have a GDP of over US\$2.4 trillion (2013 figure), and ASEAN is projected to rank as the fourth-largest economy by 2050. At the regional level, all resource types – domestic and international, public and private – are growing in volume. Domestic public and private resources are growing the most rapidly, each increasing by around US\$200 billion between 2007 and 2015. However, despite this growth, several challenges remain:

Key finance flows remain scarce and are growing slowly for some countries¹³²

Finance landscapes at the country level vary widely within the region (see Figure 26). Domestic revenues are rising in all countries, yet remain below US\$600 per person in six countries (i.e. less than US\$2 a day). Domestic private finance will be a key driver of progress but accounts for 35 percent of the total financing in ASEAN-5 countries compared with 22 percent in the "CLMV" countries of Cambodia, the Lao People's Democratic Republic, Myanmar and Viet Nam. If domestic revenues are not improved, and if revenue mobilization is not inclusive and "sustainable development friendly", that is, designed considering their distributional impact or incentive on other aspects of sustainable development, for example, tax on carbon emissions and overall growth, it will constrain the ability of countries to achieve the SDGs.

Stimulating sufficient quantities of quality private investment is a key challenge to unlocking private contributions toward the SDGs¹³³

Despite growth in new types of financing, private investment has been highly volatile – plateauing in some countries (Thailand), declining relative to growing national income (Viet Nam), or limited to a major one-off project (the Lao People's Democratic

Republic and Myanmar). Foreign direct investment to the region is growing but remains highly concentrated: half goes to Singapore. Both the quantity and quality of private investment are a concern for policymakers - how to stimulate a sufficient volume of investment to create jobs and grow new industries in Cambodia, the Lao People's Democratic Republic and Myanmar, for example, while attracting investments in Thailand and elsewhere that can help drive a shift into higher value-added industries (and out of a middle-income trap). In all contexts, managing the trade-offs between attracting or stimulating private investment, for example with incentives or relaxed regulations, while maximizing its sustainable development impact - the jobs created, skills developed, innovation spurred on, green growth generated and so on - is a challenge. At the regional level, and beyond, it is important to manage competition between countries for investment, to ensure many of the benefits are not lost in a "race to the bottom".

Limitation of current fiscal systems and its impact on the SDGs at the local level

While countries in the region have undertaken decentralization reforms, fiscal decentralization is incomplete. Figure 27 shows that the spending share of subnational governments relative to nation expenditure varies greatly - from a mere 4 percent of government expenditure in Cambodia to 54 percent in Vietnam.¹³⁴ The reliability and timeliness of fiscal transfer (how much is allocated and when the money is transferred) remains much to be desired. Local governments often receive transfers much later in the year, and sometimes no criteria or formula is applied to determine allocations to subnational governments. This could result in some areas getting more money than others (above and beyond differences to reflect variations in geographic and demographic distribution) and could create conditions for inequality within countries. Often the fiscal transfers have conditions attached and local governments have very little leeway to manage resources based on the local context.

¹³² This section is based on UNDP (2017). Financing the Sustainable Development Goals in ASEAN – Strengthening integrated national financing frameworks to deliver the 2030 Agenda, the report commissioned by UNDP for the ASEAN-China-UNDP Symposium on Financing the Implementation of the Sustainable Development Goals in ASEAN, 21–22 August 2017 in Chang Rai, Thailand.

¹³³ Ibic

¹³⁴ United Cities and Local Governments, OECD and AFD (2016). Subnational governments around the world: Structure and finance. A first contribution to the Global Observatory on Local Finances. Annex III. Country profiles.

Viet Nam
Indonesia
Thailand
18%
Philippines
16%
Malaysia
13%
Cambodia
4%

Figure 27. Subnational government spending share in total national expenditures, selected countries in South-East Asia, FY 2012

Source: United Cities and Local Government, OECD and AFD (2016).

These challenges undermine local governments' ability to engage with local stakeholders and make decisions around local spending.

Countries need to do more to improve fiscal transfer systems and adapt practices that would focus on building local fiscal capacities and encourage local governments to align resources to achieve the SDGs. Such a focus can also help local governments to tap into new sources and types of financial resources. However, oversight capacities both at the local and national level need to be simultaneously improved to track the performance of local governments, and measure the achievement of the SDGs.

MEASURES TAKEN BY ASEAN COUNTRIES¹³⁵

 All ASEAN countries are making progress in strengthening aspects of an integrated national financing framework and though policy and institutional contexts vary widely, there are opportunities for reform that can increase overall efficiency, effectiveness and equity in all countries.

The extent of coordinated, senior-level leadership over financing in government differs considerably. In many cases, there are clear mechanisms for managing public finance investments in sustainable development, but there are few examples of this extending to policy toward private sector development. Most countries have clear visions for results in national development plans, but vastly different degrees of understanding and consensus about them among key stakeholders. Few are costed and the strength of the links between longterm visions and medium- and short-term plans and implementation varies widely. In the Philippines, cabinet-level committees scrutinize budget proposals to ensure alignment between annual budgets and the medium-term vision.

No ASEAN governments have developed comprehensive financing strategies, though some have taken steps toward such a strategy or have developed comprehensive financing strategies at the sector or thematic level. Indonesia's green budgeting and planning policy is one example at the thematic level. Despite its crucial role in driving forward progress, finance does not feature centrally in many national monitoring frameworks and where it does,

¹³⁵ This section is based on UNDP (2017). Financing the Sustainable Development Goals in ASEAN – Strengthening integrated national financing frameworks to deliver the 2030 Agenda.



the focus is on public finance. Finally, platforms for public-private dialogue could be strengthened in most contexts as a means for developing more responsive and targeted policy for stimulating impactful private sector development. Malaysia has developed an innovative system of "labs" for multistakeholder consultative planning and Myanmar has recently set up a private sector development committee to coordinate public-private dialogue.

 The increasing growth of South-South cooperation and investment in the region, particularly from China, offers an opportunity to narrow financing gaps in areas such as infrastructure.

Chinese investment to the region has grown rapidly in recent years and China and ASEAN have set a target of two-way investment reaching US\$150 billion by 2020. The Belt and Road Initiative and growth of funds such as the China-ASEAN Investment Cooperation Fund offer significant potential for funding of infrastructure and related areas. Ensuring that this growing portfolio of investment is aligned to regional and national development priorities will be vital for maximizing its contribution to the SDGs.

A call for greater focus on Social Solidarity Economy.

Across Asia and specifically in the ASEAN region, support to Social Solidarity Economy is mostly driven by strong individual initiatives and some regional networks. However, achievements are limited to the empowerment of the immediate local community without much further reach or scale beyond that.¹³⁶ Civil society organization and networks in the region are advocating for greater support (including through South–South cooperation) to Social Solidarity Economy and promoting community-based enterprises.

RECOMMENDATIONS

ThereportofthejointASEAN-China-UNDPsymposium, "Financing the Sustainable Development Goals", held in 2017 made critical policy recommendations to increase the volume and impact of finance, and strengthen integrated national financing frameworks for the SDGs. In addition, countries also should take steps to:

- Support strategies to improve fiscal systems to ensure that public resources are used to promote efficiency, effectiveness and equity
- Adopt measures or strategies that can enhance cost-effectiveness and efficiency, synergies and/or favour a more equitable distribution of resources (e.g. enterprise challenge funds, national climate funds)
- Focus on mobilizing both internal and external resources for SDGs (including through impact investments)

CASE STUDIES

The following case study from Thailand focuses on a smaller-scale sustainable development and financing initiative that protects livelihoods with minimal impact on the environment. A critical mix of high-impact and low-impact financing initiatives are required to achieve the SDGs.

¹³⁶ Denison Jayasooria (2013). Developments in Solidarity Economy in Asia.

CASE STUDY 7

TOURISM AND DEVELOPMENT IN THAILAND

TOURISM AND DEVELOPMENT IN THAILAND

Tourism is a major driver of economic development in Thailand. Over 35 million tourists visited Thailand in 2017, an increase by 14 million from 2015. Tourist revenue had risen to more than 1.8 trillion baht (US\$56 billion) in 2017.

As a major driver of Thailand's economic growth – with its total contribution to the country's GDP at approximately 20 percent,¹³⁷ tourism comes with the expense of social and environmental degradation, especially at the local level. Hence, a sustainable model of tourism is crucial for sustainable growth.

According to Chulalongkorn University, approximately 80 percent of tourism-generated profits flow to foreign or large companies rather than being distributed to locals. This not only drives unequal income distribution from the tourism industry, but it can also lead to a lack of accountability or stewardship towards local interests.

The Royal Thai Government (RTG) adopted the SDGs as a framework for national development. Recognizing the challenge of inequality in the country, RTG sees community-based tourism as instrumental for SDGs localization, redistributing income from the tourism industry to the community level as well as maintaining sustainable livelihoods of local people.

To this end, RTG through the Tourism Authority of Thailand (TAT) intensively promoted "second-tier tourist provinces" and community-based tourism (CBT). In 2017, TAT launched the "Go Local"¹³⁸ campaign to create a more balanced distribution of tourists between urban and rural attractions

- In line with the National Agenda on the SDGs, the Tourism Authority of Thailand's vision to expand tourism to smaller or "second-tier" cities has proved successful in redistributing income to the community level.
- Community-based tourism in Thailand is crucial not just for local economic development, but also for the local development of human capacity and resilience. It assists with the social integration of youth, increases local pride and generates income

by supporting the growth of new, sustainable and community-based destinations. As well, the Ministry of Finance provided tax reduction incentives for domestic travelers.

THE SUFFICIENCY ECONOMY PHILOSOPHY AND COMMUNITY DEVELOPMENT

Over the past decades, Thailand's development policy, including at the community level, has been guided by the Sufficiency Economy Philosophy (SEP), conceived by H.M. the late King Bhumibol Adulyadej, who was awarded UNDP's first ever 'Human Development Lifetime Achievement Award' in 2006. 139 "Your Majesty's 'Sufficiency Economy' philosophy – emphasizing moderation, responsible consumption, and resilience to external shocks – is of great relevance worldwide during these times of rapid globalization. It reinforces the United Nation's efforts to promote a people-centred and sustainable path of development," said Kofi Annan, Former Secretary-General of the United Nations.

¹³⁷ See https://www.wttc.org/-/media/files/reports/economic-impact-research/countries-2017/thailand2017.pdf

¹³⁸ See https://www.tatnews.org/tat-launches-go-local-project-spread-benefits-tourism-across-local-communities-nationwide/

¹³⁹ See http://www.undp.org/content/dam/thailand/docs/King_leaflet_EN.pdf



Rooted widely in Thai society in response to the 1997 Asian Financial Crisis, ¹⁴⁰ SEP has helped communities to establish sustainable livelihoods. Today, several communities have become an example of sustainable development at the community level.

UNDP has supported Thailand in localizing SDGs to the community level through various projects and programmes. The "Sustainable Tourism for Human Development" project was implemented in four communities across Thailand's different regions, thus, localizing several SDGs: SDG 17 (Partnerships for Development), SDG 1 (No Poverty), SDG 2 (Zero Hunger), SDG 5 (Gender Equality), SDG 8 (Decent Work and Economic Growth), SDG 11 (Sustainable Cities and Communities), and SDG 12 (Responsible Consumption and Production).

Under this initiative, UNDP helps address income inequality by redistributing income from the tourism industry to local communities. UNDP aims for tourists to experience sustainable livelihoods in local communities and replicate it in their home and other communities.

Realizing the importance of partnership for development (SDG Goal 17) and with a financial contribution from TAT, in 2017, UNDP worked with Local Alike, a Thai social enterprise, to prepare and enhance the capacities of four selected communities – which adopted "sufficiency economy philosophy" by applying it to a wide range of sustainable livelihoods practices, such as multi-cropping, organic farming, sustainable consumption and conservation of local species – to be tourism destinations. Local mechanisms for fair income distribution at the local level were designed and developed by community members.

THE JOURNEY TO SUSTAINABLE COMMUNITY-BASED TOURISM

UNDP leverages both government and private sector resources to develop local capacity. Building on its longstanding relationship with the government, UNDP partners with TAT to expand TAT's mandate beyond tourism promotion and to also include sustainable tourism development.

The initiative employs an innovative approach by engaging a social enterprise start-up to help communities develop their business models and enhance local capacity to operate as sustainable community-based tourism destinations. The key processes include:

1. Community survey

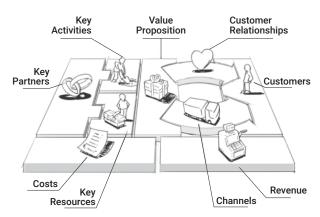
The journey begins with a trip to conduct an initial survey to determine the potential and interest of the communities to develop their community into a sustainable tourism destination. The survey considers potential attractions in that village and its vicinity, the capacity of the community to host tourists and common interest among community members for being a part of the project. Positive results will lead community members to learn more about community-based tourism in a workshop, after which they determine their interest to proceed with CBT development through the project.

2. Business Model Canvas

Once the community decides to work towards CBT, UNDP then provides support in designing their Business Model Canvas (BMC), which considers the nine following aspects of CBT operations: customer segments (identifying the target tourist groups), value propositions, channels (for communication), customer relationships, revenue streams, key resources, key activities, key partners and cost structure.

 $^{140 \}quad http://www.mfa.go.th/SEPforSDGs/APracticalApproachtowardSustainableDevelopment/A_Practical_Approach_toward_Sustainable_Development.pdf$

Figure 28. Aspects of CBT operations



Source: Local ALike Social Enterprise.

To make the concept more accessible to the locals, these terms are simplified to:

- 1. **Vision** Goals and models for tourism operations as a vehicle for community development
- 2. **Creating activities** Brainstorming the design of activities that can be presented to tourists that will be a great learning experience for them
- 3. **Us and them –** Targeting customers for our goods and services: what kind of tourists does the community want to attract?
- 4. **Presenting what we have –** What are the village's landmarks?
- 5. Make it outstanding, make it famous Identifying outstanding aspects of the village, be it in local wisdom and innovation, services, places or products which best present the community's identity to tourists
- Friends for the journey Finding partners or networks that the community wants to work with to support each other in expanding and becoming more efficient
- 7. **How to find us –** Channels to communicate tourism and products to potential customers
- Cost and income Evaluating operational costs and knowing sources of income to enable more efficient tour management

9. **Impact** – Anticipating the impact from tourism, both positive and negative

The details of the BMC then inform the operation model, tourist package, price, narrative, partners and more.

1. Storytelling

To help foster a sense of local pride, especially in the younger generation, and preserve authenticity and uniqueness in their connection with tourists, the community is then engaged in a "storytelling workshop". Through a process of reflection and identification, the community decides on their "key messages". They consider the following: important things that are interesting to tell; important things (to us); seemingly insignificant things to tell; and insignificant things to not mention. Through these points, they form the narrative of stories they will share with tourists, and potentially come up with jokes or storytelling gimmicks.

2. Test trip

Once the design of the presentation and operations have been concluded by the local community, the project conducts a "Test Trip", whereby UNDP and Local Alike invite a sample group of tourists for a pilot session, to provide feedback and assess the readiness of the community.



THE CASE OF BAN NONG SAN COMMUNITY

Ban Nong San Community in Sakhon Nakhon province, situated in Thailand's northeastern region, is one of the key success stories from this project. Due to limited education and employment opportunity, young adults have to leave the village to continue their secondary studies or seek employment in bigger cities. As a result, about 70 percent of the population living in Ban Nong San are people aged between their 50s and 90s, with 25 percent children 15 and under. This leaves the youth and working age group as just 5 percent of the habitants there.

The main source of income of the Ban Nong San community comes from farming. By local estimates, each household earns approximately 20,000 to 30,000 THB (US\$625 to US\$950) annually from the sales of their agricultural products, which mainly consist of rice and cassava. Before the project started, youth in Ban Nong San piloted community-based tourism in the community, which then generated some income to the community.

The project started a systematic and comprehensive journey in 2017 with a survey trip to assess the community's potential as a tourist attraction, which includes its uniqueness, security, accommodation facilities and capacity, and diversity of natural and cultural resources. The survey also explored the social structure in the community and their initial interest.

These considerations were all factored in as the project conducted a SWOT analysis, an analysis of Strengths, Weaknesses, Opportunities and Threats, and then decided whether to proceed in its engagement with the community. The analysis also informed which areas of improvement should be targeted as part of sustainable CBT development.

Afterwards, a CBT workshop was conducted to ensure all of the community stakeholders understood the pros and cons of CBT, and how this form of alternative tourism differs from mainstream, mass tourism. This again reaffirmed the community's various stakeholders' commitment in pursuing CBT development, and their deepened understanding also enabled them to better participate in the next phase of the project: the Business Model Canvas workshop.



Figure 29. A tourist learning how to make local dishes at an organic farm in Sakhon Nakhon.

Table 1. SWOT analysis of Ban Nong San Community

STRENGTHS	WEAKNESSES
 Abundant natural resources (e.g. Phu Phan Mountain, waterfall, nature trail) and cultural resources (e.g. indigo dyeing, bamboo weaving, local dishes, a workshop for souvenirs) Has some social media presence Organized CBT structure and defined roles, with strong leadership and youth base (for continuity) 	 Inconvenient transportation Limited number of toilets
OPPORTUNITIES	THREATS
Online marketing and sales channelsImplementing sustainable agritourismEasily marketed to youth	 Cooperation and coordination among community members

Table 2. Business model canvas of Ban Nong San Community

VISION	US AND THEM (TARGET CUSTOMERS)	CREATING ACTIVITIES
development, going hand in hand Preservation of local wisdom and cultural heritage Community pride: identity and way of life Outsiders understand the Nong San way of life Youth participation	Youth	 Traditional indigo dyeing (tourists can bring back dyed cloth as a souvenir) "Isan" (northeastern) organic farm tour Cooking classes Visits to natural attractions e.g. waterfall, nature trail and collecting herbs for cooking Bai Sri cultural ceremony Giving alms to monks in the morning (Buddhist practice)
	"Mountain, Rice Field, Forest, Indigo Dyeing"	 Tourism Authority of Thailand Local municipality
HOW TO FIND US	COST AND INCOME	IMPACT
InstagramBrochures distributed at various locations such as Sakhon	Local knowledge about indigo dye, farming lincome: Indigo dyeing and farming	Positive: Supplementary income Community pride Exchange of knowledge and ideas between local hosts and tourists Negative: Tourists' high expectations (possibly unrealistic) Potential loss of way of life if tourism becomes too large of a business and affects locals' social dynamics



Once the business strategy had been established, a "storytelling workshop" facilitated locals' communication with potential visitors and tourists. The community gathered to reflect on their common past and present, and how they see themselves together in the future. This helped them form a general narrative from which they could choose highlights to share with tourists. As a result of this series of capacity-building, the Ban Nong San community has developed a unique community story.

IMPACT OF THE PROJECT

Income generation

The income of the Ban Nong San community highly depends on the farming season. During the offseason, or when the weather is not conducive to farming, tourism becomes a supplementary source of income to the community. Although large-scale tourism growth may not be the overall goal for Ban Nong San, the number of tourists has significantly increased since the community's engagement with the project.

Taking into account differences in seasonal income, the table below shows income over the six-month period since the initial project implementation ended, compared with income before the project:

Table 3. Income from the project

Average monthly income from tourist activities before the project	30800 THB	US\$1000	
Average monthly income from tourist after the project	87733 THB	US\$2600	
Change	185%		

Today, the community has started to produce local products to generate a new source of income. Initially, local crafts such as hand-woven, indigo-dyed bags and shirts were sold as souvenirs for visitors and gradually expanded to online sales through the community webpage. These products are now also being sold through a Thai handicrafts distributor that targets the international market.

EXAMPLE OF THE STORY DEVELOPED BY THE WORKSHOP

The Ban Nong San community had a complex past history with the Thai government. Thailand had a period of insurgency in the late 1900s, and some of the movement resided in the Phu Phan area where Ban Nong San is. As a result, the government responded by expanding its local governance to ensure extensive and sufficient public service delivery, including by supporting local livelihoods through water management to support farming and promoting local development to demonstrate that they are not leaving the people behind.

His Majesty King Bhumibhol established the Phu Phan Royal Development Study Centre nearby to conduct research and disseminate agricultural knowledge to the farmers, as well as provide livestock and seeds. It was testament to how well His Majesty the King knew even the rural parts of his country, as he recognized that the soil and farmland in that region differed from the Central Plain. Thus, a decentralized approach was needed, not just for economic development, but also for research and development of knowledge to suit grassroots needs in distinct locales.

Having practised sustainable development in the past, Ban Nong San is now a community where people can learn about the history of Thailand and His Majesty's Legacy on human development.

Social integration

Community-based tourism at Nong San involves two groups of community members: the hosts and the tour guides. These two groups have to work and plan together before and after each tourist visit. Approximately 80 percent of the hosts are elderly women, while 75 percent of the tour guides are youth. Before joining the project, both groups had limited conversation with each other due to a lack of common interest and the demands of farming. The dialogue required for preparing activities has become a tool to bridge gaps of communication between two different generations and tighten the family fabric.

"I rarely talked to my mother in the past. She is always busy cleaning and cooking at the home while I am always busy taking care of farming. But after joining the project, we have talked more, loved each other more. We feel that we are again family."

– Mr Pacharapol, 25 years old, who rejoined his mother to develop community-based tourism at Ban Nong San.

Bringing back local pride

Community-based tourism requires the younger generation to lead tours. This incentivizes young people to explore their roots in depth, explore their heritage, and to practise public speaking, including in English. There are opportunities to grow within the community. Learning the history of the local community, and receiving interest from tourists and positive feedback from social media where they sell the tourist package, has brought back pride to the local community. The group hopes to encourage more young people to join the team.

Moving forward, the elders hope that more of the young generation will return to Ban Nong San given the prospect of new job opportunities. The community hopes its young people will recognize the beauty of their heritage, both cultural and environmental, and remain connected to it as they realize that a sustainable source of income is only available if they continue to nurture it.

Figure 30. Indigo-dyed fabrics hanging to dry after a group workshop



Figure 31. The aunties at Somanas Farm posing with one of the young tour guides from the community





COMMUNITY DEVELOPMENT FUND

Another important development instrument of community-based tourism is the community development fund. During the Business Model Canvas, community members agreed to establish a community development fund by deducting 10 percent from their revenue and putting it towards a savings account, before distributing the rest to each participating household. This communal fund is meant to be used for the benefits of the whole of the community, and each expenditure is decided by its CBT group members.

For example, in July 2017, Ban Nong San was flooded during the rainy season. The CBT group decided to use the fund to rebuild the village roads to quickly restore the community's ability to exchange and access supplies they need from outside the area. Not only did the families involved in tourism benefit from the fund, but other non-participating households also started to see the indirect benefits the community can gain from tourism. Since the flood, the group continued to save 10 percent of their income, and have been using portions of it to enhance their capacities. For instance, the CBT group agreed to provide funding to young tour leaders to learn from one another through field trips where these tour leaders can visit another CBT site. The CBT members agreed on how they would spend their funds, and have agreed on investing in local capacity to further develop community-based tourism by learning from others.

CONCLUSION

Community-based tourism has proved instrumental for localizing SDGs at the community level. Much of the revenue from mainstream tourism is not equitably distributed to local operators and presents a risk of insufficient stewardship and reinvestment in local capacity and environment. In line with the National Agenda on the SDGs, the Tourism Authority of Thailand's vision to expand tourism to smaller or "second-tier" cities has proved successful in redistributing income to the community level through this pilot project in four communities.

The implementation of the "Sustainable Tourism for Human Development" project has been both timely and strategic. Awarded a Grand Prize from the Pacific and Asia Tourism Association, the project has demonstrated inclusive design, planning and the implementation of community-based tourism, which has proven to be a tool not just for local economic development, but also for the local development of human capacity and resilience. In this project, UNDP in Thailand has leveraged its partnerships with both the government and private sector to enhance the capacity of the community for locally driven development initiatives and equip them with the capacity for sustainable growth, well after the project's conclusion, as evidenced by the example of the Ban Nong San community.

The success of the four pilot communities is an evidence that people in communities can truly benefit from the Sustainable Development Goals if the goals are localized to the community level, and many more people can benefit from community-based tourism if it is replicated and scaled up to other local communities.

CHAPTER VII



ENABLING INNOVATION AS A CROSS-CUTTING PRIORITY FOR SUSTAINABLE DEVELOPMENT





OVERVIEW OF CURRENT CHALLENGES AND MEASURES TAKEN

Integrated approaches are needed for achieving sustainable development. They must recognize the indivisibility of the SDGs and the interconnectedness of economic growth, environmental sustainability and social development for all. This will need new ways of developing and delivering goods and services, including through technology – from food supply to health care and from water and sanitation to education. It will also require new forms of social practices, partnerships and organizations to promote inclusivity and ensure that no one is left behind. Thus, innovation needs to be at the centre of all efforts to drive the achievement of sustainable development.

The concept of innovation has evolved from one closely linked with science and technological development to more of a systems model that focuses on identifying more effective solutions to development challenges - with an emphasis on people and their governments. In other words, it is not about technological innovation for its own sake. Instead, it is about dynamic experimentation for problem-solving; incremental improvements to existing systems; supporting the redesign of public service delivery; engaging stakeholders of different demographics (e.g. socio-economic, gender, age and sexual orientation) through formal and informal mechanisms; encouraging digitization and data innovation; and using behavioural insights to shape policies, processes and methods for achieving sustainable development. It is also about exploring emerging and alternative sources of financing to deepen and diversify the resources for achieving the SDGs.141

CHALLENGES

Translating this broader understanding of innovation and its importance in achieving the sustainable development agenda into action is hindered by several challenges:

a. Need for more focus on public sector innovation

The dominant narrative about innovation continues to be one of supporting economic growth and job creation, and that innovation-led growth is a key driver of social progress and welfare.142 The ASEAN Declaration on Innovation uses innovation within the framework of science and technology, and the promotion of inclusive economic growth.¹⁴³ However, despite rapid economic growth, inequality and poverty - both relative and multidimensional has also grown. To address issues such as inequality, unequal access to services (including digital access) and marginalization, governments must play a stronger role to reach those left behind and protect the rights of all. And for governments to do so, innovation is required in the public sector to meet the challenges of the 21st century. Achieving the SDGs requires a paradigm shift in how services are provided – including reshaping systems, procedures and methods of public administration. It also requires both embracing technology and fostering conditions for people to participate and collectively address development challenges. Innovation in the public sector has the potential to trigger a bigger process of transformation and produce positive benefits for citizens through better services and improved service delivery.144 Public sector innovation can set the framework for pro-poor, inclusive innovation. Social innovation can assist ASEAN countries to deliver better services. Cities and local governments often act as innovation catalysts - reshaping systems, facilitating strong collaboration between institutions and stakeholders, and co-creating new services. With a clear innovation strategy,

¹⁴¹ UNDP (n.d.). Innovation. Available at http://www.undp.org/content/undp/en/home/development-impact/innovation.html

¹⁴² UNCTAD (2017). New Innovation Approaches to Support the Implementation of the Sustainable Development Goals, p. 2. Available at http://unctad.org/en/PublicationsLibrary/dtlstict2017d4_en.pdf

¹⁴³ ASEAN (2017). ASEAN Declaration on Innovation. Available at https://asean.org/asean-declaration-on-innovation/

¹⁴⁴ UNDESA (2014). Good Practices and Innovations in Public Governance. Available at http://workspace.unpan.org/sites/Internet/Documents/ UNPAN93578.pdf

cities can foster innovation for sustainable development – for example new health services – and support innovation in sustainable development, including the specific targets related to innovation across the SDGs.

b. Innovation capabilities and ecosystem

Promoting and sustaining innovation requires an investment in a wide range of skills, not only in technology but also in design, engineering, management and more. It also needs a high-quality networked infrastructure that can support the entire process – from an idea to a product to scaling up successful products. At present, much of the innovation infrastructure and ecosystem is driven by the private sector. For instance, enormous investments have been made into establishing tech start-up hubs in South and South-East Asian countries, where tech startups received nearly US\$8 billion of venture funding in 2017, more than three times of that in 2016.¹⁴⁵

In the public sector, motivated and skilled public officials are required to lead the innovation process, and act as a bridge between government machinery and public expectations. Enabling learning and networking within the public sector can assist public officials to not only support policy innovations (in shaping functions and services, and addressing service delivery challenges) but also to reach out and coordinate with other institutions to adapt new technologies and develop more efficient ways and methods to deliver public services. For example, Singapore, among other countries in ASEAN, has focused on integrating the use of new technologies in the public sector and has established specific departments and agencies to support the process.

Public sector capabilities are also critical for supporting social innovation in collaborative engagement with stakeholders to innovate for meeting social needs and promoting well-being. The public sector can work with the private sector to drive innovation to develop products and services for poor and marginalized sections of the population, who have traditionally been excluded from the benefits of innovation. At the local and municipal levels (spaces where SDG localization and implementation should happen), institutions and public officials need to have both the mandate and the capabilities to engage with a wide range of stakeholders operating at the local level. Focusing on collaborative spaces and social innovation can help local governments to develop ways and means to tackle governance challenges such as institutional silos and limited resources, and find new approaches to service delivery.

c. Digital divide

As discussed in Chapter I, one of the biggest hurdles in sustaining an inclusive innovation ecosystem is the widening digital divide.

Furthermore, as cities evolve to become "smart cities", where connectivity and access to technology will determine access to services, the digital divide needs to be addressed. Governments and other stakeholders, both at the national and local level, need to develop innovative and coherent programmes (including skills programmes) that assure digital connectivity and participation in digital economy. Short of developing such programmes, large segments of the population will continue to be left behind, and "the digital divide becomes a digital chasm". 146 In other words, people with better access will be able to continually take advantage of the changing technology, and those that don't have access will continue to be at a disadvantage. Digital inequality will amplify existing social and economic inequality. Therefore, there is an urgent need for policymakers and industry to prioritize and develop measures to address any widening inequality (see also Box 12 on the impact of the Fourth Industrial Revolution).

¹⁴⁵ GSM Association (2018). The Mobile Economy Asia-Pacific 2018. Available at https://www.gsmaintelligence.com/research/?file=28401018963d766ca37d014fa9cbffb1&download

Huawei Global Connectivity Index (2017). Harnessing the Power of Connectivity – Mapping your transformation into a digital economy with GCI 2017. Available at https://www.huawei.com/minisite/gci/assets/files/gci_2017_whitepaper_en.pdf?v=20180716



THE FOURTH INDUSTRIAL REVOLUTION AND OPPORTUNITIES FOR LEVERAGING 4IR FOR THE SDGs

In a report commissioned by UNDP, the Economist Intelligence Unit describes the "Fourth Industrial Revolution" (4IR) of today as fusing physical, digital and biological spheres through robotics, the Internet of Things (IoT), Artificial Intelligence (AI), additive (3D) printing and robotic software automation. To date, the literature on automation and AI focuses mostly on its potential impact on employment, but there are broader worries such as the prospect of "premature de-industrialization" in developing economies, the loss of a successful economic growth model (in the form of labour-intensive, export-focused manufacturing), and even the abuse of new powerful technologies like AI by nefarious actors, whether it be through spying and surveillance, or the use of algorithm-driven social media platforms to spread misinformation and foment tension.

Al and automation have significant implications for the public sector, from reducing government bureaucracy to optimizing service design. But there are also risks, including the embedding of racial, ethnic and gender biases in algorithmbased public service decisions such as those of policing and justice. Al and machine learning can "bake in" prevalent biases from the past into the future, for example image databases or algorithms that associate women with domestic chores and men with sports. The attainment of SDG 5 – gender equality and the empowerment of all women and girls - will be undermined if Al tools are developed without oversight of such flaws. A second Al risk in the public services domain relates to privacy protection. The rise of facial recognition and Al-embedded street cameras, and the use of predictive analytics and big data in monitoring health, could breach privacy and lead to, for instance, unfair insurance policy practices or biased surveillance.

The 4IR presents both challenges and opportunities for achieving the SDGs. For reasons mentioned above, 4IR can negatively impact the achievement of the SDGs. At the same time, it also presents opportunities to transform the economy and reshape public services for achieving them. Governments, in collaboration with other actors, need to take policy measures and divert investments to make use of some of the early opportunities.

With the growth of the digital economy, countries have an opportunity to establish and regulate digital platforms - businesses based on enabling value-creating interactions between external producers and consumers. Digital platforms leverage "demand economies" of scale through which every participant joining the network whether drivers and passengers in ride-hailing, or sellers and buyers in e-commerce – makes the platform more valuable for all participants and the data that platforms acquire through that activity is in turn commercially valuable. A sound data regulation policy, along with policies to promote innovation should underpin the transformation to digital economy. Specifically, countries in ASEAN need to enact privacy legislation and consumer protection regulations in the e-commerce domain. In addition, education reforms need to be undertaken to provide the requisite skills for people to participate in the changing economy. This should be coupled with investment in lifelong education and entrepreneurship programmes that allow adults to reskill in cases of redundancy.

Box 12

THE 4IR ... [CONTINUED]

The opportunities provided by 4IR can help improve the overall efficiency of the public sector and can assist in developing data-driven public services to provide targeted services. For instance, in case of the health care sector, machine learning can improve monitoring, and be used to identify emerging risks and health patterns which can inform public health policies and programmes. The benefits of AI and machine learning can also be applied to other sectors – such as the energy sector and transportation – to improve overall efficiency.

More importantly, stronger social protection is required to address the disruption caused by 4IR, and build societal resilience. The function of social protection should be to provide every citizen with a basic, dignified standard of living regardless of employment disability disadvantage. status, or Deteriorating mental and physical health, and inadequate financial means to access information about new work opportunities, retrain or migrate to new job opportunities, can lock individuals into permanent poverty. Well-designed and sustainable safety nets can thus ensure a smoother transition, and an elastic, responsive labour market that adapts to change.

Governments, private sector and other stakeholders need to focus on strengthening unemployment benefits, including the possibility of introducing universal basic income. In addition, continuing to strengthen mechanisms for cash transfer and implementing employment guarantee schemes could limit some of the negative impact of 4IR.

Source: The Economist Intelligence Unit 2018. Automating Asia: Technological change and the Sustainable Development Goals. The Economist Intelligence Unit, London. Commissioned by UNDP.

MEASURES TAKEN BY ASEAN COUNTRIES TO PROMOTE INNOVATION

As mentioned above, the main driver of innovation is the use of science and technology to create new products and services that can bolster economic growth and job creation. The ASEAN Declaration on Innovation sets the regional policy framework for promoting innovation. It emphasizes the importance of policies and strategies to promote innovation, foster entrepreneurship, and encourage stronger links among government, academia, industry and society for greater impact from the use of science and technology. The Declaration also reiterates the importance of innovation for achieving the SDGs, and calls for further use of science, technology and innovation to address global challenges and societal concerns such as food security, health, energy, water, transport, environment and disaster-related problems.147

ASEAN countries have focused on supporting innovation as part of the changing nature of the economy, as well as public sector innovation, specifically around smart cities. These include:

Ecosystem for innovation

Countries in the region have made significant investments to nurture the ecosystem for innovation, including establish tech hubs - i.e. spaces designed to foster and support tech start-ups and other innovation centres. Singapore has become a global tech hub and has as part of its policy framework, a clear digital strategy to spur innovation. Indonesia has established over 50 tech hubs - half of which are in Jakarta. A strong commitment by the government (including through specific programmes such as "1000 Startup Digital"), banks, corporations and mobile operators to develop appropriate infrastructure is one of the main reasons for the tech-startup ecosystem and this has attracted a number of international accelerators to set up programmes in Indonesia.148 Malaysia's MaGIC, global innovation and creativity centre, is another government-driven innovation centre to provide space and assistance to the tech-startup community.

¹⁴⁷ ASEAN (2017). ASEAN Declaration on Innovation 2017. Available at http://asean.org/asean-declaration-on-innovation/

¹⁴⁸ GSM Association (2018). The Mobile Economy Asia-Pacific 2018.



Figure 32. Active tech hubs in South-East Asia



Source: GSM Association (2018), 'The Mobile Economy of Asia-Pacific'.

The designations employed and the presentation of material on this map do not imply the expression of any opinion whatsoever on the part of the Secretariat of the United Nations or UNDP concerning the legal status of any country, territory, city or area or its authorities, or concerning the delimitation of its frontiers or boundaries.

Similarly, the Philippines, Thailand and Viet Nam have also taken steps to promote tech-based start-ups.

While the focus of the start-up ecosystem may be on technological innovation, many of the solutions developed are also applicable to the public sector and can be solutions for sustainable development challenges. National and local governments have also applied the start-up approach to the public sector to support innovation, including establishing spaces supported by local and national governments focused on generating innovations for citizen engagement and service delivery.149 For example, the Philippines Social Innovation in Health Hub is based in the University of the Philippines Manila and collaborates with the Department of Health, the Philippine Council for Health Research and Development under the Department of Science and Technology, and other key health and innovation organizations to transform the health care system through social innovation. It champions social innovation in health with a range of stakeholders through research, capacity-building and influence.¹⁵⁰

UNDP is supporting Makassar City to establish a public innovation lab for service delivery. China is another good example of a country setting a national but locally led agenda for public sector innovation, as well as tech innovation ecosystems (see Box 14 on the Hydrogen Bus).

Smart cities

Closely linked to tech innovation is the emergence of smart cities. "Smart" does not simply mean the use of ICT tools to improve overall efficiency and develop and deliver new services. It is about reinventing cities from the bottom-up¹⁵¹ by improving the overall quality of life in cities and responding to needs on the ground – whether combating and mitigating effects of climate change and disaster risks, reducing traffic congestion, improving air quality or ensuring greater transparency and accountability of the municipal administration towards its constituents. In other words, smart cities are people-centred. The potential impact of adopting smarter solutions is presented in the figure below. This has direct implications on

¹⁴⁹ UNCTAD (2017). New Innovation Approaches to Support the Implementation of the Sustainable Development Goals, p. 22.

¹⁵⁰ Social Innovation in Health Initiative. "Philippines Social Innovation in Health Hub". Available at https://socialinnovationinhealth.org/philippines/

¹⁵¹ Townsend, A.M. (2013). Smart Cities: Big data, civic hackers, and the quest for a new utopia. W.W. Norton & Company NY, London.

Figure 33. Smart cities in Southeast Asia can deliver real quality-of-life improvements

260k-270k Kilotons of GHG emissions avoided

Equal to the total emissions produced by Laos

4,900—5,000 Unnatural deaths averted annually

Equivalent to 50% of Malaysia's yearly total

8M-12M Disability-adjusted life years (DALs) reduced

More than the total DALYs for all of South Korea

12M-1.5M New jobs created

Equivalent to 20–30% of the workforce in Jakarta, Bangkok, Manila

\$9B—16B Saving on the cost of living

Equivalent to 2–4x Brunei's total household expenditure

6M-8M Person-years saved in commuting time

2x more than Singapore's workforce spends commuting

Source: McKinsey Global Institute analysis.

the achievement of at least 70 percent of the SDG targets.¹⁵²

Cities across ASEAN – from major cities such as Bangkok, Jakarta and Manila to secondary cities such as Bandung, Danang, Makassar and Phuket – have embraced smart initiatives and continue to devote resources to become smarter cities. In Malaysia, the Federal Department of Town and County Planning – PLANMalaysia – is leading the efforts on an agenda for smart cities. The Integrated Land Use Planning Information System (i-plan) is one of the smart initiatives developed by PLANMalaysia and it provides geospatial reference information related to land use planning, which makes it easier for local governments and federal departments to collaborate and make decisions around land use. It is also an easy monitoring and tracking tool for local actors.

Singapore is ahead of the rest of the ASEAN countries and is the only country in the world to become a people-centric "Smart Nation" (see Box 13 on the Case of Singapore as a Smart Nation). Singapore has leveraged its experience and has established the ASEAN Smart Cities Network (ASCN). ASCN, established in 2018, is a collaborative platform where cities can work towards the common goal of smart and sustainable urban development. The platform aims to facilitate cooperation on smart city development; catalyse bankable projects with the private sector; and secure funding and support from ASEAN's external partners. Twenty-six cities have signed up to be pilot cities of ASCN. The network has the potential to set standards, introduce regional smart initiatives, and share best practices.

¹⁵² McKinsey Global Institute (2018). Smart Cities in Southeast Asia. Produced for World Cities Summit 2018 in collaboration with The Centre For Liveable Cities, Singapore. Discussion Paper July 2018. Available at https://www.mckinsey.com/~/media/mckinsey/industries/capital%20 projects%20and%20infrastructure/our%20insights/smart%20cities%20in%20southeast%20asia/mgi-smart-cities-in-southeast-asia.ashx



RECOMMENDATIONS

Develop measures to address the digital divide – including programmes to develop the skills of the population to participate in the digital transformation of the economy and the public sector.

- Prioritize and support public sector innovation (including at the local level) through a "whole of government" approach to improve efficiency and collaboration between different institutions and agencies for more people-centric services and technologies.
- Support the digital readiness of public institutions to deliver digital services.
- Strengthen and support local governments' ability to engage with a wide range of stakeholders and establish collaborative spaces and partnerships to address local challenges and needs.
- Leverage the current enthusiasm for smart cities to support a clear policy framework and infrastructure to make smart cities more peoplecentric and promote basic rights of all.

CASE STUDIES

The case studies in this section illustrate how social innovation approaches can help to recognize and articulate needs and develop and deliver new services to meet these needs. The case study presents the whole journey of developing one new service in Makassar City – from consultations and design to incubation, prototyping and scaling up – and highlights some of the challenges along the journey.

Box 13

A SMART NATION: THE CASE OF SINGAPORE

"Ultimately, citizens, not technology, are at the heart of every 'smart city'".

Singapore started 36 years ago with a clear vision to solve complex challenges through technology and innovation. First, it invested in the massive National Computerization Plan from 1981 to 1985. It has achieved convergence and connectivity since 2000, and Singapore became the world's first "Smart Nation" in 2014. Singapore defines a smart nation as one that a) anticipates the needs of people, b) delivers services more efficiently through technology, and c) empower citizens to solve problems.

The smart nation initiative calls for a wholeof-nation approach. It requires government agencies to collaborate and remove silos, as well as for people, within and outside the government, to pool together their diverse knowledge, viewpoints and ideas to find potential solutions. Prior to the Smart Nation Initiative, various channels and agencies tended to operate in silos, where systems of information, activity and governance are isolated from each other. This posed a challenge for the delivery of public services. By harnessing data, Singapore can now identify problem areas and formulate solutions to work around them. For example, using sensors on bus fleets, 12 million records of public transport were captured, and data analytics were performed to decongest the streets of Singapore. Identifying where more buses are needed has reduced congestion by around 90 percent and commuters' wait times on popular routes by 3 to 5 minutes.

Box 1

A SMART NATION ... [CONTINUED]



Further, the government has created nextgeneration platforms such as a nationwide sensor network (Smart Nation Platform) that will enable the public sector to pull together data from multiple sensors and help agencies in the efficient running of the country, including maintenance, urban planning and incident response. The government has also built a new developer portal to make open data much simpler for all agencies. This helps agencies publish real-time streams of data to app builders, enabling the co-creation of solutions with citizens and businesses. Digital technology is also utilized to empower citizens in sharing governance responsibility. An example is the OneService app, which is a convenient way for members of the public to give their feedback on municipal issues, without having to find out which agency is responsible for the issue. The city is also experimenting with crowdsourcing models such as the myResponder app that enables qualified private volunteers to assist people suffering from cardiac arrest near their location.

The government strives to facilitate innovations by the public and private sectors. It puts in place appropriate policies and legislation to nurture a culture of experimentation and encourage innovation and the eventual adoption of new ideas. At the heart of Singapore's entrepreneurship action is the Launchpad, a dedicated zone for start-ups, where they can build a proof of concept and then scale it up quickly, leveraging government support and a ready network of accelerators, incubators and venture capitalists in the ecosystem. In addition to offering test beds for knowledge sharing, business collaboration and deal-making, the government has shared some 9,000 government data sets for the world's tech community to use to explore and test new ideas.

With a rapidly ageing population, Singapore recognizes that the ageing population will be supported by a smaller working-age population and can impact citizens' ability to use resources such as energy, food and water sustainably, and will add pressure on current health care systems. Singapore is developing specific programmes to train and engage the older population, as well as develop more targeted initiatives such as a telehealth rehabilitation system where data is transmitted wirelessly through sensors to enable preventative and out-of-hospital care.

Source: ADB and Smart Nation Singapore, "Smart Cities: A case study of Singapore", Knowledge Series on ICT for Development; Issue 1.



CASE STUDY 8

SOCIAL INNOVATION TO DEVELOP NEW TRANSPORTATION SERVICES IN MAKASSAR CITY, INDONESIA

THE PROBLEM

Makassar City is the provincial capital of South Sulawesi, Indonesia. This port city is the centre of official, commercial and social activities. According to the 2010 census, the city has about 1.3 million people and the greater metropolitan region, which includes 17 surrounding districts, has 2.4 million inhabitants. Makassar is also considered as the hub of Eastern Indonesia and attracts visitors from the region. The capacity of the city streets exceeds that of the current traffic, and the situation is expected to worsen in the near future. At present, there are about 500,000 vehicles, and 2 million motorcycles on the city streets.

The city's public transportation system consists of Bus Rapid Transport (BRT) or Busway (about 7,600 vehicles), privately owned modified minivans, which are called "pete-pete" (4,111 vehicles) and tricycles (becak).¹⁵³ The BRT is managed by the provincial government, while the city administration has the mandate to regulate pete-pete and becak.

The city's Transportation Master Plan prioritizes the development of an integrated transportation system to ease congestion and improve public transportation – including the introduction of smart pete-pete, a modified and upgraded version of the pete-pete with both sitting and standing capacity, free wifi and other features, and implementation of multi-use ticket schemes like "one day-one ticket".

- Social innovation approaches allow for collaborative codesign of services. it can promote local ownership of solutions and increase commitment to find solutions for implementation challenges.
- local spaces for stakeholders to engage in the iterative process of developing a minimum viable product is vital.
- Management arrangements and financial sustainability issues should be considered from the onset and solutions should be developed at every stage of the innovation journey.

Several challenges persist in developing a peoplecentric public transport system. These include a lack of relevant and recent data on mobility patterns and user needs, 154 the unreliability of different modes of public transport, a lack of information on service providers' challenges, a mismatch between demand and supply of transportation, and a lack of coordination between provincial and city administration to improve routes (specifically the BRT). In 2016, the city administration at the time wanted to introduce smart pete-pete as a means to improve public transportation system in the city and also comply with the Presidential Order Numbers 61 and 71 of 2011 on reducing greenhouse gas emissions. However, implementation issues persisted. The city is still seeking easily implementable solutions to make public transportation services smarter and people-centric.

¹⁵³ Makassar City (2014). City Report: Makassar City Transportation Agencies, Eight Regional EST Forum in Asia: Next Generation Solutions for Clean Air and Sustainable Transport – Towards a Livable City in Asia. 19–21 November, 2014, Colombo, Sri Lanka. Draft. Available at http://www.uncrd.or.jp/content/documents/20388EST-City-Report_Indonesia-Makassar.pdf

¹⁵⁴ The last survey to determine the number of pete-pete required for providing adequate services was conducted in 2007: Department of Transportation (DISHUB), interviews.

MAKASSAR CITY AND INNOVATION

Makassar City brands itself as the "Sombere [kind hearted] and Smart City". ¹⁵⁵ It has adopted several innovative solutions to improve public services in the city. It has taken steps to collect and use real-time data to improve decision-making processes and day-to-day administration. It has introduced smart cards in schools to track students' activities and progress, and a waste-to-energy initiative. The city's "operation room" allows for tracking of different services such as garbage trucks and ambulances. However, the tracking of services is still in the prototype phase and the city will have to invest financial and human resources and improve municipal governance systems to scale up and redefine public service provision.

Based on the city's ongoing efforts to transform public services, the Mayor's office and the city transport department (DISHUB) wanted to find innovative solutions for its public transportation issues. The city sought UNDP's assistance to resolve the issue of the pete-pete mini-vans and make the public transportation system more user-friendly.

UNDP with support from its Bangkok Regional Office supported collaboration between all relevant stakeholders to develop and implement a solution using social innovation approaches. The figure below shows the different phases of the approach, along with the timeline for each phase. The rest of the case study highlights the whole process – from initial consultation to scaling-up of the solution.

Research and problem identification

As a first step, UNDP, in collaboration with UN Pulse Lab Jakarta (PLJ), the Department of Transport (DISHUB) and other partners, conducted a mobility pattern study to gain insights into user's experiences and corroborate findings from other research studies on the transport sector in Makassar. The study provided insights into people's attitudes and preferences, and some governance challenges affecting the provision of efficient transport services. These include the high cost of public transport compared to private ownership of transport, the lack of reliability of the public transport system leading to a reliance on private transportation (including by students), and unequal geographic distribution of services, that some areas are better served than others.

Ideation

Based on the insights from the study, UNDP, PLJ, DISHUB and the local partner BaKTI organized a three-day multi-stakeholder design and ideation workshop to bring together all relevant stakeholders to develop solutions for some of the problems identified through the mobility study. The three-day workshop brought together over 40 participants from the city's Department of Transport (DISHUB), the Provincial Transport Authority, the pete-pete owners' association (Organda), transport sector experts, students, teachers, disability association representatives, urban planners, the local design community and others. Six solutions were developed during the design workshop which were then combined into three solutions:

Figure 34. Social Innovation approach and timeline





- **a. Pasikola:** "re-purposing" pete-pete to provide reliable school transport services
- **b. Bajikia:** improving feeder routes to existing bus routes
- **c. eNassami:** apps and offline information system on bus schedules

The ideas developed through the multi-stakeholder design workshop did not solve all the issues related to making public transportation system more user-friendly, but provided some solutions for easing traffic congestion and providing reliable school transportation services.

Incubation

This is a critical phase, as it determines whether an idea can be developed into a minimum viable product or service. A six-week incubation process (Jan–Feb 2017) helped the participants to further refine their ideas, explore the feasibility of the ideas with different stakeholders, and develop business plans to make prototypes of the ideas and pilot-test them. Participants decided that it would be more useful to merge the different ideas into one and develop one integrated solution.

"Pasikola" was the new integrated solution. The service derives its name from the local Makassarese language and is a portmanteau of words - petepete for schools. Pasikola aims to provide reliable school bus service for elementary and junior high school students. Pete-pete will be repurposed and refurbished to make them more child-friendly. Each new vehicle can transport 10 to 12 students and includes several new features (see box). During the incubation phase, a detailed business model was developed for prototyping and testing the service. The business plan included suggestions for management arrangements, and financial sustainability - including a fee for service. In addition, it also included the user interface design for the app, and a description of the backend system and tracking data availability.

PASIKOLA FEATURES

- SFully functional and safe vehicles, evaluated and approved by DISHUB
- Modified doors to include steps to make it easier for younger students to enter and exit the vehicle
- Redesigned seats
- Child-safe windows
- Water dispensers for students to stay hydrated during commuting
- Audio entertainment systems with contents that students help curate and contribute
- USB corner power hubs (for charging phones)
- Trained and certified drivers
- Code of conduct for bus drivers
- An app to notify parents about pick-up and drop off, and route tracking
- In-app calling to facilitate communication between parents and drivers
- In-app games on road etiquette

In this phase, DISHUB and Organda (the association of pete-pete owners and drivers) were fully engaged and provided valuable information related to the city's transportation system's gaps and costs. Their contribution helped to shape the business plan.

Prototyping and piloting

This phase involved both developing the prototype and rolling out the service, and identifying and resolving all aspects of providing a service – the overall business model, application development, refurbishing vehicles, client interface, management arrangement, standard operating procedures and code of conduct for drivers.

Figure 35. Achievements of Pasikola



This phase includes several subphases and was implemented by the local NGO BaKTI, with financial assistance from UNDP Bangkok Regional Office. First, one vehicle was refurbished, and the base application was developed. With assistance from the Department of Education, one school was identified to pilot test the service. Parents of the students were informed about the piloting of the Pasikola service. Following successful pilot testing, four additional vehicles were added to the fleet and later expanded to 10 vehicles covering seven schools. More details on the achievements from the piloting phase are included in the infographic below.

More importantly, as far as the management arrangement of the service was concerned, the Mayor of Makassar City signed the regulation, following public consultations, to incorporate Pasikola as a service offered by the city through the Dinas Perhubungan (Department of Transport). The new regulation, which comes into force in 2019, allows for the city to allocate a budget for Pasikola. The Pasikola team will continue to function semi-independently

and run the day-to-day operation of the service. The city plans to establish a Badan Layanan Umum Daerah Unit Pelaksana Teknis Dinas (BLUD-UPTD) to run the service as an extended service unit. This will allow the city to retain an overall management and oversight role, but the day-to-day operations of Pasikola will be run independently. The Pasikola office will be soon established within the premises of DISHUB.

Scaling up

The steps to scale-up the service and make it financially sustainable started in earnest from May 2018. In this phase, the fee structure and payment mechanism was tested and expanded. The positive feedback from the clients (the parents) and requests for increasing the service has attracted the attention of private sector companies. Discussions are currently underway to identify the exact areas of support from the private sector. This could include in-kind support such as fuel subsidies or covering service fees for students from disadvantaged families. Private sector



support will also be valuable to improve the overall business model of the service and increase the capacity of the core team to manage the expanded services. Given that Makassar City has over 100,000 students and limited reliable transportation services, there is scope for Pasikola to expand and absorb all 4,400 pete-petes that are currently operating in this city. This could bring down traffic congestion considerably in the city during peak hours.

The development and implementation of the Pasikola service also contributed to other positive results. It raised interest in social innovation approaches among other departments in the city. UNDP organized workshops on design thinking for 18 of the city departments. The city is currently planning to establish an innovation lab to facilitate the collaborative co-design of solutions to some of city's most intractable challenges. There is also interest from other cities in Indonesia to replicate Pasikola and address traffic congestion issues. Cities - especially medium and small cities - are willing to use social innovation approaches to develop implementable solutions in their cities. Pasikola also contributes to the achievement of SDGs, especially SDG 4 on quality education, and SDG 11 on sustainable cities and communities.

LESSONS LEARNT

Pasikola addresses several issues: a) meeting an unmet need – in this case, reliable school transportation, b) reducing traffic congestion, c) saving time for caregivers (up to two hours per day), and d) providing an alternative livelihood for pete-pete drivers. Pasikola's journey from an idea to a scalable service also offers several lessons for supporting successful social innovation initiatives. These are:

The importance of involving officials from key institutions

This social innovation initiative offered one of the rare opportunities for city officials to think about solutions rather than focus only on problems. This created a strong sense of ownership among officials and sustained their involvement in the whole journey – from the research phase onwards. DISHUB officials contributed to the development of the service in every phase, and have presented the service in several forums in Indonesia.

• The importance of a local lead organization to facilitate the innovation process

One of the key factors for success is the support provided by the local NGO, BaKTI. BaKTI is a recognized organization with a long history of facilitating knowledge exchange and supporting local solutions. BaKTI contacts and its resources proved valuable for leading Pasikola from an idea to a full-fledged service. BaKTI reached out to schools and parents to encourage them to participate in testing Pasikola. It facilitated discussions between all concerned departments and organizations (including Organda) to iron out issues during the piloting phase.

• Establishing the core team

The core team was critical for running the day-to-day operations of the services. People with the requisite skills were hired to complement and support the team that developed the idea for Pasikola to roll out the service, and fill gaps following attrition. The drivers were also seen as part of the core team and were involved in all discussions related to financial sustainability

 Clarifying the management arrangements and financial sustainability issues

The management arrangement and financial sustainability were two issues that were prioritized starting from the incubation phase. This focus helped to advocate for the adoption of a mayor's regulation related to Pasikola during the pilot phase and an agreement to establish Pasikola as an extended service unit within DISHUB. In addition, the focus on financial sustainability also helped to forge new partnerships to offset some of the costs related to Pasikola.

Box 14

INNOVATION BEHIND THE WHEEL: THE CASE OF HYDROGEN BUSES IN CHINA

With rapid industrialization, urbanization and growth since the 1990s, China is the world's largest producer and consumer of energy and the largest emitter of greenhouse gases. China has pledged to reach its peak emissions around 2030, and has steadily increased its investments in clean energy technologies. China also set a target for non-fossil fuels consumption to account for 15 percent of its primary energy consumption by 2020 and 20 percent by 2030. However, it is anticipated that China's oil consumption will grow, due to demands from the transport sector.

One potential solution to reduce fossil fuel consumption is to develop vehicles that use new energy, New Energy Vehicles (NEV). Hydrogen technology, in both its fuel cell and energy storage and generation capacity suits the need of an NEV. Establishing a hydrogen economy would allow cities to have functioning clean energy transportation. Through a project funded by the Global Environmental Facility, UNDP China started the pilot project in 2003 on fuel cell buses for public transport. UNDP worked in close collaboration with the Ministry of Science and Technology to demonstrate the viability of hydrogen-fueled vehicles. The vehicles were first presented to both a national and global audience at the 2008 Beijing Olympics, and later at the Shanghai World Expo in 2010.

With UNDP's 15 years of unremitting effort and its catalytic role, China has been able to scale up the Fuel Cell Bus Demonstration Project to a Hydrogen Economy Programme with 100 percent government investment. Now hydrogen fuel cell incentive policies and development plans have been in place in 11 provinces and cities. 33 publicly listed companies in the supply chain and over 41 automakers have set up FCV-related assembly lines. Across China, four industrial clusters have been created.

In terms of policy impact, it is worth mentioning that:

- Hydrogen and fuel cell technologies were listed in the Outline of the National Strategy for Innovation-Driven Development launched by the CPC & State Council in 2016 as next-generation energy technologies. The use of hydrogen has been considered as one of the strategic directions of national energy development.
- The National Development and Reform Commission (NDRC) and National Energy Administration (NEA) published China Energy Technology Innovation Action Plan 2016–2030, which includes fuel cell and hydrogen related technologies; and
- Construction of hydrogen refuelling stations across China has been adopted as one of the 83 revisions to the Government Work Report 2019 at the National Peoples' Congress in mid-March 2019.

UNDP's focus was on establishing the full ecosystem for the use of hydrogen technology – from hydrogen production through renewable energy, industry recycling and reusing, developing industry technical standards, and building energy storage and refilling stations. Towards this end, UNDP expanded the fuel cell bus pilots to five other cities, and established refueling stations in Foshan and Beijing, and a hydrogen generation plant in Beijing with electrolysis with power from the state grid while and a hydrogen generation plant in Zhangjiakou of Hebei Province directly powered by the wind.

To ensure the sustainable supply of green-sourced hydrogen supply, UNDP China has also completed a feasibility study on "Bio-Ethanol for Hydrogen and FCV", which shows that hydrogen could be generated from sugar-rich crops, such as sugarcane, sweet sorghum and cassava.



One of the main reasons for the success of these projects was the overall enabling environment to adopt an innovative solution and make use of different opportunities to expand the scope of the solution to create the overall ecosystem required to sustain the solutions. This was made possible because of the plan to scale up from the outset, innovative financing (reaching 100 percent government funding) and identifying non-traditional partners that can support scaling up.

To ensure sustainable supply of green-sourced hydrogen supply, UNDP China has also completed a feasibility study on "Bio-Ethanol for Hydrogen and FCV", which shows that hydrogen could be generated from sugar-rich crops, such as sugarcane, sweet sorghum or cassava.

One of the main reasons for the success of these projects was the overall enabling environment to adopt an innovative solution and making use of different opportunities to expand the scope of the solution to create the overall ecosystem required to sustain the solutions. This was made possible because of the plan to scale up from the outset, innovative financing (reaching 100 percent government funding) and identifying nontraditional partners that can support scaling up.











This publication highlights the importance of localizing SDGs, of the integrated approach required for doing so and for local actors to play a greater role in achieving sustainable development, as envisaged by the 2030 Agenda. Given the indivisibility and interlinked nature of the SDGs, where one goal cannot be achieved in isolation, an integrated approach is essential for developing more holistic programmes that cut across all three pillars of sustainable development (social, economic and environmental).

The integrated approach presented in this publication comprises of four enablers plus another: i) an enabling policy and institutional environment; ii) data ecosystems; iii) stakeholder engagement; iv) financing; and v) a cross-cutting enabler – innovation.

Promoting this integrated approach requires regional, national, local governments and non-state actors to work together, and strengthen the enablers of the integrated approach. Some key recommendations to consider are:

ENABLING POLICY AND INSTITUTIONAL ENVIRONMENT

Creating an enabling environment is complex. It requires supporting governance systems for the SDGs (i.e. national policies and coordination mechanisms). It also involves supporting specific policies and measures to achieve a specific targets. Towards this end, national and local governments, and non-state actors should:

- Raise awareness of the SDGs at all levels of government.
- Adopt laws or legal provisions that will set the overall framework for aligning the SDGs with national and local plans and strategies, and for establishing coordination mechanisms at all levels.
- Address issues affecting government effectiveness in the region to ensure that gaps in developing and implementing policies are addressed, clarify institutional mandates and improve their functional capacities, and improve public sector capacities to implement SDG strategies and plans.
- Strengthen decentralization to ensure a stronger enabling environment for SDG policy making and implementation at the local level.
- Improve public institutions' and local governments' ability to collect, collate, analyse and use data for evidence-based planning.

DATA ECOSYSTEMS

Availability of and accessibility to reliable data that can inform development efforts, as well as utilization of available data by institutions and other actors, is crucial for localizing and achieving the SDGs. To strengthen data ecosystems, national and local governments, and non-state actors should:

- Adopt a multilevel governance approach to improve data ecosystems – to collect high-quality disaggregated data, and analyse and share data among institutions at all levels of government
- Involve other stakeholders (including CSOs and the private sector) to support data innovation (including drawing from local knowledge)
- Develop and provide appropriate capacity development support to key institutions that can use different kinds of data for planning, implementation and monitoring purposes
- Develop the knowledge and skills of relevant personnel to design, deliver and monitor government services and programmes, using gender statistics including sex-disaggregated data
- Invest in establishing data excellence centres to set and monitor the use of standards and provide quality assurance.

STAKEHOLDER ENGAGEMENT

The 2030 Agenda places people at the centre of the agenda, and peace, (inclusive) prosperity, and protection of the planet as essential for people to live a life of dignity. Engaging with and partnerships between a range of actors is stressed as essential in the agenda, as no actor, institution or government can single-handedly promote sustainable development. To facilitate diverse partnerships and stakeholder engagement, all relevant actors should:

- Support the strengthening of enabling environments at the national and regional levels for stronger engagement of civil society organizations
- Support the capacity development of CSOs (including women and youth organizations) to participate in the prioritization and implementation of the SDGs (including through innovative solutions)
- Understand and develop special measures to support women's and girls' engagement in the SDGs
- Support businesses to use an SDG lens to measure their contribution to positive development results
- Create platforms to support stronger engagement between stakeholders at the local level.



FINANCING SDGS

Increasing the volume (including through alternative sources of financing) and impact of finance and strengthening integrated national and local financing frameworks for the SDGs is essential. Towards this end, steps should be taken to:

- Support strategies to improve fiscal systems to ensure that public resources are used to promote efficiency, effectiveness and equity
- Adopt measures or strategies that can enhance cost-effectiveness and efficiency, synergies and/or favour a more equitable distribution of resources (e.g. enterprise challenge funds, national climate funds)
- Focus on mobilizing both internal and external resources for the SDGs (including through impact investments)

INNOVATION, A CROSS-CUTTING ENABLER

Innovation is vital for identifying more effective solutions to development challenges. Innovation is not limited to technological innovation, but instead it is about dynamic experimentation for problem-solving; incremental improvements to existing systems, including public service delivery systems; creating spaces for engagement of a wide range of stakeholders in decision-making and policy processes; and encouraging digitization and data innovation. It is also about exploring emerging and alternative sources of financing to deepen and diversify the resources for achieving the SDGs. To facilitate innovation:

- Develop measures to address the digital divide

 including programmes to develop the skills
 of the population to participate in the digital transformation of the economy and the public sector
- Prioritize and support public sector innovation (including at the local level) through a "whole of government" approach to improve efficiency and collaboration between different institutions and agencies for more people-centric services and technologies
- Support the digital readiness of public institutions to deliver digital services
- Strengthen and support local governments' ability to engage with a wide range of stakeholders and establish collaborative spaces and partnerships to address local challenges and needs
- Leverage the current enthusiasm for smart cities to support a clear policy framework and infrastructure to make smart cities more peoplecentric and promote basic rights of all.





United Nations Development Programme

Bangkok Regional Hub 3rd Floor United Nations Service Building Rajdamnern Nok Avenue, Phranakorn Bangkok 10200 Thailand

For more information: www.asia-pacific.undp.org

Copyright 2019, UNDP.